

2022 Annual Report

Dear Shareholders:





Gene Hall Chief Executive Officer

Craig Safian Chief Financial Officer

Gartner delivered another outstanding financial performance in 2022.

Gartner provides incredible value to our clients. As a result of the value we delivered throughout 2022, we achieved strong performance in revenue, adjusted EBITDA and free cash flow. The growth rates detailed below exclude the impact of foreign exchange, unless otherwise stated.

We generated \$5.5 billion of revenue and \$1.5 billion of adjusted EBITDA¹, representing year-overyear growth of 20% and 19%, respectively. Adjusted EPS was \$11.27 in 2022, representing reported growth of 22%. We generated nearly \$1 billion in free cash flow, and we returned even more than that to shareholders through our ongoing share repurchase program.

"At Gartner, we guide the leaders who shape the world. We do this by delivering actionable, objective insight that drives smarter decisions and stronger performance on an organization's mission-critical priorities."

> ¹ Reconciliations of all non-GAAP financial measures used in this letter to the most directly comparable GAAP measures are available on investor.gartner.com.

Compelling client value proposition is the foundation for our growth.

At Gartner, we guide the leaders who shape the world. We do this by delivering actionable, objective insight that drives smarter decisions and stronger performance on an organization's mission-critical priorities. We are a trusted advisor and an objective resource for more than 15,000 enterprises in approximately 90 countries and territories — across all major functions, in every industry and enterprise size.

Enterprise leaders face enormous pressure to stay ahead and grow profitably amid constant changes. Whether fueling digital transformation, responding to a global health crisis, implementing large-scale regulatory changes or leading through other unique challenges, business executives continue to face significant disruptive changes, increased volatility and heightened uncertainty. Leaders need help navigating these turbulent times ... And they know Gartner is the best source for that help. Our services often make the difference between success and failure for executives and their enterprises. We help clients succeed with their mission-critical priorities whether they're in investment mode or reducing costs.

We continue to deliver products and services globally through three business segments — Research, Conferences and Consulting.

Gartner Research is our largest and most profitable segment. We are uniquely positioned to support enterprise leaders by applying Gartner insight, drawn from our forward-thinking expert analysis, practitioner research on peer best practices and robust data and analytics.

Our research agenda is defined by clients' needs, focusing on the critical issues, opportunities and challenges they face every day. In 2022, we had more than 460,000 direct client interactions and advised more than 15,000 distinct client enterprises worldwide. Our size and scale enable us to apply our vast resources toward broader and deeper research coverage and to deliver insight to our clients based on their most important, mission-critical priorities.

Enterprise leaders access our research content and advisory services through individual subscription contracts over a defined period. We typically have a minimum contract period of 12 months for our research and advisory subscription contracts and, at December 31, 2022, over 70% of our contracts were multiyear agreements.

Gartner Conferences provides enterprise executives and their teams the opportunity to learn, share and network. From our Gartner Symposium/Xpo series, to industry-leading conferences focused on specific business roles and topics, to peer-driven sessions, our offerings enable attendees to experience the best of Gartner insight and guidance. Attendees experience sessions led by Gartner research experts, and the sessions include cutting-edge technology solutions, peer exchange workshops, one-on-one analyst and advisor meetings, consulting diagnostic workshops, keynotes and more. Our conferences also provide attendees with an opportunity to interact with IT and business executives from the world's leading companies.

During 2022, we were successful at returning to in-person conferences for the first time since the pandemic began in March 2020. Gartner successfully held 25 in-person and 16 virtual conferences with more than 60,000 attendees, including eight Symposiums/Xpos.

Gartner Consulting serves senior executives leading technology-driven strategic initiatives as an extension of our IT Research business. Through custom analysis and on-the-ground projects we enable deeper support on our clients' missioncritical priorities. We provide actionable solutions for a range of IT-related priorities, including IT cost optimization, digital transformation and IT sourcing optimization.

Our market opportunity is vast across all sectors, sizes and geographies, and we're delivering more value than ever.

Gartner is a growth company powered by our people.

Our people are our most important resource, enabling our long track record of global growth. We attract and hire a diverse array of highly talented individuals. We support these individuals throughout their Gartner career with learning and development opportunities, wellness support, meaningful benefits and outstanding rewards for strong performances. At December 31, 2022, we had more than 19,500 associates globally.

Over the past few years, our hiring has been carefully calibrated to demand, and we are well positioned from a talent perspective heading into 2023. Our ongoing investments in our teams will drive long-term, sustained double-digit growth.

We continually renew our commitment to our people by seeking to optimize our recruitment and professional development processes, create networking and educational opportunities, celebrate heritage and history, celebrate community service and create safe spaces for all employees. Our human capital management strategies are developed by executive management and overseen by the Compensation Committee of our Board of Directors.

Our results were strong across the business in 2022.

Our Research segment ended 2022 with revenue of \$4.6 billion, an increase of 16% year over year. At the end of the year, contract value was \$4.7 billion, an increase of 12% year over year. Global Technology Sales (GTS) serves leaders and their teams within IT and represents almost 80% of our total contract value. GTS contract value at year end was \$3.6 billion, an increase of 10% versus the prior year.

Global Business Sales (GBS) supports all the enterprise functions beyond IT. This includes HR, Supply Chain, Marketing, Finance, Legal, Sales and more. GBS represents more than 20% of our total contract value. GBS contract value increased a strong 19% year over year to end 2022 at \$1.0 billion.

Gartner Conferences provides great value to our clients. In 2022, Conferences revenue was \$389 million, an increase of 90% for the full year as we were able to begin our return to in-person conferences.

Consulting revenue was \$482 million, an increase of 22% for the full year with strong performances across the business in 2022.

Looking ahead we are well positioned for long-term, sustained double-digit growth, and we will continue to focus on strong execution.

In 2022, Gartner drove outstanding results in terms of revenue, profits and free cash flow. Contract value growth accelerated, giving us great momentum across our business. We've increased hiring to drive future growth. And we continue to put our capital to work on behalf of our shareholders, repurchasing almost \$2.7 billion worth of our stock over the past two years. We will continue to deliver unparalleled value to our clients, staying focused on strong, operational execution and continuous improvement and innovation so that we get better, faster and stronger every year.

Looking out over the medium term, our outstanding financial model and expectations are unchanged. We expect to deliver Research contract value growth of 12% to 16% and double-digit revenue growth. With gross margin expansion, sales cost growing in line with CV growth over time and G&A leverage, we can modestly expand margins from 2023. With our modest capital expenditure needs and the benefit of clients paying us upfront for our services, we plan to grow free cash flow at least as fast as adjusted EBITDA. Finally, we'll continue to deploy our capital on share repurchases, which will lower the share count over time, and on strategic value-enhancing tuck-in M&A.

On behalf of everyone at Gartner, we thank you for your support.

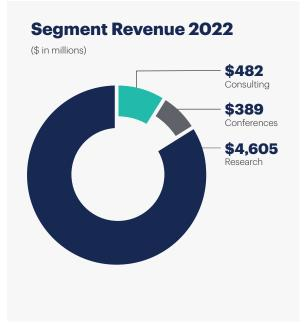
Done Hall

Gene Hall Chief Executive Officer

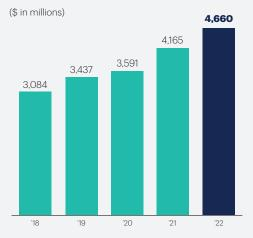
(i W/n

Craig Safian Chief Financial Officer

The Numbers: Highlights



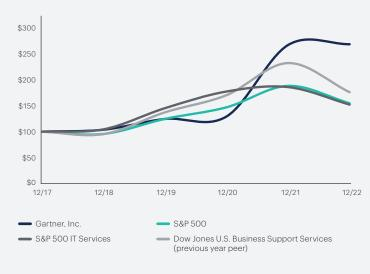
Contract Value¹



¹ All contract values have been calculated using 2022 foreign currency rates.

Comparison of Five-Year Cumulative Total Return*

Among Gartner, Inc., the S&P 500 Index, the S&P 500 IT Services Index and the Dow Jones U.S. Business Support Services Index



The graph compares Gartner, Inc.'s cumulative five-year total shareholder return on common stock with the cumulative total returns of the S&P 500 Index, the S&P 500 IT Services Index (our current peer group) and the Dow Jones U.S. Business Support Services Index (our previous peer group). The graph tracks the performance of a \$100 investment in our common stock and in each index (with the reinvestment of all dividends) from 12/31/2017 to 12/31/2022.

We updated our peer group from the Dow Jones U.S. Business Support Services Index to the S&P 500 IT Services Index because the S&P 500 IT Services Index better aligns with our peer companies.

*\$100 invested on 12/31/17 in stock or index, including reinvestment of dividends. Fiscal year ending December 31.

Copyright© 2023 Standard & Poor's, a division of S&P Global. All rights reserved.

 $\label{eq:copyright} \begin{array}{l} \texttt{Copyright} \textcircled{Copyright} \hline{Copyright} \hline \hline{Copyright} \hline \hline{Copyright} \hline \hline{Copyright} \hline \hline{Copyright} \hline \hline Copyright \hline{Copyright} \hline \hline Copyright \hline Copyright \hline \hline Cop$

The stock price performance included in this graph is not necessarily indicative of future stock price performance.

(in thousands, except income per share, employees and research client enterprises)

Year ended December 31,

| | 2022 | 2021 | 2020 | 2019 | 2018 |
|---|-----------------|-----------------|-----------------|-----------------|-----------------|
| Statement of Operations Data | | | | | |
| Total revenues | \$ 5,475,846 | \$ 4,733,962 | \$ 4,099,403 | \$ 4,245,321 | \$ 3,975,454 |
| Net income | 807,799 | 793,560 | 266,745 | 233,290 | 122,456 |
| Diluted income per common share | \$ 9.96 | \$ 9.21 | \$ 2.96 | \$ 2.56 | \$ 1.33 |
| Weighted average shares outstanding (diluted) | 81,067 | 86,177 | 90,017 | 90,971 | 92,122 |
| Common shares outstanding at year-end | 79,174 | 82,397 | 88,842 | 89,158 | 89,702 |
| Cash Flow Data | | | | | |
| Operating cash flow | \$ 1,101,422 | \$ 1,312,470 | \$ 903,278 | \$ 565,436 | \$ 471,158 |

As of December 31,

| | 2022 | 2021 | 2020 | 2019 ¹ | 2018 |
|----------------------------------|---------------|---------------|-----------------|-------------------|---------------|
| Balance Sheet Data | | | | | |
| Cash and cash equivalents | \$ 697,999 | \$ 756,493 | \$ 712,583 | \$ 280,836 | \$ 156,368 |
| Current assets | 2,786,107 | 2,620,080 | 2,323,058 | 2,018,741 | 1,811,739 |
| Total assets | 7,299,736 | 7,416,324 | 7,315,967 | 7,151,294 | 6,201,474 |
| Current liabilities | 3,597,600 | 3,378,780 | 2,947,494 | 2,856,534 | 2,620,935 |
| Total debt principal outstanding | 2,487,200 | 2,493,131 | 2,006,046 | 2,207,514 | 2,312,092 |
| Total liabilities | 7,071,938 | 7,045,266 | 6,225,539 | 6,212,701 | 5,350,717 |
| Stockholders' equity | \$ 227,798 | \$ 371,058 | \$ 1,090,428 | \$ 938,593 | \$ 850,757 |

Statistical data

| Total contract value ² | \$ 4,660,000 \$ | 4,165,000 \$ | 3,591,000 | \$ 3,437,000 | \$ 3,084,000 |
|-----------------------------------|------------------------|--------------|-----------|--------------|--------------|
| Research client enterprises | 15,700 | 15,900 | 14,800 | 15,400 | 15,600 |
| Consulting backlog ^{2.3} | \$ 139,700 \$ | 113,000 \$ | 100,100 | \$ 115,700 | \$ 108,800 |
| Employees | 19,505 | 16,632 | 15,611 | 16,724 | 15,173 |

¹Gartner adopted a new lease accounting standard in 2019.

² All contract values and backlog amounts have been calculated using 2022 foreign currency rates.

³ We changed our method of calculating backlog in 2022 to include multiyear contracts.

Investor Relations

As a Gartner shareholder, you're invited to take advantage of shareholder services or to request more information about Gartner.

Account Questions

Our transfer agent can help you with a variety of shareholder-related services, including:

- Account information
- Lost certificatesDirect share
- Transfer instructionsChange of address
- registration

You can call our transfer agent at:

1 800 937 5449 (toll-free; U.S. shareholders only) +1 718 921 8124 (non-U.S. shareholders)

You can also write our transfer agent and registrar at:

American Stock Transfer & Trust Company, LLC Shareholder Relations 6201 15th Avenue Brooklyn, NY 11219 USA helpast@equiniti.com

Shareholders of record who receive more than one copy of this annual report can contact our transfer agent and arrange to have their accounts consolidated. Shareholders who own Gartner stock through a brokerage firm can contact their broker to request consolidation of their accounts.

Contact Information

To contact Gartner Investor Relations, call +1 203 316 6537. We can be contacted during U.S. East Coast business hours to answer investment-oriented questions about Gartner.

In addition, you can write us at:

Gartner Investor Relations

56 Top Gallant Road P.O. Box 10212 Stamford, CT 06904-2212 USA

Or send us an email at investor.relations@gartner.com. To get financial information online, visit investor.gartner.com.

Independent Registered Public Accounting Firm

KPMG LLP 345 Park Avenue New York, NY 10154 USA

Corporate Headquarters

Gartner, Inc. 56 Top Gallant Road Stamford, CT 06902 USA +1 203 964 0096



April 17, 2023

Dear Stockholder:

On behalf of the Board of Directors and Management of Gartner, Inc., you are invited to attend our 2023 Annual Meeting of Stockholders to be held on Thursday, June 1, 2023, at 10 a.m. Eastern Time, via live audio webcast over the internet at *www.virtualshareholdermeeting.com/IT2023*. Stockholders or their legal proxy holders can participate, submit questions, vote, and examine our stockholder list at the Annual Meeting by visiting *www.virtualshareholdermeeting.com/IT2023* and using a valid control number. As always, we encourage you to vote your shares prior to the Annual Meeting.

Details of the business to be conducted at the meeting are given in the Notice of Annual Meeting of Stockholders and Proxy Statement which follow this letter. The 2022 Annual Report to Stockholders is also included with these materials.

We have mailed to many of our stockholders a Notice of Internet Availability of Proxy Materials (the "Notice") containing instructions on how to access our 2023 Proxy Statement and our 2022 Annual Report to Stockholders, and how to vote online on the five management Proposals put before you this year. The Notice also includes instructions on how to request a paper or email copy of the proxy materials, including the Notice of Annual Meeting, Proxy Statement and Annual Report, and proxy card or voting instruction card. Stockholders who previously either requested paper copies of the proxy materials or elected to receive the proxy materials electronically did not receive a Notice and will receive the proxy materials in the format requested.

In addition, by following the e-consent instructions in the proxy card, stockholders may go paperless in future solicitations and request proxy materials electronically by email on an ongoing basis.

Your vote is important. Whether or not you plan to attend the Annual Meeting, we urge you to review the proxy materials and vote your shares, regardless of the number of shares you hold, as soon as possible. You may vote by proxy over the internet or by telephone using the instructions provided in the Notice. Alternatively, if you received paper copies of the proxy materials by mail, you can also vote by following the instructions on the proxy card or voting instruction card. Instructions regarding the three methods of voting are contained in the Notice, proxy card or voting instruction card.

If you have any questions about the meeting, please contact our Investor Relations Department at (203) 316-6537.

Sincerely,

Dene Hall

Eugene A. Hall Chief Executive Officer

[THIS PAGE INTENTIONALLY LEFT BLANK]



Stamford. Connecticut 06902

NOTICE OF ANNUAL MEETING OF STOCKHOLDERS

| Date: | ursday, June 1, 2023 | | | | | | | |
|--|---|--|--|--|--|--|--|--|
| Time: | 00 a.m. Eastern Time | | | | | | | |
| Location: | nd the annual meeting online, including submitting questions and voting, at w.virtualshareholdermeeting.com/IT2023 | | | | | | | |
| Matters To Be Voted On: | (1) Election of twelve members of our Board of Directors; | | | | | | | |
| | (2) Approval, on an advisory basis, of the compensation of our named executive officers; | | | | | | | |
| | (3) Vote, on an advisory basis, on the frequency of future stockholder advisory votes on the Company's executive compensation; | | | | | | | |
| | (4) Approval of the Gartner, Inc. Long-Term Incentive Plan; and | | | | | | | |
| | (5) Ratification of the appointment of KPMG LLP as our independent registered public accounting firm for the 2023 fiscal year. | | | | | | | |
| Record Date: | April 6, 2023 – You are eligible to vote if you were a stockholder of record on this date. | | | | | | | |
| Proxy Voting:You may vote by internet, telephone or mail, regardless of whether you plan to participate in the Annual Meeting. As always, we recommend voting in advance. Please refer to the section entitled "Information Concerning Proxy Materials and the Voting of Proxies – How Can You Vote?" on page 69 of the Proxy Statement for a description of how to vote. | | | | | | | | |
| To be admitted to the Annual Masting places visit ways vistuals be abarting com//T2002. Online sheet in will be | | | | | | | | |

To be admitted to the Annual Meeting, please visit *www.virtualshareholdermeeting.com/IT2023*. Online check-in will be available approximately 15 minutes before the meeting starts. Stockholders of record as of the close of business on April 6, 2023, the Record Date, are entitled to participate in and vote at the Annual Meeting. To participate in the Annual Meeting, including to vote, ask questions, and view the list of registered stockholders as of the Record Date during the Annual Meeting, stockholders of record should go to the meeting website at *www.virtualshareholdermeeting.com/IT2023*, enter the 16-digit control number found on your proxy card or Notice of Internet Availability of Proxy Materials (the "Notice"), and follow the instructions on the website. If your shares are held in street name and your voting instruction form or Notice indicates that you may vote those shares through the *http://www.proxyvote.com* website, then you may access, participate in, and vote at the annual meeting with the 16-digit access code indicated on that voting instruction form or Notice. Otherwise, stockholders who hold their shares in street name should contact their bank, broker or other nominee (preferably at least 5 days before the Annual Meeting) and obtain a "legal proxy" in order to be able to attend, participate in or vote at the Annual Meeting. For more information about how to attend the Annual Meeting online, please see "Information Concerning Proxy Materials and the Voting of Proxies – *How Can I Participate in the 2023 Annual Stockholders' Meeting?"* on page 67 of the Proxy Statement.

In the event of a technical malfunction or other situation that the meeting chair determines may affect the ability of the meeting to satisfy the requirements for a meeting of stockholders to be held by means of remote communication under the Delaware General Corporation Law, or that otherwise makes it advisable to adjourn the meeting, the chair of the meeting will convene the meeting at 10:30 a.m. Eastern Time on the date specified above and at the location specified above solely for the purpose of adjourning the meeting to reconvene at a date, time and physical or virtual location announced by the meeting chair. Under either of the foregoing circumstances, we will post information regarding the announcement on the investors page of the company's website at *https://investor.gartner.com*.

Important Notice Regarding the Availability of Proxy Materials for the Annual Meeting of Stockholders to Be Held on June 1, 2023: We are making this Notice of Annual Meeting, this Proxy Statement and our 2022 Annual Report available on the Internet at *www.proxyvote.com* and mailing copies of these Proxy Materials to certain stockholders on or about April 17, 2023. Stockholders of record at the close of business on April 6, 2023 are entitled to notice of, and to vote at, the Annual Meeting.

By Order of the Board of Directors,

Dene Hall

Eugene A. Hall Chief Executive Officer Stamford, Connecticut April 17, 2023



[THIS PAGE INTENTIONALLY LEFT BLANK]

TABLE OF CONTENTS

GENERAL INFORMATION

| The Annual Meeting and Proposals | 1 |
|----------------------------------|---|
| | |

THE BOARD OF DIRECTORS

| General Information About Our Board of | |
|---|----|
| Directors | 2 |
| Director Skills, Experience and Expertise | 7 |
| Majority Vote Standard | 8 |
| Compensation of Directors | 8 |
| Director Compensation Table | 9 |
| Director Stock Ownership and Holding Period | |
| Guidelines | 10 |

CORPORATE GOVERNANCE

| Board Principles and Practices | 11 |
|---|----|
| Director Independence | 11 |
| Board Leadership Structure | 12 |
| Risk Oversight | 12 |
| Management Succession Planning | 13 |
| Shareholder Engagement | 13 |
| Corporate Responsibility and Sustainability | 13 |
| Board and Committee Meetings and Annual | |
| Meeting Attendance | 14 |
| Committees Generally and Charters | 14 |
| Audit Committee | 15 |
| Compensation Committee | 16 |
| Governance/Nominating Committee | 17 |
| Code of Ethics and Code of Conduct | 17 |
| PROPOSAL ONE: ELECTION OF DIRECTORS | |
| Nominees for Election to the Board of Directors | 18 |
| EXECUTIVE OFFICERS | |
| General Information about our Current Executive Officers | 19 |
| COMPENSATION DISCUSSION & ANALYSIS | |
| Executive Summary | 22 |
| | |

| Compensation Setting Process for 2022 | 25 |
|---|----|
| Other Compensation Policies and Information | 31 |
| Executive Stock Ownership and Holding | |
| Period Guidelines | 31 |
| Clawback Policy | 32 |
| Hedging and Pledging Policies | 32 |
| Accounting and Tax Impact | 32 |
| Compensation Committee Report | 33 |

| COMPENSATION TABLES AND NARRATIVE DISCLOSURES | |
|---|----------------------------|
| Summary Compensation Table | 34 |
| Other Compensation Table | 35 |
| Grants of Plan-Based Awards Table | 36 |
| Certain Employment Agreements with Executive Officers | 37 |
| Outstanding Equity Awards at Fiscal Year-End Table | 40 |
| Option Exercises and Stock Vested Table | 42 |
| Non-Qualified Deferred Compensation Table | 42 |
| Potential Payments upon Termination or | |
| Change in Control | 43 |
| Pay Ratio Pay versus Performance | 45 46 |
| Equity Compensation Plan Information | 40 49 |
| PROPOSAL TWO: APPROVAL, ON AN ADVISORY BASIS, OF THE COMPENSATION OF OUR NAMED EXECUTIVE OFFICERS | 50 |
| | |
| PROPOSAL THREE: VOTE, ON AN ADVISORY BASIS, ON THE FREQUENCY OF FUTURE STOCKHOLDER ADVISORY VOTES ON THE COMPANY'S EXECUTIVE COMPENSATION | 51 |
| BASIS, ON THE FREQUENCY OF FUTURE STOCKHOLDER ADVISORY VOTES ON THE COMPANY'S EXECUTIVE | 51 |
| BASIS, ON THE FREQUENCY OF FUTURE STOCKHOLDER ADVISORY VOTES ON THE COMPANY'S EXECUTIVE COMPENSATION PROPOSAL FOUR: APPROVAL OF THE GARTNER, INC. LONG-TERM INCENTIVE | |
| BASIS, ON THE FREQUENCY OF FUTURE STOCKHOLDER ADVISORY VOTES ON THE COMPANY'S EXECUTIVE COMPENSATION PROPOSAL FOUR: APPROVAL OF THE GARTNER, INC. LONG-TERM INCENTIVE PLAN PROPOSAL FIVE: RATIFICATION OF APPOINTMENT OF INDEPENDENT | 52 |
| BASIS, ON THE FREQUENCY OF FUTURE STOCKHOLDER ADVISORY VOTES ON THE COMPANY'S EXECUTIVE COMPENSATION PROPOSAL FOUR: APPROVAL OF THE GARTNER, INC. LONG-TERM INCENTIVE PLAN PROPOSAL FIVE: RATIFICATION OF APPOINTMENT OF INDEPENDENT REGISTERED PUBLIC ACCOUNTING FIRM. | 52 62 |
| BASIS, ON THE FREQUENCY OF FUTURE STOCKHOLDER ADVISORY VOTES ON THE COMPANY'S EXECUTIVE COMPENSATION PROPOSAL FOUR: APPROVAL OF THE GARTNER, INC. LONG-TERM INCENTIVE PLAN PROPOSAL FIVE: RATIFICATION OF APPOINTMENT OF INDEPENDENT REGISTERED PUBLIC ACCOUNTING FIRM. Principal Accountant Fees and Services. | 52 62 62 |
| BASIS, ON THE FREQUENCY OF FUTURE STOCKHOLDER ADVISORY VOTES ON THE COMPANY'S EXECUTIVE COMPENSATION PROPOSAL FOUR: APPROVAL OF THE GARTNER, INC. LONG-TERM INCENTIVE PLAN PROPOSAL FIVE: RATIFICATION OF APPOINTMENT OF INDEPENDENT REGISTERED PUBLIC ACCOUNTING FIRM. Principal Accountant Fees and Services Audit Committee Report SECURITY OWNERSHIP OF CERTAIN BENEFICIAL OWNERS AND MANAGEMENT | 52 62 63 |
| BASIS, ON THE FREQUENCY OF FUTURE STOCKHOLDER ADVISORY VOTES ON THE COMPANY'S EXECUTIVE COMPENSATION PROPOSAL FOUR: APPROVAL OF THE GARTNER, INC. LONG-TERM INCENTIVE PLAN PROPOSAL FIVE: RATIFICATION OF APPOINTMENT OF INDEPENDENT REGISTERED PUBLIC ACCOUNTING FIRM. Principal Accountant Fees and Services. Audit Committee Report SECURITY OWNERSHIP OF CERTAIN BENEFICIAL OWNERS AND MANAGEMENT TRANSACTIONS WITH RELATED PERSONS. | 52 62 63 64 66 |
| BASIS, ON THE FREQUENCY OF FUTURE STOCKHOLDER ADVISORY VOTES ON THE COMPANY'S EXECUTIVE COMPENSATION PROPOSAL FOUR: APPROVAL OF THE GARTNER, INC. LONG-TERM INCENTIVE PLAN PROPOSAL FIVE: RATIFICATION OF APPOINTMENT OF INDEPENDENT REGISTERED PUBLIC ACCOUNTING FIRM. Principal Accountant Fees and Services Audit Committee Report SECURITY OWNERSHIP OF CERTAIN BENEFICIAL OWNERS AND MANAGEMENT TRANSACTIONS WITH RELATED PERSONS. DELINQUENT SECTION 16(A) REPORTS | 52 62 63 64 |
| BASIS, ON THE FREQUENCY OF FUTURE STOCKHOLDER ADVISORY VOTES ON THE COMPANY'S EXECUTIVE COMPENSATION PROPOSAL FOUR: APPROVAL OF THE GARTNER, INC. LONG-TERM INCENTIVE PLAN PROPOSAL FIVE: RATIFICATION OF APPOINTMENT OF INDEPENDENT REGISTERED PUBLIC ACCOUNTING FIRM. Principal Accountant Fees and Services. Audit Committee Report SECURITY OWNERSHIP OF CERTAIN BENEFICIAL OWNERS AND MANAGEMENT TRANSACTIONS WITH RELATED PERSONS. | 52 62 63 64 66 |

| APPENDIX A – GARTNER, INC. LONG-TERM INCENTIVE PLAN | | | | | |
|--|----|--|--|--|--|
| Annual Report | 72 | | | | |
| Process for Submission of Stockholder Proposals for our 2024 Annual Meeting | 71 | | | | |
| Available Information | 71 | | | | |
| Stockholder Communications | 71 | | | | |
| the Voting of Proxies | 67 | | | | |
| Information Concerning Proxy Materials and | | | | | |

[THIS PAGE INTENTIONALLY LEFT BLANK]



56 Top Gallant Road Stamford, Connecticut 06902

www.virtualshareholdermeeting.com/IT2023

PROXY STATEMENT

For the Annual Meeting of Stockholders to be held on June 1, 2023

GENERAL INFORMATION

The Annual Meeting and Proposals

The 2023 Annual Meeting of Stockholders of Gartner, Inc. will be held on Thursday, June 1, 2023, at 10:00 a.m. Eastern Time, for the purposes set forth in the accompanying Notice of Annual Meeting of Stockholders and described in greater detail below. This Proxy Statement and form of proxy, together with our 2022 Annual Report to Stockholders, are being furnished in connection with the solicitation by the Board of Directors of proxies to be used at the meeting and any adjournment of the meeting, and are first being made available to our stockholders on or around April 17, 2023. We will refer to our company in this Proxy Statement as "we", "us", the "Company" or "Gartner." The five proposals to be considered and acted upon at the Annual Meeting, which are described in more detail in this Proxy Statement, are:

- Election of twelve (12) nominees to our Board of Directors;
- Approval, on an advisory basis, of the compensation of our named executive officers;
- Vote, on an advisory basis, on the frequency of future Stockholder advisory votes on the Company's executive compensation;
- Approval of the Gartner, Inc. Long-Term Incentive Plan; and
- Ratification of the appointment of KPMG LLP as our independent registered public accounting firm for the 2023 fiscal year.

Management does not intend to present any other items of business and is not aware of any matters other than those set forth in this Proxy Statement for action at the 2023 Annual Meeting of Stockholders. However, if any other matters properly come before the Annual Meeting, the persons designated by the Company as proxies may vote the shares of common stock ("Common Stock") they represent in their discretion.

The 2023 Annual Meeting of Stockholders will be held in a virtual meeting format only, on the above date and time, via live audio webcast. Stockholders or their legal proxy holders can participate, submit questions, vote, and examine our stockholder list at the Virtual Annual Meeting by visiting *www.virtualshareholdermeeting.com/IT2023* and using a valid control number. For more information about how to attend the Annual Meeting online, please see "Information Concerning Proxy Materials and the Voting of Proxies – *How Can I Participate in the 2023 Annual Stockholders' Meeting?*" on page 67 of the Proxy Statement. As always, we encourage you to vote your shares prior to the Annual Meeting.

* * *

This document includes forward-looking statements within the meaning of Section 27A of the Securities Act of 1933, as amended, and Section 21E of the Securities Exchange Act of 1934, as amended. All statements other than statements of historical or current facts, including statements regarding our plans and goals, made in this document are forward-looking. We use words such as anticipates, believes, expects, future, intends, and similar expressions to identify forward-looking statements. Forward-looking statements reflect management's current expectations and are inherently uncertain. Actual results could differ materially for a variety of reasons. Risks and uncertainties that could cause our actual results to differ significantly from management's expectations are described in our 2022 Annual Report on Form 10-K.

Forward-looking and other statements in this proxy statement regarding our environmental, social, governance ("ESG") and other sustainability plans and goals are not an indication that these statements are necessarily material to investors or required to be disclosed in our filings with the Securities and Exchange Commission. In addition, historical, current, and forward-looking ESG and sustainability-related statements may be based on standards for measuring progress that are still developing, internal controls and processes that continue to evolve, and assumptions that are subject to change in the future.

Website references throughout this document are provided for convenience only, and the content on the referenced websites is not incorporated by reference into this document.



THE BOARD OF DIRECTORS

General Information About Our Board of Directors

The Board of Directors of Gartner, Inc. (the "Board") currently has 12 directors who serve for annual terms. Our CEO, Eugene A. Hall, has an employment agreement with the Company that obligates the Company to include him on the slate of nominees to be elected to our Board during the term of the agreement. See *Executive Compensation – Certain Employment Agreements with Executive Officers – Mr. Hall — Employment Agreement* below. There are no other arrangements between any director or nominee and any other person pursuant to which the director or nominee was selected. None of our directors or executive officers is related to another director or executive officer by blood, marriage or adoption.

Each member of our Board has been nominated for election at the 2023 Annual Meeting. See *Proposal One – Election of Directors* on page 18. In February 2023, José M. Gutiérrez was appointed to the Board for a term expiring at the 2023 Annual Meeting and has been recommended for election. Set forth below are the name, age, principal occupation for the last five years, public company board experience, selected additional biographical information and period of service as a director of the Company of each director, as well as a summary of each director's experience, qualifications and background that, among other factors, support their respective qualifications to continue to serve on our Board.



Peter E. Bisson AGE: 65 DIRECTOR SINCE: 2016

Independent

COMMITTEE: Governance/ Nominating Committee Mr. Bisson retired from McKinsey & Company, a global management consulting business, in 2016 where he last served as Director and Global Leader of the High Tech Practice. Mr. Bisson held a number of other leadership positions at McKinsey & Company, including chair of its knowledge committee, which guides the firm's knowledge investment and communication strategies, member of the firm's shareholders committee and leader of the firm's strategy and telecommunications practices. In more than 30 years at McKinsey & Company, Mr. Bisson advised a variety of multinational public companies in the technology-based products and services industry. Mr. Bisson is also a director of Automatic Data Processing, Inc.

As a result of Mr. Bisson's extensive consulting experience advising clients on corporate strategy and M&A, design and execution of performance improvement programs, and marketing and technology development, he brings to the Board and the Governance/ Nominating Committee critical insight into operations and long-term strategy. This, coupled with his in-depth knowledge of the technology space, qualifies him to serve as a director.



Richard J. Bressler

AGE: 65

DIRECTOR SINCE: 2006

Independent Financial Expert

COMMITTEE: Audit Committee (Chair) Mr. Bressler is President, Chief Operating Officer and Chief Financial Officer of iHeartMedia, Inc., a mass media company. iHeartMedia, Inc. filed for bankruptcy protection under Chapter 11 of the U.S. Bankruptcy Code in March 2018 and emerged from bankruptcy in May 2019.

From July 2013 to April 2019, Mr. Bressler also served as the Chief Financial Officer of Clear Channel Outdoor Holdings, Inc., an outdoor advertising company. Prior to joining iHeartMedia, he served as Managing Director of Thomas H. Lee Partners, L.P., a Boston-based private equity firm, from 2006 to July 2013. He joined Thomas H. Lee Partners from his role as Senior Executive Vice President and Chief Financial Officer of Viacom Inc., where he managed all strategic, financial, business development and technology functions. Mr. Bressler has also served in various capacities with Time Warner Inc., including Chairman and Chief Financial Officer of Time Warner Digital Media and Executive Vice President and Chief Financial Officer of Time Warner Inc. Prior to joining Time Inc., he was a partner with the accounting firm of Ernst & Young. Mr. Bressler is currently a director of iHeartMedia, Inc., and a former director of The Nielsen Company B.V. and Warner Music Group Corp.

Mr. Bressler qualifies as an audit committee financial expert due to his extensive financial and operational roles at large U.S. public companies. He has held several senior leadership positions and brings a wealth of management, financial, accounting and professional expertise to our Board and Audit Committee.



Raul E. Cesan AGE: 75 DIRECTOR SINCE: 2012 Independent

COMMITTEE: Compensation Committee



Karen E. Dykstra AGE: 64 DIRECTOR SINCE: 2007

Independent Financial Expert

COMMITTEE: Audit Committee Mr. Cesan is the Founder and Managing Partner of Commercial Worldwide LLC, an investment firm. Prior thereto, he spent 25 years at Schering-Plough Corporation, serving in various capacities of substantial responsibility: President and Chief Operating Officer (from 1998 to 2001); Executive Vice President of Schering-Plough Corporation and President of Schering-Plough Pharmaceuticals (from 1994 to 1998); President of Schering Laboratories, U.S. Pharmaceutical Operations (from 1992 to 1994); and President of Schering-Plough International (from 1988 to 1992). Mr. Cesan was also a director of The New York Times Company until April 2018.

Mr. Cesan's international experience brings important insight to our global business. His 25 years at Schering-Plough give him substantial leadership and extensive operational experience, allowing him to provide valuable guidance to our Board and Compensation Committee.

Ms. Dykstra served as Chief Financial and Administrative Officer from November 2013 to July 2015 and as Chief Financial Officer from September 2012 to November 2013 of AOL, Inc., an online service provider. From January 2007 until December 2010, Ms. Dykstra was a Partner of Plainfield Asset Management LLC ("Plainfield"), and she served as Chief Operating Officer and Chief Financial Officer of Plainfield Direct LLC, Plainfield's business development company, from May 2006 to 2010, and as a director from 2007 to 2010. Prior thereto, she spent over 25 years with Automatic Data Processing, Inc., serving most recently as Chief Financial Officer from January 2003 to May 2006, and prior thereto as Vice President – Finance, Corporate Controller and in other capacities. Ms. Dykstra is a director of VMware, Inc. and Arm Limited and a former director of Crane Co.; AOL, Inc.; and Boston Properties, Inc.

As a result of her past service in principal financial leadership positions, Ms. Dykstra brings to the Board extensive financial expertise, including in-depth knowledge of financial reporting rules and regulations and accounting principles. Ms. Dykstra qualifies as an audit committee financial expert, and her substantial management, financial, accounting and oversight experience provide important expertise to our Board and Audit Committee.



Diana S. Ferguson

AGE: 60

DIRECTOR SINCE: 2021

Independent Financial Expert

COMMITTEE: Audit Committee



Anne Sutherland Fuchs

AGE: 75

DIRECTOR SINCE: 1999

Independent

COMMITTEE: Compensation Committee (Chair)

Governance/Nominating Committee



William O. Grabe

AGE: 84

DIRECTOR SINCE: 1993

Independent

COMMITTEE: Governance/Nominating Committee (Chair) Diana S. Ferguson is the Founder and Principal of Scarlett Investments, LLC, an investment and advisory company for middle-market consumer products businesses founded in 2013. From 2015 to 2020, she served as CFO of Cleveland Avenue, LLC, a venture capital investment company. Previously, Ms. Ferguson also served as CFO of the Chicago Board of Education; Senior Vice President and CFO at The Folgers Coffee Company; and Executive Vice President and CFO of Merisant Worldwide, Inc., a manufacturer of sweetener products. Ms. Ferguson currently serves as a director of Mattel, Inc. and Chair of Sally Beauty Holdings, Inc. Ms. Ferguson is a former director of Frontier Communications Corporation; TreeHouse Foods, Inc.; and Invacare Corporation.

As a former CFO of several large corporations, Ms. Ferguson qualifies as an audit committee financial expert and brings extensive financial, accounting and reporting experience to the Board. In addition, her present and past service on several public boards gives her valuable knowledge and perspective into best practices and corporate strategy.

Ms. Fuchs served as Group President, Growth Brands Division, Digital Ventures, a division of J.C. Penney Company, Inc., from November 2010 until April 2012. She also served as Chair of the Commission on Women's Issues for New York City during the Bloomberg Administration, a position she held from 2002 through 2013. Previously, Ms. Fuchs served as a consultant to companies on branding and digital initiatives and as a senior executive with operational responsibility at LVMH Moët Hennessy Louis Vuitton; Phillips, de Pury & Luxembourg; and several publishing companies, including Hearst Corporation, Conde Nast, Hachette and CBS. Ms. Fuchs is a former director of Pitney Bowes Inc.

Ms. Fuchs' executive management, content and branding skills plus operations expertise; knowledge of government operations and government partnerships with the private sector; and keen interest and knowledge of diversity, governance and executive compensation matters provide important perspective to our Board and its Compensation and Governance/ Nominating Committees.

Mr. Grabe is an Advisory Director of General Atlantic LLC, a global private equity firm. Prior to joining General Atlantic in 1992, Mr. Grabe was a Vice President and Corporate Officer of IBM Corporation. Mr. Grabe is presently a director of Lenovo Group Limited. He is a former director of Infotech Enterprises Limited, Compuware Corporation, Patni Computer Systems Ltd. (now known as iGate Computer Systems Limited), Covisint Corporation and QTS Realty Trust Inc. Mr. Grabe is also a trustee of the Nature Conservatory in Florida and the NYU Entrepreneurial Institute, as well as a member of the Board of Grand Canyon Trust and the UCLA Anderson School of Management Board of Visitors.

Mr. Grabe's experience at IBM Corporation and his prior service on several boards in the technology space have given him extensive industry knowledge. In addition, Mr. Grabe's other directorships have provided him with substantial insight into corporate governance and best practices, which are critical to our Governance/Nominating Committee. His significant senior executive experience, knowledge of business operations and comprehensive understanding of the global information technology industry make him a valued member of the Board and Governance/Nominating Committee.



José M. Gutiérrez

AGE: 61

DIRECTOR SINCE: 2023

Independent

COMMITTEE: None Mr. Gutiérrez has considerable experience across a diverse range of industries at both the executive and board-level, including strong technology expertise. Prior to his retirement in 2016, Mr. Gutiérrez spent 25 years at AT&T Inc., where he held several senior executive positions including President and/or CEO of five business units ranging from \$5 billion to \$25 billion in revenue. His leadership roles at AT&T have cultivated a keen insight into corporate strategy and a customer-focused approach to business. He also has significant financial and accounting experience and has been a valued member of several public-company boards, serving in audit, finance, compensation, nominating and governance committees.

Mr. Gutiérrez currently serves as a director of Denny's Corp. and Adient plc. He previously served as a director of Dr. Pepper Snapple Group, where he participated in the merger with JAB's Keurig, creating a combined \$11 billion beverage conglomerate and driving significant value for shareholders. He is also an active member of several boards at the University of Missouri and serves as Vice-Chairman of the Thompson Foundation for Autism.



Eugene A. Hall

AGE: 66 DIRECTOR SINCE: 2004 Nonindependent COMMITTEE: None

Stephen G. Pagliuca

AGE: 68

DIRECTOR SINCE: 1990 (except for six months in 2009 when he entered the U.S. Senate race for Massachusetts)

Independent

COMMITTEE: None Mr. Hall is the Chief Executive Officer of Gartner. Prior to joining Gartner as Chief Executive Officer in 2004, Mr. Hall was a senior executive at Automatic Data Processing, Inc., a Fortune 500 global technology and services company, serving most recently as President, Employers Services Major Accounts Division, a provider of human resources and payroll services. Prior to joining ADP in 1998, Mr. Hall spent 16 years at McKinsey & Company, most recently as director.

As Gartner's CEO, Mr. Hall is responsible for developing and executing on the Company's operating plan and business strategies in consultation with the Board and for driving Gartner's business and financial performance. He is the sole management representative on the Board. Mr. Hall possesses extensive leadership and industry experience, both at and prior to joining Gartner, including a profound knowledge and understanding of our business, operations and strategy.

Mr. Pagliuca is a Senior Advisor and former Managing Director of Bain Capital Private Equity, LP, a global private equity firm, and former Co-Chairman of Bain Capital, L.P. He is also a Managing Partner and an owner of the Boston Celtics basketball franchise. Mr. Pagliuca is also co-owner and co-chairman of the Serie A professional football club, Atalanta Bergamasca Calcio. Mr. Pagliuca joined Bain & Company in 1982 and founded the Information Partners private equity fund for Bain Capital in 1989. Prior to joining Bain, Mr. Pagliuca worked as a senior accountant and international tax specialist for Peat Marwick Mitchell & Company in the Netherlands. Mr. Pagliuca is a former director of Kioxia Holdings Corporation; Burger King Holdings, Inc.; HCA Healthcare, Inc.; Quintiles Transnational Corporation; Warner Chilcott PLC; the Weather Company; and Axis Bank, Ltd. He currently serves on the board of directors of Coherent Corp. (formerly known as II-VI Incorporated) and Virgin Voyages.

Mr. Pagliuca's 34 years of experience at Bain Capital gives him an in-depth knowledge of corporate strategy, operations and extensive senior leadership experience. He also has a comprehensive subject matter knowledge of Gartner's history, the development of its business model and the global information technology industry, as well as financial and accounting matters. This experience makes Mr. Pagliuca well-positioned to provide the Board with key insight in evaluating and directing our long-term growth.



Eileen M. Serra AGE: 68 DIRECTOR SINCE: 2017 Independent COMMITTEE: Compensation Committee Ms. Serra retired from JPMorgan Chase & Co., an international financial services company, in February 2018, where she last served as a Senior Advisor focusing on strategic growth initiatives across Chase Consumer and Community Banking businesses. From 2012 to 2016, she served as the CEO of Chase Card Services. Prior to joining Chase Card Services in 2006, Ms. Serra was a Managing Director at Merrill Lynch. She was a Senior Vice President at American Express and a Partner at McKinsey & Company earlier in her career. Ms. Serra is a former director of Seven Oaks Acquisition Corp. She is currently a director of Capital One Financial Corporation and Boxed, Inc.

Ms. Serra has extensive operational and management experience, having held senior positions at some of the world's largest companies. Her experience at Chase also provides her with in-depth knowledge of corporate strategy and growth opportunities. This, coupled with her proven track record of large-scale leadership, enables her to provide valuable guidance to our Board.



James C. Smith

AGE: 82

DIRECTOR SINCE: 2002

CHAIRMAN OF THE BOARD SINCE: 2004

Independent

COMMITTEE: Audit Committee Mr. Smith was Chairman of the Board of First Health Group Corp., a national health benefits company, until its sale in 2004. He also served as First Health's Chief Executive Officer from January 1984 through January 2002 and President from January 1984 to January 2001.

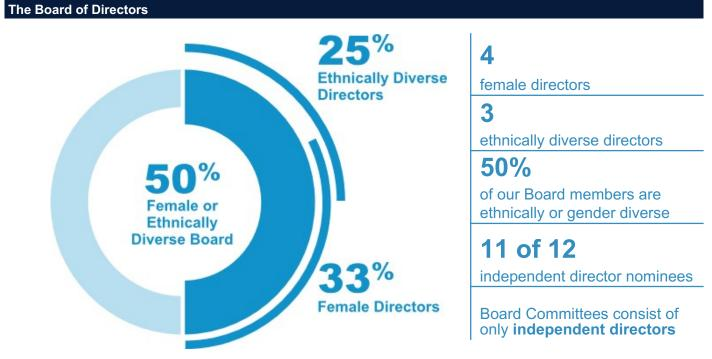
Mr. Smith's long-time expertise and experience as the founder, senior-most executive and Chairman of the Board of a successful large public company provides a unique perspective and insight into management and operational issues faced by the Board, the Audit Committee and our CEO. This experience, coupled with Mr. Smith's personal leadership gualities, gualifies him to continue to serve as Chairman of the Board.

Director Skills, Experience and Expertise

The matrix below summarizes what our Board believes are desirable types of experience, qualifications, attributes and skills possessed by one or more of Gartner's directors because of their particular relevance to the Company's business and structure. The following matrix does not encompass all the experience, qualifications, attributes or skills of our directors.

| Industry V< | nith Total | Smith | Serra | Pagliuca | Hall | Gutiérrez | Grabe | Fuchs | Ferguson | Dykstra | Cesan | Bressler | Bisson | |
|--|------------|-------|-------|----------|--------------|-----------|-------|-------|----------|---------|-------|----------|----------|---------------------------------------|
| Dublic Company Boards V | 5 | | ~ | | ~ | | | | | ~ | | ~ | ~ | Industry Experience |
| Boards V <td>6</td> <td></td> <td></td> <td>~</td> <td>~</td> <td>~</td> <td>~</td> <td></td> <td></td> <td>~</td> <td></td> <td></td> <td>~</td> <td>Technology</td> | 6 | | | ~ | ~ | ~ | ~ | | | ~ | | | ~ | Technology |
| Leadership \checkmark <td>√ 11</td> <td>~</td> <td>~</td> <td>~</td> <td></td> <td>~</td> <td>~</td> <td>~</td> <td>~</td> <td>~</td> <td>~</td> <td>~</td> <td>~</td> <td>Public Company Boards</td> | √ 11 | ~ | ~ | ~ | | ~ | ~ | ~ | ~ | ~ | ~ | ~ | ~ | Public Company Boards |
| Corporate Governance Image: Market in the image: Market in the image: Market in the image: Market in the image: Market image: Mark | 11 | | ~ | ~ | ~ | ~ | ~ | ~ | ~ | ~ | ~ | ~ | ~ | International |
| Governance \checkmark <td>√ 12</td> <td>~</td> <td>Leadership</td> | √ 12 | ~ | ~ | ~ | ~ | ~ | ~ | ~ | ~ | ~ | ~ | ~ | ~ | Leadership |
| Finance \checkmark < | √ 6 | ~ | | | | ~ | ~ | ~ | ~ | | | | ~ | Corporate Governance |
| Executive Compensation \checkmark | √ 7 | ~ | | ~ | | ~ | | | ~ | ~ | ~ | ~ | | |
| Compensation \checkmark < | 5 | | | ~ | | ~ | | | ~ | ~ | | ~ | | Capital Markets |
| $\begin{array}{c c c c c c c c c } Planning/ \\ Business \\ Development/ \\ M&A \\ \hline \end{array} & \checkmark &$ | √ 10 | ~ | ~ | | ~ | ~ | ~ | ~ | ~ | ~ | ~ | ~ | | Executive Compensation |
| Sales & Marketing \checkmark <td>√ 12</td> <td>~</td> <td>Planning/ Business Development/</td> | √ 12 | ~ | ~ | ~ | ~ | ~ | ~ | ~ | ~ | ~ | ~ | ~ | ~ | Planning/ Business Development/ |
| Marketing \checkmark <td>√ 12</td> <td>~</td> <td>~</td> <td>~</td> <td>\checkmark</td> <td>~</td> <td>~</td> <td>~</td> <td>~</td> <td>~</td> <td>~</td> <td>~</td> <td>~</td> <td>Operations</td> | √ 12 | ~ | ~ | ~ | \checkmark | ~ | ~ | ~ | ~ | ~ | ~ | ~ | ~ | Operations |
| Management \checkmark <td>√ 6</td> <td>~</td> <td>~</td> <td></td> <td></td> <td>~</td> <td>~</td> <td>~</td> <td></td> <td></td> <td>~</td> <td></td> <td></td> <td></td> | √ 6 | ~ | ~ | | | ~ | ~ | ~ | | | ~ | | | |
| Diversity Gender Identity Female | √ 12 | ~ | ~ | ~ | ~ | ~ | ~ | ~ | ~ | ~ | ~ | ~ | ~ | |
| Gender Identity Female Image: Colspan="6">Image: Colspan="6" Colspan="6">Image: Colspan="6">Image: Colspan="6">Image: Colspan="6" Colspan="6">Image: Colspan="6" Colspa="6" Colspa="6" Colspan="6" Colspan="6" Colspan="6" Colspan="6" C | ✓ 8 | ~ | ~ | ~ | \checkmark | ~ | | | ~ | ~ | | ~ | | Cybersecurity |
| Female Image: Constraint of the state of th | | | | | | | | | | | | | | Diversity |
| Male ✓ | | | | | | | | | | | | | Identity | Gender |
| Nonbinary Demographic Background | 4 | | ~ | | | | | ~ | ~ | ~ | | | | Female |
| Demographic Background | √ 8 | ~ | | ~ | ~ | ~ | ~ | | | | ~ | ~ | ~ | Male |
| | 0 | | | | | | | | | | | | | Nonbinary |
| | | | | | | | | | | | | ckground | aphic Ba | Demogr |
| Black or African American | 1 | | | | | | | | ~ | | | | | Black or African American |
| Alaska Native or Native American | 0 | | | | | | | | | | | | | |
| Asian Asian | 0 | | | | | | | | | | | | | Asian |
| Hispanic or Latinx | 2 | | | | | ~ | | | | | ~ | | | Hispanic or Latinx |
| Native Hawaiian or Pacific Islander | 0 | | | | | | | | | | | | | or Pacific |
| White Image: Image | √ 9 | ~ | ~ | ~ | ~ | | ~ | ~ | | ~ | | ~ | ~ | White |
| LGBTQ+ | 0 | | | | | | | | | | | | | LGBTQ+ |





Majority Vote Standard

The Company has adopted a majority vote standard for the election of directors which provides that a nominee must receive more FOR votes than AGAINST votes for election as a director. Should a nominee fail to achieve this threshold, the nominee must immediately tender his or her resignation to the Board. The Governance/Nominating Committee (the "Governance Committee") will then recommend to the Board whether to accept or reject the tendered resignation, and the Board, in its discretion, will consider and act on the Governance Committee's recommendation and publicly disclose its decision and the rationale behind it within 90 days from the date of the certification of the election results.

Compensation of Directors

The Compensation Committee, in consultation with the Governance Committee, reviews all forms of independent director compensation and approves changes, when appropriate. The Compensation and Governance Committees are supported in this review by Exequity, LLP. The review examines director compensation in relation to two comparator groups: Peer Group and General Industry Reference Group. The Peer Group includes the same companies used to benchmark executive pay. The General Industry Reference Group includes 100 companies with median revenues similar to that of Gartner. Regular review of the director compensation program ensures that the director compensation is reasonable and reflects a mainstream approach to the structure of the compensation components and the method of delivery. Director compensation is primarily reviewed in relation to the Peer Group. In January 2022, it was determined that director compensation approximated the median of the Peer Group, and as such, no changes were made to director compensation for 2022.

Directors who are also employees receive no fees for their services as directors. Non-management directors are reimbursed for their meeting attendance expenses and receive the following compensation for their service as directors. The table below sets forth director compensation for 2022:

| Annual Director Retainer Fee: | \$60,000 per director and an additional \$100,000 for our non-executive Chairman of the Board, payable in arrears in four equal quarterly installments, on the first business day of each quarter. These amounts are paid in common stock equivalents ("CSEs") granted under the Company's 2014 Long-Term Incentive Plan (the "2014 Plan"), except that a director may elect to receive up to 50% of this fee in cash. The CSEs convert into Common Stock on the date the director's continuous status as a director terminates, unless the director elects accelerated release as provided in the 2014 Plan. The number of CSEs awarded is determined by dividing the aggregate director fees owed for a quarter (other than any amount payable in cash) by the closing price of the Common Stock on the first business day following the close of that quarter. |
|----------------------------------|---|
| Annual Committee Chair Fee: | \$10,000 for the chair of our Governance Committee and \$15,000 for the chairs of our Audit and Compensation Committees. Amounts are payable in the same manner as the Annual Director Retainer Fee. |
| Annual Committee Member Fee: | \$7,500 for our Governance Committee members, \$10,000 for our Compensation Committee members and \$15,000 for our Audit Committee members. Committee chairs receive both a committee chair fee and a committee member fee. Amounts are payable in the same manner as the Annual Director Retainer Fee. |
| Annual Equity Grant: | \$240,000 in value of restricted stock units ("RSUs"), awarded annually on the date of the Annual Meeting. The number of RSUs awarded is determined by dividing \$240,000 by the closing price of the Common Stock on the award date. The RSUs vest one year after grant subject to continued service as director through that date; release may be deferred beyond the vesting date at the director's election. |

In October 2022, the Compensation Committee conducted another review of director compensation. Based on this review, Gartner adjusted director compensation to more closely approximate the Peer Group median, effective as of January 1, 2023. The annual director retainer fee per director increased by \$30,000 to \$90,000, and the additional annual director retainer fee for the Chairman of the Board increased by \$50,000 to \$150,000. No other changes were made to the director compensation program. Prior to this increase, Gartner had last raised director compensation in 2018.

Director Compensation Table

This table sets forth compensation earned or paid in cash, and the grant date fair value of equity awards made, to our non-management directors on account of services rendered as a director in 2022. Mr. Hall receives no additional compensation for service as director. Mr. Gutiérrez was appointed to the Board in February of 2023 and did not receive any compensation from Gartner in 2022.

The Board of Directors

| Name | Fees Earned Or Paid (\$)(1) | Stock Awards (\$)(2) | Total (\$) |
|-----------------------|-----------------------------------|----------------------------|---------------|
| Peter E. Bisson | 67,277 | 239,806 | 307,083 |
| Richard J. Bressler | 90,010 | 239,806 | 329,816 |
| Raul E. Cesan | 70,137 | 239,806 | 309,943 |
| Karen E. Dykstra | 74,900 | 239,806 | 314,706 |
| Diana S. Ferguson | 66,404 | 239,806 | 306,210 |
| Anne Sutherland Fuchs | 92,546 | 239,806 | 332,352 |
| William O. Grabe | 77,336 | 239,806 | 317,142 |
| Stephen G. Pagliuca | 59,795 | 239,806 | 299,601 |
| Eileen M. Serra | 70,137 | 239,806 | 309,943 |
| James C. Smith | 175,112 | 239,806 | 414,918 |

- (1) Includes amounts earned in 2022 and paid in cash and/or CSEs on account of the Annual Director Retainer Fee, Annual Committee Chair Fee and/or Annual Committee Member Fee, described above. Does not include reimbursement for meeting attendance expenses. For Ms. Ferguson, includes her prorated Audit Committee member fee for 2022. Ms. Ferguson became a member of the Audit Committee on July 28, 2022.
- (2) Represents the grant date value of an annual equity award computed in accordance with Financial Accounting Standards Board ("FASB") Accounting Standards Codification ("ASC") Topic 718, consisting of 893 RSUs that vest on June 2, 2023, one year from the date of the 2022 Annual Meeting (unless deferred release was elected), subject to continued service through that date. The number of RSUs awarded was calculated by dividing \$240,000 by the price of our Common Stock on June 2, 2022 (\$268.54) (rounded down to the nearest whole number).

Director Stock Ownership and Holding Period Guidelines

The Board believes directors should have a financial interest in the Company. Accordingly, each director is required to hold shares of Gartner common stock with a value of not less than five (5) times the Annual Director Retainer Fee. Directors are required to achieve the guideline within three years of joining the Board. In the event a director has not satisfied the guideline within such three-year period, he/she will be required to hold 50% of net after-tax shares received from the Company either in the form of equity awards or released CSEs until the guideline is achieved. We permit directors to apply deferred and unvested equity awards towards satisfying these requirements. All our directors as of December 31, 2022 were in compliance with these guidelines on that date.

CORPORATE GOVERNANCE

Gartner is committed to maintaining strong corporate governance practices.

| Corpor | ate Governance Highlights: |
|--------|--|
| ≻ | Independent Chairman of the Board |
| ≻ | Majority voting for directors |
| ≻ | Annual election of directors |
| ≻ | Annual Board and Committee performance evaluation |
| ≻ | Executive sessions after Board and Committee meetings |
| ≻ | 11 out of 12 directors are independent |
| ≻ | 4 out of 12 directors are women |
| ≻ | 3 out of 12 directors identify as racially/ethnically diverse |
| ≻ | Fully independent Board committees |
| ≻ | Annual director affirmation of compliance with Code of Conduct |
| ≻ | Annual director evaluation of CEO |
| ≻ | Annual review of director compensation by the Compensation Committee |
| ≻ | Independent compensation consultant |

Board Principles and Practices

Our Board Principles and Practices (the "Board Guidelines") are reviewed annually and revised in light of legal, regulatory or other developments, as well as emerging best practices, by our Governance Committee and Board. The Board Guidelines, which are posted on *https://investor.gartner.com*, describe the Board's responsibilities, its role in strategic development and other matters, discussed below.

Director Independence

Our Board Guidelines require that our Board be comprised of a majority of directors who meet the criteria for independence from management set forth by the New York Stock Exchange (the "NYSE") in its corporate governance listing standards.

Our committee charters likewise require that our standing Audit, Compensation and Governance Committees be comprised only of independent directors. Additionally, the Audit Committee members must be independent under Section 10A-3 of the Securities Exchange Act of 1934, as amended (the "Exchange Act"). The Compensation Committee members must be independent under Rule 16b-3 promulgated under the Exchange Act as well as applicable NYSE corporate governance listing standards, and they must qualify as outside directors under regulations promulgated under Section 162(m) ("Section 162(m)") of the Internal Revenue Code of 1986, as amended (the "Code").

Utilizing all of these criteria, as well as all relevant facts and circumstances, the Board annually assesses the independence from management of all non-management directors and committee members by reviewing the commercial, financial, familial, employment and other relationships between each director and the Company, its auditors and other companies that do business with Gartner. Because of our worldwide reach, it is not unusual for Gartner to engage in ordinary course of business transactions involving the sale of research or consulting services with entities affiliated with one of our directors, or their immediate family members. The Board considered these transactions in determining director independence and determined that such transactions did not impair any director's independence.

After analysis and recommendation by the Governance Committee, the Board determined that:

 all non-management directors who served during the 2022 fiscal year (Peter Bisson, Richard Bressler, Raul Cesan, Karen Dykstra, Diana Ferguson, Anne Sutherland Fuchs, William Grabe, Stephen Pagliuca, Eileen Serra and James Smith) and José Gutiérrez, who was appointed to the Board in February 2023, are independent under the NYSE listing standards;

- our Audit Committee members (Mses. Dykstra and Ferguson and Messrs. Bressler and Smith) are independent under the criteria set forth in Section 10A-3 of the Exchange Act; and
- our Compensation Committee members (Mr. Cesan and Mses. Fuchs and Serra) are independent under the criteria set forth in Exchange Act Rule 16b-3 as well as under applicable NYSE corporate governance listing standards, and qualify as "outside directors" under Code Section 162(m) regulations.

Board Leadership Structure

The Board annually reviews its leadership structure to evaluate whether the structure remains appropriate. This flexibility allows the Board to review the structure of the Board and determine whether to separate the CEO and the Chairman based upon the Company's needs and circumstances from time to time.

Currently, the leadership of our Board rests with our independent Chairman of the Board, Mr. James C. Smith. Gartner believes that the separation of functions between the CEO and Chairman of the Board provides independent leadership of the Board in the exercise of its management oversight responsibilities, increases the accountability of the CEO and creates transparency in the relationship among executive management, the Board of Directors and stockholders. Additionally, in view of Mr. Smith's extensive experience as a chief executive officer of a major corporation, he is able to provide an independent point of view to our CEO on important management and operational issues.

Risk Oversight

The Board of Directors is responsible for ensuring that an appropriate culture of risk management exists within Gartner. Our Board, together with management, oversees risk at Gartner. The Board exercises its oversight both directly and through its committees. Each committee keeps the Board informed of its oversight efforts through regular reporting to the full Board by the committee chairpersons. The Company's strategic objectives and activities are presented by executive management to the Board and approved annually and more frequently as necessary.

The Internal Audit (Risk) function reports directly to the Audit Committee and provides quarterly reports to the committee. The Audit Committee reviews the results of the internal audit annual risk assessment and the proposed internal audit plan. Subsequent quarterly meetings include an update on ongoing internal audit activities, including results of audits and any changes to the audit plan. Internal Audit also meets with the Audit Committee in executive session on a quarterly basis.

The General Counsel, who serves as Chief Compliance Officer, also reports directly to the Audit Committee on a quarterly basis concerning the effectiveness and status of the Company's legal and ethical compliance program and initiatives, helpline activities and litigation matters.

The Company maintains internal controls and procedures over financial reporting, as well as enterprise wide internal controls, which are updated and tested annually by management and our independent registered public accounting firm. Our independent registered public accounting firm also attends Audit Committee meetings, and the Audit Committee meets with them in executive session quarterly.

Data Privacy and Cybersecurity Risk Oversight

The Board and/or Audit Committee receives quarterly reports on cybersecurity matters from the Company's Chief Information Officer. The Audit Committee also regularly reviews and discusses with management, and the internal audit function, Gartner's privacy and data security risks, including the adequacy and effectiveness of the Company's security policies and the internal controls regarding these areas.

Human Capital Management Oversight

The Compensation Committee oversees human capital management. The Compensation Committee reviews the Company's strategies, initiatives and programs related to human capital management, including with respect to matters such as talent recruitment, development and retention, workplace environment and culture, and diversity and inclusion. The full Board of Directors also annually reviews the Company's Diversity, Equity and Inclusion ("DEI") initiatives and progress. In addition, the DEI Executive Council, consisting of the CEO, the Chief Human Resources Officer ("CHRO"), CFO, General Counsel, the head of DEI and other selected leaders, oversees our global DEI activity across the Company. During 2022, the Board and its Committees reviewed and discussed with management strategies and initiatives designed to protect the health and safety of our employees, clients and the communities in which we operate, including with respect



to (1) our exit from Russia as a result of Russia's invasion of Ukraine, and (2) our switch to a hybrid virtual-first working environment, meaning that most of our employees have the option to work remotely at least some of the time for the foreseeable future.

ESG Oversight

The Governance Committee is responsible for overseeing and periodically reviewing the Company's environmental, social and governance ("ESG") priorities and initiatives, taking into consideration the impact on internal and external stakeholders. The Governance Committee and/or Board receives quarterly updates on Gartner's approach and progress on ESG matters. The Company's Corporate Responsibility Executive Council, consisting of the CFO, CHRO, General Counsel, Chief Information Officer, Chief Corporate Counsel, head of DEI and other selected leaders, provides strategic guidance on ESG. Additionally, the Environmental Sustainability Steering Committee, consisting of leaders from Real Estate, Source to Contract, IT, Strategy, Conferences, Finance, and Legal, creates advances and oversees the environmental sustainability strategy at Gartner.

Risk Assessment of Compensation Policies and Practices

Management conducts an annual risk assessment of the Company's compensation policies and practices, including all executive, non-executive and business unit compensation policies and practices, as well as the variable compensation policies applicable to our global sales force. The results of this assessment are reported to the Compensation Committee. For 2022, management concluded, and the Compensation Committee agreed, that no Company compensation policies and practices created risks that were reasonably likely to have a material adverse effect on the Company.

Management Succession Planning

Succession planning is one of the Board's most critical functions — to develop leaders who will successfully build the Company's business. The Board and the Governance Committee regularly review and discuss management development and succession plans for the Chief Executive Officer and his direct reports to support the Company's long-term growth. This review includes an assessment of senior executives and their potential as successor to the Chief Executive Officer or his direct reports.

Shareholder Engagement

We value feedback from our stockholders and are committed to engaging in active dialogue throughout the year. During 2022, management and our investor relations team spent a significant amount of time meeting with and speaking to our stockholders. In addition to regular quarterly discussions with investors following earnings updates, we attend conferences and non-deal roadshows to provide additional opportunities for stockholders to engage with the Company. We welcome feedback from our stockholders as we strive to maintain the best governance, compensation and oversight practices.

Corporate Responsibility and Sustainability

Our corporate responsibility goal is to accelerate positive social change and contribute to a more sustainable world so that our associates, communities and clients thrive today and in the future. We continue to evolve our ESG activities to support our business strategy for long-term success. We leverage our unique expertise and resources to achieve impactful results.

Environment

Gartner strives to minimize the environmental impact of our operations as part of a collective effort to combat climate change. We embed sustainability into our business through a centralized corporate social responsibility (CSR) team, which partners with business units spanning the organization, including Global Real Estate, IT, Conferences, Finance, and others to drive progress. Our Environmental Policy serves as the foundation of our approach. In 2022, we made a commitment to achieve net-zero greenhouse gas emissions by 2035 in accordance with SBTi's Net-Zero Standard. In addition, we expanded the number of offices powered by 100% renewable electricity to include not only our global and EMEA headquarters (Stamford and Egham, respectively) but also offices in Australia (Sydney and Melbourne). In 2022, we also launched the Green Team, a voluntary associate-driven group that brings people across the company together to engage on topics of environmental sustainability.



Corporate Governance

Diversity, Equity and Inclusion

Gartner promotes a workplace that provides opportunities for all to celebrate their individual and collective diversity of experience and thought. Our DEI strategy aligns to three strategic pillars — Hire, Engage and Advance — while applying an equity lens to all that we do. Our priorities in 2022 were to support inclusive experiences for all associates and clients, and to establish Gartner as a destination for talent from traditionally underrepresented groups. Our teams of employees are composed of individuals from different geographies, cultures, religions, ethnicities, races, genders, sexual orientations, abilities and generations, working together to solve problems. As of December 31, 2022, approximately 47% of our employees worldwide identified as female and 24% of employees in the U.S. identified as racially/ethnically diverse. In 2022, we published our inaugural Together as One Report, documenting DEI progress, including continuous year-over year progress in hiring talent from underrepresented groups and increased participation in Employee Resource Groups.

Employee Engagement

Gartner is a growth company and a people business. Our associates have fueled our long track record of global growth and we strive to put our people first. We are intentional about how we bring the best possible talent to meet our client's needs. We attract and recruit a diverse talent pool, offer a wide breadth of learning and career development opportunities, and offer industry-leading rewards and recognition for strong performers. In addition, we are committed to supporting our associates' lives outside work through charitable giving programs, community-building initiatives, and providing generous health and wellness benefits. We assess associate engagement through regular surveys. Key findings and opportunities for improvement are shared with associates and help inform opportunities for improved programming and offerings.

Gartner aims to foster a culture of lifelong learning and development. We help employees unlock their full potential through mechanisms like continuous feedback and individual development plans (IDPs). We have dedicated, job-specific training programs in addition to global programs aimed at growing and advancing effective leaders. Our programs are offered across multiple mediums and platforms – both online through dynamic e-learning, or in person through powerful shared experiences.

For additional information about our ESG strategies, programs and initiatives, please review our Corporate Responsibility Report located on our website at *www.gartner.com*, under the "Corporate Responsibilities" link in the "About" tab. We anticipate releasing our 2022 Corporate Responsibility Report in mid-May of 2023.

Board and Committee Meetings and Annual Meeting Attendance

Our Board held four meetings in 2022. During 2022, all our directors attended at least 75% of the Board and committee meetings held during the periods in which such director served as a director and/or committee member. At each regular quarterly Board and committee meeting, time is set aside for the non-management directors to meet in executive session without management present. Mr. James C. Smith, our non-executive Chairman of the Board, presides over the executive sessions at the Board meetings, and each committee chairperson presides over the executive sessions at their respective committee meetings. Directors are not required, but are invited, to attend the Annual Meeting of Stockholders. In 2022, Mr. Hall and other executive officers of the Company attended the 2022 Annual Meeting of Stockholders.

Committees Generally and Charters

As noted above, our Board has three standing committees: Audit, Compensation and Governance/Nominating, and all committee members have been determined by our Board to be independent under applicable standards. Our Board has

approved a written charter for each standing committee, which is reviewed annually and revised as appropriate. The table below provides information for each Board committee in 2022:

| Name | Audit | Compensation | Governance/Nominating |
|------------------------|-----------------------------|--------------|-----------------------|
| Peter E. Bisson | | | \checkmark |
| Richard J. Bressler | ✓ (Chair) | | |
| Raul E. Cesan | | \checkmark | |
| Karen E. Dykstra | \checkmark | | |
| Diana S. Ferguson | √* | | |
| Anne Sutherland Fuchs | | ✓ (Chair) | \checkmark |
| William O. Grabe | | | √ (Chair) |
| Stephen G. Pagliuca | | | |
| Eileen M. Serra | | \checkmark | |
| James C. Smith | \checkmark | | |
| Meetings Held in 2022: | 5 | 5 | 4 |

* Ms. Ferguson was appointed as a member of the Audit Committee on July 28, 2022. Mr. José M. Gutiérrez was appointed a Director on February 2, 2023.

Audit Committee

| Our Audit Committee serves as an | independent body | to assist in Board | l oversight of: |
|----------------------------------|------------------|--------------------|-----------------|
|----------------------------------|------------------|--------------------|-----------------|

- \checkmark the integrity of the Company's financial statements;
- ✓ the Company's compliance with legal and regulatory requirements;
- ✓ the independent registered public accounting firm's retention, qualifications and independence; and
- ✓ the Company's Risk (including cybersecurity risk), Compliance and Internal Audit functions.

Gartner has a separately designated standing audit committee established in accordance with Section 3(a)(58)(A) of the Exchange Act. Our Board has determined that Mses. Dykstra and Ferguson and Mr. Bressler qualify as audit committee financial experts, as defined by the rules of the Securities and Exchange Commission (the "SEC"), and that all members have the requisite accounting or related financial management expertise and are financially literate as required by the NYSE corporate governance listing standards.

Additionally, the Audit Committee is directly responsible for the appointment, compensation and oversight of our independent registered public accounting firm, KPMG; approves the engagement letter describing the scope of the annual audit; approves fees for audit and non-audit services; provides an open avenue of communication among the independent registered public accounting firm, the Risk and Internal Audit functions, management and the Board; resolves disagreements, if any, between management and the independent registered public accounting firm regarding financial reporting for the purpose of issuing an audit report in connection with our financial statements and our internal control over financial reporting; and prepares the Audit Committee Report required by the SEC and included in this Proxy Statement on page 63 below.

The independent registered public accounting firm reports directly to the Audit Committee. By meeting with the independent registered public accounting firm, the internal auditor, and operating and financial management personnel, the Audit Committee oversees matters relating to accounting standards, policies and practices, any changes thereto and the effects of any changes on our financial statements, financial reporting practices and the quality and adequacy of internal controls. Additionally, our internal audit and compliance functions report directly to the Audit Committee. After each Audit Committee meeting, the Committee meets separately with the CFO, the Chief Compliance Officer, the internal auditor and the independent registered public accounting firm without management present.

The Audit Committee has established procedures for (i) the receipt, retention and treatment of complaints received by the Company regarding accounting, internal accounting controls or auditing matters, and (ii) the confidential, anonymous submission by employees of concerns regarding questionable accounting or auditing matters. A toll-free phone number



Corporate Governance

and web-submission form, in local language, managed by a third party is available for confidential and anonymous submission of concerns relating to accounting, auditing and illegal or unethical matters, as well as alleged violations of law, Gartner's Code of Conduct or any other policies. All submissions to the helpline are reported to the General Counsel and Chief Compliance Officer (or designee, who determines the mode of investigation), the internal auditor and the Audit Committee at each regular meeting. The General counsel, as the Company's Chief Compliance Officer, and his designees provide quarterly reports to the Audit Committee on ethics and compliance matters. The Audit Committee has the power and funding to retain independent counsel and other advisors as it deems necessary to carry out its duties.

Compensation Committee

| Our Compensation Committee has responsibility for: | |
|--|---|
| ~ | administering and approving all elements of compensation for the Chief Executive Officer and other executive officers; |
| ~ | approving, by direct action or through delegation, all equity awards, grants, and related actions under the provisions of our equity plan, and administering the plan; |
| ~ | participating in the evaluation of CEO and other executive officer performance (with the input and oversight of the Governance/Nominating Committee and the Chairman of the Board); |
| \checkmark | approving the peer group used for executive compensation benchmarking purposes; |
| \checkmark | evaluating the independence of all compensation committee advisers; |
| \checkmark | providing oversight in connection with company-wide compensation programs; |
| ~ | approving the form and amount of director compensation in consultation with the Governance/Nominating Committee; and |
| ~ | reviewing the Company's strategies, initiatives and programs related to human capital management. |

The Compensation Committee reviewed and approved the Compensation Discussion and Analysis contained in this Proxy Statement, recommended its inclusion herein (and in our 2022 Annual Report on Form 10-K) and issued the related report to stockholders as required by the SEC (see *Compensation Committee Report* on page 33 below).

Exequity, LLP ("Exequity") was retained by the Compensation Committee to provide information, analyses and advice to the Committee during various stages of 2022 executive compensation planning. Exequity reports directly to the Compensation Committee chair. In the course of conducting its activities, Exequity attended meetings of the Compensation Committee and briefed the Committee on executive compensation trends generally.

The Compensation Committee has assessed the independence of Exequity and has concluded that Exequity is independent and that its retention presents no conflicts of interest either to the Committee or the Company.

Final decisions with respect to determining the amount or form of executive compensation under the Company's executive compensation programs are made by the Compensation Committee alone and may reflect factors and considerations other than the information and advice provided by its consultants. Please refer to the *Compensation Discussion & Analysis* beginning on page 22 for a more detailed discussion of the Compensation Committee's activities with respect to executive compensation.

Compensation Committee Interlocks and Insider Participation. During 2022, no member of the Compensation Committee served as an officer or employee of the Company, was formerly an officer of the Company or had any relationship with the Company required to be disclosed under *Transactions with Related Persons* below. Additionally, during 2022, no executive officer of the Company: (i) served as a member of the compensation committee (or full board in the absence of such a committee) or as a director of another entity, one of whose executive officers served on our Compensation Committee; or (ii) served as a member of the compensation committee (or full board in the absence of such a committee) of another entity, one of whose executive officers served on our Compensation committee (or full board in the absence of such a committee) of another entity, one of whose executive officers served on our Compensation committee (or full board in the absence of such a committee) of another entity, one of whose executive officers served on our Compensation committee (or full board in the absence of such a committee) of another entity, one of whose executive officers served on our Board.

Governance/Nominating Committee

- Our Governance/Nominating Committee (the "Governance Committee") has responsibility for:
- \checkmark the size, composition and organization of our Board;
- ✓ the independence of directors and committee members under applicable standards;
- ✓ our corporate governance policies, including our Board Principles and Practices;
- ✓ the criteria for directors and the selection of nominees for election to the Board;
- ✓ committee assignments;
- ✓ assisting the Compensation Committee in determining the form and amount of director compensation;
- ✓ the performance evaluation of our CEO and management succession planning;
- \checkmark the annual Board and Committee performance evaluations; and
- ✓ oversight and review of our environmental, social and governance priorities and initiatives.

The Governance Committee is responsible for the effectiveness of the Board through its size and composition. The Board assesses its performance, effectiveness, composition, and appropriateness of the qualifications of existing directors, as part of the annual Board evaluation process. The annual evaluation is completed through a questionnaire process that is renewed annually to align with current regulations and best practices. The responses are collected by the General Counsel's office and a summary of the results and comments are provided anonymously to the Governance Committee and full Board for review and consideration. This process promotes our commitment to continuous improvement and ensures our Board is effective.

Our evaluation process also aids in the Board's succession planning by identifying any gaps in our leadership roles on the Board and its committees. The Board values both continuity and fresh perspectives. The Company has added two new directors to the Board in the last three years, Diana Ferguson and Jose Gutiérrez. The Governance Committee has not specified minimum qualifications for candidates it recommends and will consider the qualifications, skills, expertise, qualities, diversity, racial/ethnic background, age, gender, availability and experience of all candidates that are presented for consideration. At the present time, four of our twelve directors are women, and three of our twelve directors identify as racially/ethnically diverse. The Board utilizes a concept of diversity that extends beyond race, gender and national origin to encompass the viewpoints, professional experience and other individual qualities and attributes of candidates that will enable the Board to select candidates who are best able to carry out the Board's responsibilities and complement the mix of talent and experience represented on the Board. Candidates for Board nomination may be brought to the attention of the Governance Committee by current Board members, management, stockholders or other persons. In connection with the addition of Mr. Gutiérrez to the Board, we performed a rigorous search with the assistance of Spencer Stuart, a third-party search firm, and considered a robust and diverse list of candidates. Mr. Gutiérrez was among the candidates identified by Spencer Stuart. All potential new candidates are fully evaluated by the Governance Committee using the criteria described above, and then considered by the entire Board for nomination.

Director Candidates submitted by Stockholders: Stockholders wishing to recommend director candidates for consideration by the Governance Committee may do so by writing to the Chairman of the Governance/Nominating Committee, c/o Corporate Secretary, Gartner, Inc., 56 Top Gallant Road, P.O. Box 10212, Stamford, CT 06904-2212, and indicating the recommended candidate's name, biographical data, professional experience and any other qualifications. In addition, stockholders wishing to propose candidates for election must follow our advance notice provisions. See *Process for Submission of Stockholder Proposals for our 2024 Annual Meeting* on page 71.

Code of Ethics and Code of Conduct

Gartner has adopted a CEO & CFO Code of Ethics which applies to our CEO, CFO, controller and other financial managers, and a Global Code of Conduct, which applies to all Gartner officers, directors and employees, wherever located. Annually, each officer, director and employee affirms compliance with the Global Code of Conduct. See *Proxy and Voting Information—Available Information* below.



PROPOSAL ONE:

ELECTION OF DIRECTORS

Nominees for Election to the Board of Directors

Our Board, acting on recommendation of the Governance Committee, is responsible for presenting for stockholder consideration each year a group of nominees that, taken together, has the experience, qualifications, attributes and skills appropriate and necessary to carry out the duties and responsibilities of, and to function effectively as, the board of directors of Gartner. The Governance Committee regularly reviews the composition of the Board in light of the needs of the Company, its assessment of board and committee performance, and the input of stockholders and other key stakeholders. The Governance Committee looks for certain common characteristics in all nominees, including integrity, strong professional experience and reputation, a record of achievement, constructive and collegial personal attributes and the ability and commitment to devote sufficient time and effort to board service. In addition, the Governance Committee seeks to include on the Board a complementary mix of individuals with diverse backgrounds and skills that will enable the Board as a whole to effectively manage the array of issues it will confront in furtherance of its duties. These individual qualities can include matters such as experience in the technology industry; experience managing and operating large public companies; international operating experience; financial, accounting, executive compensation and capital markets expertise; and leadership skills and experience.

All of the nominees listed below are incumbent directors who have been nominated by the Governance Committee and Board for election and have agreed to serve another term. For additional information about the nominees and their qualifications, please see *General Information about our Board of Directors* on page 2. If any nominee is unable or declines unexpectedly to stand for election as a director at the Annual Meeting, proxies may be voted for a nominee designated by the present Board to fill the vacancy. Each person elected as a director will continue to be a director until the 2024 Annual Meeting of Stockholders or a successor has been elected.

| Peter E. Bisson | William O. Grabe |
|-----------------------|---------------------|
| Richard J. Bressler | José M. Gutiérrez |
| Raul E. Cesan | Eugene A. Hall |
| Karen E. Dykstra | Stephen G. Pagliuca |
| Diana S. Ferguson | Eileen M. Serra |
| Anne Sutherland Fuchs | James C. Smith |

RECOMMENDATION OF OUR BOARD

Our Board unanimously recommends that you vote FOR the election of each of the twelve nominees to our Board of Directors.



EXECUTIVE OFFICERS

General Information About Our Current Executive Officers



Eugene A. Hall

Chief Executive Officer and Director since 2004. Prior to joining Gartner as Chief Executive Officer, Mr. Hall was a senior executive at Automatic Data Processing, Inc., a Fortune 500 global technology and services company, serving most recently as President, Employer Services Major Accounts Division, a provider of human resources and payroll services. Prior to joining ADP in 1998, Mr. Hall spent 16 years at McKinsey & Company, most recently as director.



Kenneth Allard AGE: 52





Executive Vice President, Global Technology Sales since November 2017. In his more than 30 years at Gartner, Mr. Beck has served as Senior Vice President, Americas End User Sales and Managing Vice President. Mr. Beck joined Gartner in 1997 when we acquired Datapro Information Services. He held sales positions at McGraw-Hill earlier in his career.



Alwyn Dawkins AGE: 57 **Executive Vice President, Global Business Sales** since July 2020. Prior to that, he led the Conferences function from 2008 to 2020. Previously at Gartner, he has served as Group Vice President, Asia/Pacific Sales, based in Sydney, Australia, and prior thereto, as Group Vice President, Gartner Events, where he held global responsibility for exhibit and sponsorship sales across the portfolio of Gartner conferences. Prior to joining Gartner in 2002, Mr. Dawkins spent 10 years at Richmond Events, culminating in his role as Executive Vice President responsible for its North American business.



Michael P. Diliberto AGE: 57



Executive Vice President, Global Product Management since November 2020. Ms. Genovese has held various roles at Gartner during her 23-year tenure, including most recently Senior Vice President, Research & Advisory, leading the Marketing & Communications practice. She has also led teams within Gartner's Technology and Service Provider and CIO practices. Prior to joining Gartner, Ms. Genovese served as the Chief Marketing Officer at Mapics, Inc., a global software company, and Worldwide Vice President Marketing for Marcam, Inc., an enterprise resource planning software company. She began her career at IBM and held various positions there over her 12-year tenure.

Executive Vice President, Chief Information Officer since May 2016. Previously, he served as CIO at Priceline, a leader in online travel and related services. Before joining Priceline, he held several senior technology positions at the online division of News Corp, where he was instrumental in establishing an online presence for News Corp brands such as Fox News, Fox Sports, TV Guide and Sky Sports, including launching the first Major League Baseball website. Previously, he held several leadership positions at Prodigy

Services Company, one of the pioneering consumer-focused online services.

Yvonne Genovese AGE: 61



Scott Hensel AGE: 50 **Executive Vice President, Global Services & Delivery** since November 2020. Previously, he served as Executive Vice President, Consulting. Prior to joining Gartner in 2017, he served as President, Terex Services, Parts and Customer Solutions at Terex Corporation, a global manufacturer of lifting and material processing products and services. Previously, he spent 14 years at McKinsey & Company where he was a partner assisting clients in the IT and advanced industries sectors.



Claire Herkes AGE: 48 **Executive Vice President, Conferences** since July 2020. Ms. Herkes joined Gartner in 2005, where she held various roles of increasing leadership responsibility across product management, operations, production and developing emerging markets, most recently as Senior Vice President, Conference Production. Prior to joining Gartner, Ms. Herkes held the position of Senior Account Director at George P. Johnson, an event and experience marketing agency. Ms. Herkes began her career in conferences at The Yankee Group, an independent technology research and consulting firm.



Executive Vice President, Consulting. Mr. Jain joined Gartner in January 2021, where he served as Senior Vice President, Consulting. Prior to joining Gartner, he was Senior Vice President at State Street Corporation, a global financial holding company. Mr. Jain held multiple leadership roles from 2015 to 2021, with responsibility for strategy, growth and technology and operational improvement programs. Previously, Mr. Jain spent 10 years at McKinsey & Company, where he was a partner in their Chicago and Dubai offices.

Akhil Jain AGE: 45





Thomas S. Kim AGE: 52



Robin Kranich AGE: 52



Craig W. Safian AGE: 54



Valentin T. Sribar AGE: 54 **Senior Vice President, General Counsel & Secretary** since April 2023. Before joining Gartner, Mr. Kim was the Chief Legal Officer and Company Secretary of Thomson Reuters Corp., a leading provider of business information services, from August 2019 to April 2023. Prior to that role, he was General Manager, Global Separation Execution from January 2019 to August 2019, Managing Director, China from January 2017 to December 2018, and Thomson Reuter's Chief Compliance Officer and General Counsel, Global Growth and Operations from April 2014 to December 2016. Mr. Kim joined Reuters Group Plc, a predecessor company of Thomson Reuters, in 1999. He began his career practicing law at Baker & McKenzie and Hancock, Rothert & Bunshoft (now Duane Morris) in San Francisco.

Executive Vice President, Chief Human Resources Officer since May 2008. During her more than 28 years at Gartner, she has served as Senior Vice President, End User Programs; Senior Vice President, Research Operations and Business Development; Senior Vice President and General Manager of Gartner Executive Programs; Vice President and Chief of Staff to Gartner's president; and various sales and sales management roles. Prior to joining Gartner, Ms. Kranich was part of the Technology Advancement Group at Marriott International.

Executive Vice President, Chief Financial Officer since June 2014. In his more than 20 years at Gartner, he has served as Group Vice President, Global Finance and Strategy & Business Development from 2007 until his appointment as Chief Financial Officer and previously as Group Vice President, Strategy and Managing Vice President, Financial Planning and Analysis. Prior to joining Gartner, he held finance positions at Headstrong (now part of Genpact) and Bristol-Myers Squibb and was an accountant for Friedman, LLP where he achieved CPA licensure.

Executive Vice President, Research & Advisory since January 2022. Mr. Sribar has held various roles in his more than 30 years at Gartner and Meta Group, which Gartner acquired in 2005. Most recently, Mr. Sribar served as Senior Vice President, CIO & Industries Research Group, where he led our insights strategy for supporting CIOs in critical areas. Prior to the acquisition, Mr. Sribar was responsible for Meta Group's Executive Directions and Industry Services. He also served as general manager of infrastructure, operations, security and customer relationship offerings and ran Meta's Global Networking Strategies service. Prior to joining Meta Group, he was a senior consultant for Ernst & Young.



William James Wartinbee AGE: 49 Senior Vice President, Global Sales Strategy & Operations (GSSO) since December 2020. As head of GSSO, a function he formed and has been evolving since 2020, Mr. Wartinbee leads the effort to improve seller productivity through process design, territory planning, technology, training and analytics. Prior to this role, Mr. Wartinbee was Senior Vice President, Global Talent Acquisition and Workforce Planning from January 2020 to December 2020 and Senior Vice President, Global Talent Acquisition from September 2015 to January 2020. He joined Gartner in 2011 to build our People Analytics function within HR, eventually taking on global leadership for Talent Acquisition and Workforce Planning. Prior to Gartner, he was a management consultant, specializing in sales strategy and execution at both McKinsey & Company and ZS Associates.

COMPENSATION DISCUSSION & ANALYSIS

This Compensation Discussion & Analysis, or "CD&A", describes and explains the Company's compensation philosophy and executive compensation program, as well as compensation awarded to and earned by, the following persons who were Named Executive Officers ("NEOs") in 2022:

| Name | Position |
|-------------------|--|
| Eugene A. Hall | Chief Executive Officer |
| Craig W. Safian | Executive Vice President & Chief Financial Officer |
| Alwyn Dawkins | Executive Vice President, Global Business Sales |
| Scott Hensel | Executive Vice President, Global Services & Delivery |
| Robin Kranich | Executive Vice President & Chief Human Resources Officer |
| | |
| Jules P. Kaufman* | Former Executive Vice President, General Counsel & Secretary |

* Mr. Kaufman stepped down as Executive Vice President, General Counsel & Secretary on September 1, 2022 and his last day of employment with the Company was February 15, 2023.

The CD&A is organized into three sections:

- The *Executive Summary* (beginning on page 22), which highlights the strong year we had in 2022, the importance of our Contract Value (also referred to herein as "CV") metric, our pay-for-performance approach, and our compensation practices, all of which we believe are relevant to stockholders as they consider their votes on Proposal Two (advisory vote on executive compensation, or "Say on Pay")
- The Compensation Setting Process for 2022 (beginning on page 25)
- Other Compensation Policies and Information (beginning on page 31)

The CD&A is followed by the *Compensation Tables and Narrative Disclosures,* which report and describe the compensation and benefit amounts paid to our NEOs in 2022.

EXECUTIVE SUMMARY

2022 – Strong Performance in a Volatile Year

Gartner again delivered strong performance in 2022 despite global uncertainty and volatility. We performed well across our business segments. Contract Value grew 12% on an FX neutral basis. We saw strong performances in revenue, EBITDA¹, and free cash flow² and our operating strength drove stock price appreciation that outpaced the S&P 500 and our proxy peer group.

Research continued to be our largest and most profitable business segment. Research was up 16% year-over-year in revenue on an FX neutral basis. Contract Value, which we believe is our most important business metric, grew 12% in 2022 on an FX neutral basis. Contract Value of Global Technology Sales, or GTS, which serves executives and their teams within IT, grew 10%, while Contract Value of Global Business Sales, or GBS, which services executives and their teams beyond IT, grew an impressive 19%.

Our Conferences business also delivered strong performance in 2022. In the second half of 2022, we pivoted back to inperson for nearly all our conferences and the feedback was excellent. Most in-person conferences were sold out in 2022. Conferences revenue grew 90% in 2022 on an FX neutral basis.

² Free cash flow represents cash provided by operating activities determined in accordance with GAAP less payments for capital expenditures.



¹ In this Proxy Statement, EBITDA refers to adjusted EBITDA, which represents GAAP net income (loss) adjusted for: (i) interest expense, net; (ii) gain on event insurance cancellation claims, as applicable; (iii) tax provision/benefit; (iv) other expense/income, net; (v) stock-based compensation expense; (vi) depreciation, amortization, and accretion; (vii) loss on impairment of lease related assets, net, as applicable; and (viii) acquisition and integration charges and certain other non-recurring items.

Our Consulting business, which is an important extension of our IT Research business, grew 22% in 2022 on an FX neutral basis. We exited the year with strong backlog and pipeline.

Due to a combination of strong top-line growth and continued focus on our operating expenses, we generated significant EBITDA and free cash flow in 2022. EBITDA³ grew 19% year-over-year on an FX neutral basis to almost \$1.5 billion. We generated almost \$1 billion of free cash flow,³ and we returned more than that to stockholders through our stock repurchases.

We accomplished these strong results while also increasing our investment in our people. We grew our team by about 2,900 associates during 2022 and ended the year with the lowest percentage of open positions ever.

Overall, Gartner delivered another strong year of performance in 2022. We believe we are well-prepared as we enter 2023 and are well-positioned to drive growth far into the future.

Contract Value–A Unique Key Performance Metric for Gartner

Contract Value represents the dollar value attributable to all of our subscription-related contracts. It is calculated as the annualized value of contracts in effect at a specific point in time, without regard to the duration of the contract. CV primarily includes research deliverables for which revenue is recognized on a ratable basis and other deliverables (primarily conferences tickets) included with subscription-based research products for which revenue is recognized when the deliverable is utilized.

Unique to Gartner, CV is our **single** most important performance metric. It focuses our executives on driving **short-term** actions that result in **long-term** success for our business and stockholders. We believe that CV growth is our best, most informed and leading indicator of long-term Research revenue growth.

Our Research business comprised 84% of our overall revenue in 2022 (87% in 2021) and is also our highest contribution margin business (74% for both 2022 and 2021). Further, the majority of our Research contracts are multi-year agreements, and our Research enterprise client retention and wallet retention are consistently high. As a result, CV is predictive of revenue *highly likely to recur over a 3 – 5 year period*, and a high CV growth rate translates to high, long-term revenue and profit growth. In addition, many of our clients pay us upfront when they purchase our research subscription services, which drives strong cash flow. For all these reasons, the Board believes that CV growth, which translates to Research revenue growth, is the most important driver of the Company's profit growth.

Accordingly, growing CV drives both *short-term* and *long-term* corporate performance and stockholder value. As such, all Gartner executives and associates are focused on growing CV, ensuring alignment with our stockholder on the long-term success of the Company.

³ Reconciliations for these EBITDA and free cash flow values to the most directly comparable GAAP measures are available on investor.gartner.com.



Key Attributes of our Executive Compensation Program – Pay for Performance

Our executive compensation plan design has successfully motivated senior management to drive outstanding corporate performance since it was first implemented in 2006. It is heavily weighted towards incentive compensation.

Key features of our compensation program are as follows:

- ✓ 100% of executive incentive awards, including annual bonus and equity awards, are performance-based.
- ✓ 70% of executive equity awards, and 100% of executive bonus awards are subject to forfeiture in the event the Company fails to achieve performance objectives established by the Compensation Committee.
- ✓ 93% of the CEO's target total compensation (84% in the case of other NEOs) is in the form of incentive compensation (bonus and equity awards).
- ✓ 85% of our CEO's target total compensation (69% in the case of other NEOs) is in the form of equity awards, with a focus on long-term performance.
- ✓ We use a longer than typical vesting period of 4 years on earned equity awards, with awards subject to increases or decreases in value based upon stock price movement to ensure alignment with stockholders over the long-term.

Our Compensation Best Practices

Our compensation practices motivate our executives to achieve our operating plans and execute our corporate strategy without taking undue risks. These practices, which are consistent with "best practices" trends, include the following:

- ✓ Independent Compensation Consultant. The Compensation Committee retains an independent compensation consultant to review and advise on executive compensation matters.
- *Risk Assessment*. Annually assess the Company's compensation policies to ensure that the features of our program do not encourage undue risk.
- ✓ At Will Executives. All executive officers are "at will" employees and only our CEO has an employment agreement.
- ✓ Performance-based Compensation. High percentage of performance-based pay, with robust performance goals.
- ✓ Cap on Incentive Awards. Incentive compensation awards are capped at two times target.
- ✓ Longer Vesting Compared to Industry. Equity awards vest at 25% per year over four years to encourage retention.
- ✓ Stock Ownership Guidelines. Robust ownership guidelines for directors and executive officers.
- ✓ *Limited Perks*. Benefits provided are consistent with other employees, with exception to the CEO's car allowance, which is provided per his employment agreement.
- ✓ *Clawback Policy*. Clawback policy applicable to all executive incentive compensation (cash bonus and equity awards).
- ✓ Holding Requirements. 50% of net after tax shares from all released equity awards are required to be held by a Director or executive officer until stock ownership guidelines are satisfied.
- ✓ No Single-Trigger on Change in Control. Equity awards vest upon double-trigger, requiring both a change in control and qualifying termination.
- ✓ No Hedging or Pledging. We prohibit our executives from hedging or pledging with respect to company securities.
- ✓ No Excise Tax Gross Ups. We do not provide any tax gross ups for severance benefits provided to our executives.
- ✓ No Equity Awards Issued to Directors or Executive Officers During Closed Trading Windows.

Effect of Stockholder Advisory Vote on Executive Compensation, or Say on Pay

2022 Say on Pay Approval = 94% of votes cast

The Board has resolved to present Say on Pay proposals to stockholders on an annual basis, respecting the sentiment of our stockholders as expressed in 2017. This year we are asking our stockholders once again to indicate their preference



for the frequency of Say on Pay proposals in Proposal Three (advisory vote on the frequency of Say on Pay proposals). As reflected by our Board's recommendation in Proposal Three, the Company is committed to annual Say on Pay proposals. The Company and the Compensation Committee will consider the results of this year's advisory Say on Pay proposal in future executive compensation planning activities. Over the past several years, stockholders have been consistent in their strong support of our executive compensation program. We also engage our stockholders from time to time to solicit their feedback on executive compensation and corporate governance matters. As such, no changes were made to the core structure of our compensation program as a result of the 2022 Say on Pay vote.

COMPENSATION SETTING PROCESS FOR 2022

This section explains the objectives of the Company's compensation policies; what the compensation program is designed to reward; each element of compensation and why the Company chooses to pay each element; how the Company determines the amount (and, where applicable, the formula) for each element of pay; and how each compensation element and the Company's decisions regarding that element fit into the Company's overall compensation objectives and affect decisions regarding other elements.

The Objectives of the Company's Compensation Policies

| The objectives of our compensation policies are threefold: | | | | | |
|--|--|--|--|--|--|
| To attract, motivate and retain highly talented, creative and entrepreneurial individuals by paying market-based compensation. | | | | | |
| > To motivate our executives to maximize the performance of our Company through pay-for-performance | | | | | |

- compensation components based on the achievement of corporate performance targets that are aggressive, but attainable, given economic conditions.
- > To ensure that, our compensation structure and levels are reasonable from a stockholder perspective.

What the Compensation Program Is Designed to Reward

Our guiding philosophy is to provide a significant portion of executive compensation linked to corporate performance, thereby ensuring alignment and focus on Gartner's performance. In addition, we believe that the design of the total compensation package must be competitive with the marketplace from which we hire our executive talent in order to achieve our objectives and attract and retain individuals who are critical to our long-term success. Our talent segment continues to be very competitive.

Our compensation program for executive officers is designed to compensate individuals for achieving and exceeding corporate performance objectives collectively. We believe this type of compensation encourages outstanding team performance (not simply individual performance), which builds stockholder value.

Both short-term and long-term incentive compensation is earned by executives only upon the achievement of certain measurable performance objectives that are deemed by the Compensation Committee and management to be critical to the Company's short-term and long-term success. The amount of compensation ultimately earned will increase or decrease depending upon Company performance and the underlying price of our Common Stock (in the case of long-term equity-based incentive compensation).

Principal Compensation Elements and Objectives

To achieve the objectives noted above, our executive compensation program consists of three principal elements:

| Base Salary | > > | Pay competitive salaries to attract and retain the executive talent necessary to develop and implement our corporate strategy and business plan. Reflect responsibilities of the position, experience of the executive and the marketplace in which we compete for talent. |
|---|--------|---|
| Short-Term Incentive Compensation (cash bonuses) | ≻ | Motivate executives to generate outstanding performance and achieve or exceed annual operating plan. |
| | ≻ | Align compensation with results. |
| Long-Term Incentive Compensation (equity awards) | ≻ | Ensure rewards are commensurate with long-term performance and promote retention. |
| | ≻ | Align executive rewards with long-term stock price appreciation. |
| | ≻ | Facilitate the accumulation of Gartner shares by executives, thereby enhancing ownership and ensuring greater alignment with stockholders. |

How the Company Determines Executive Compensation

In General

The Compensation Committee established performance objectives for short-term (bonus) and long-term (equity) incentive awards at levels that it believed would motivate performance and be adequately challenging. The target performance objectives were intended to drive the level of performance necessary to enable the Company to achieve its operating plan for 2022.

The Compensation Committee believes that using a one-year performance period for our long-term incentive awards helps accelerate growth and sustain performance. If we have a strong year, the goals for the following year are established on top of the high bar that was already set. If we had a three-year performance period and the Company overachieved in the first year, the bar would be set lower in years 2 and 3 and might demotivate our executives. A three-year performance period may also be less aggressive if business cycle risks are factored into long-term goals, while a one-year performance period allows us more readily to factor in changes in market conditions, including, for example, an unexpected shift in the economy resulting from a pandemic. In addition, our one-year performance period, based on CV, already considers multi-year revenue that is likely to occur.

The short-term and long-term incentive objectives provide executives with an opportunity to increase their total compensation package based upon the over-achievement of Company performance; similarly, in the case of under-achievement of Company performance, the value of incentive awards will fall below their target value, decreasing the total compensation opportunity. In addition, we assign a greater weighting to long-term awards than short-term awards in order to promote long-term decision-making to deliver top corporate performance, align management to stockholder interests and retain executives. We believe that long-term equity-based awards with vesting terms that are based on the achievement of pre-set financial targets and additional time-vesting serve as a strong retention incentive.

Determining Awards

Salary, short-term and long-term incentive compensation levels for executive officers (other than the CEO) are recommended by the CEO and are subject to approval by the Compensation Committee. In formulating his recommendation to the Compensation Committee, the CEO undertakes a performance review of these executives and considers input from human resources personnel at the Company, as well as benchmarking data from the compensation consultant and external market data (discussed below).

Salary, short-term and long-term incentive compensation levels for the CEO are established by the Compensation Committee within the parameters of Mr. Hall's employment agreement with the Company. In making its determination with respect to Mr. Hall's compensation, the Compensation Committee evaluates his performance in conjunction with the Governance Committee and after soliciting additional input from the Chairman of the Board and other directors; considers input from the Committee's compensation consultant; and reviews benchmarking data pertaining to CEO compensation practices at our peer companies and general trends. See *Certain Employment Agreements with Executive Officers – Mr. Hall - Employment Agreement* below for a detailed discussion of Mr. Hall's agreement.



Benchmarking and Peer Group

Executive compensation planning for 2022 began mid-year in 2021. The Compensation Committee approved the peer group of companies to be used for executive compensation benchmarking purposes and other relevant analyses (the "Peer Group") for pay decisions effective for 2022.

The Compensation Committee reviews the Peer Group annually to ensure comparability based on Gartner's operating characteristics, labor market relevance and revenue scope. In 2021, following a review of the Peer Group, the Compensation Committee approved modest adjustments to the Peer Group including the elimination of two companies and the addition of three new companies to better reflect Gartner's size and operating characteristics. The revised Peer Group includes 20 publicly-traded companies that are similar to Gartner in terms of revenues, business model, and with whom Gartner competes for executive talent. At the time of the analysis, Gartner's revenue ranked at the 57th percentile relative to the Peer Group. The 2021 Peer Group serves as the basis of the executive benchmarking and 2022 target total compensation adjustments.

The Peer Group companies included:

| Adobe Inc. | Akamai Technologies, Inc.* | Aon plc | Autodesk, Inc. | Cadence Design System |
|---|-----------------------------------|------------------------------|--|--------------------------|
| Citrix Systems, Inc.** | Equifax Inc. | IHS Markit Ltd.** | Intuit Inc. | Moody's Corporation |
| Nielsen Holdings plc | ServiceNow, Inc. | Splunk Inc.* | SS&C Technologies Holdings, Inc. | Synopsys Inc. |
| The Interpublic Group Companies, Inc. | Thomson Reuters Corporation | Verisk Analytics, Inc. | VMWare, Inc. | Workday, Inc.* |

Salesforce, Inc. was eliminated from the Peer Group and Nuance Communication was acquired.

*New peer company added.

**For 2023, Citrix Systems, Inc. and IHS Markit Ltd. have been dropped due to acquisitions in 2022.

Our Compensation Committee commissioned Exequity, its independent compensation consultant, to perform a competitive analysis of our executive compensation practices relative to the Peer Group, the primary reference, and secondarily to survey data. Exequity's findings were considered by the Compensation Committee and by management for 2022 executive compensation planning. The compensation study utilized market data from Aon/Radford's Total Compensation Measurement database.

The Compensation Committee does not target NEO's pay to a specified percentile relative to the Peer Group, but rather reviews Peer Group market data at the 25th, 50th and 75th percentile for each element of compensation, including Base Salary, Target Total Cash (Base Salary plus Target Bonus) and Target Total Compensation (Target Total Cash plus long-



Compensation Discussion & Analysis

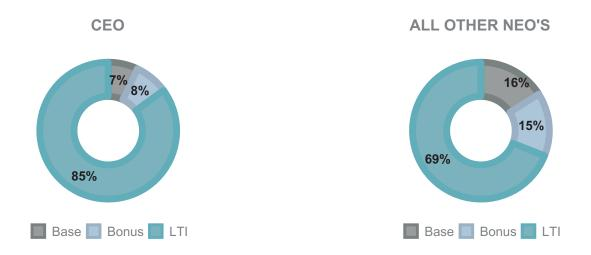
term incentives). Individual total target compensation may be higher or lower than the 50th percentile based on a number of factors, including experience and tenure, retention and succession planning considerations. In addition to the compensation benchmarking, the Compensation Committee considers Company and individual performance and internal equity in evaluating and determining executive compensation recommendations.

In addition, the Compensation Committee annually reviews an analysis conducted by Exequity that evaluates the connection between Gartner's NEO pay and Company performance as measured by Total Shareholder Return and Shareholder Value. The analysis considers both 1-year and 3-year pay and performance for Gartner relative to the Peer Group. The findings indicated that pay realized by Gartner's NEOs are aligned with Company performance.

Executive Compensation Elements Generally

Pay Mix

The following charts illustrate the relative mix of target compensation elements for the NEOs in 2022. Long-term incentive compensation consists of stock-settled stock appreciation rights ("SARs") and performance-based restricted stock units ("PSUs"), and represents a large majority of compensation provided to our NEOs (85% to the CEO and 69% to all other NEOs). We weight compensation more heavily towards long-term incentives because it contributes to the delivery of top performance over the long-term and the retention of employees more than any other element of compensation.



Base Salary

We set base salaries of executive officers when they join the Company or are promoted to an executive role, by evaluating the responsibilities of the position, the experience of the individual (both previously and in-role at Gartner) and the marketplace in which we compete for executive talent. In addition, where possible, we consider salary information for comparable positions from our Peer Group or other available market data sources. In determining whether to award salary merit increases, we consider published projected U.S. salary increase data for the technology industry and general market, as well as available world-wide salary increase data. Mr. Hall's base salary is established each year by the Compensation Committee after completion of Mr. Hall's performance evaluation for the preceding year. The following table sets forth the 2021 and 2022 base salary of each NEO and the corresponding year-over-year percentage increase:

| NEO | 2021 Base Salary (\$) | 2022 Base Salary (\$)(1) | Percentage Increase |
|------------------|-----------------------|--------------------------|---------------------|
| Eugene A. Hall | 935,443 | 935,443 | 0.0% |
| Craig W. Safian | 630,000 | 648,900 | 3.0% |
| Alwyn Dawkins | 520,000 | 535,600 | 3.0% |
| Scott Hensel | 510,000 | 525,300 | 3.0% |
| Robin Kranich | 520,000 | 535,600 | 3.0% |
| Jules P. Kaufman | 520,000 | 535,600 | 3.0% |

(1) Effective as of April 1, 2022.

Short-Term Incentive Compensation (Cash Bonuses)

All annual bonuses to executive officers are granted pursuant to Gartner's Executive Performance Bonus Plan. The plan is designed to motivate executive officers to achieve goals relating to the performance of Gartner, its subsidiaries or business units, or other objectively determinable goals, and to reward them when those objectives are satisfied. We believe that the relationship between proven performance and the amount of short-term incentive compensation paid promotes, among executives, decision-making that increases stockholder value and promotes Gartner's success.

Bonus targets for all NEOs, including Mr. Hall, were based solely upon achievement of 2022 company-wide financial performance objectives (with no individual performance component). The financial objectives and weightings used for 2022 executive officer bonuses were:

- Earnings Before Interest, Taxes, Depreciation and Amortization (EBITDA), which measures overall profitability from business operations (weighted 50%), on a foreign exchange neutral basis, and
- **Revenue**, which measures our ability to generate revenue growth on an annual basis (weighted 50%), on a foreign exchange neutral basis.

For 2022, each NEO was assigned a bonus target that was expressed as a percentage of salary, which varied from 90% to 120% of salary depending upon the executive's level of responsibility and in a majority of the cases was 5% greater than the previous year. Our NEOs' 2022 annual bonus targets as a percentage of base salary were 120% for Mr. Hall; and 90% for each of Messrs. Safian, Dawkins, Hensel and Kaufman and Ms. Kranich. The maximum payout for the 2022 bonus was 200% of target if the maximum level of EBITDA and Revenue were achieved; the threshold payout was \$0 if minimum levels were not achieved; if EBITDA and Revenue levels are achieved between threshold and target or target and maximum, interpolation is used to determine the payout of the bonus. The following table sets forth the threshold, target and maximum payout amounts for each NEO:

| NEO | Threshold (\$) | Target (\$) | Maximum (\$) |
|------------------|----------------|-------------|--------------|
| Eugene A. Hall | 0 | 1,122,531 | 2,245,062 |
| Craig W. Safian | 0 | 584,010 | 1,168,020 |
| Alwyn Dawkins | 0 | 482,040 | 964,080 |
| Scott Hensel | 0 | 472,770 | 945,540 |
| Robin Kranich | 0 | 482,040 | 964,080 |
| | | | |
| Jules P. Kaufman | 0 | 482,040 | 964,080 |

The chart below describes the performance metrics applicable to our 2022 short–term incentive compensation plan. In February 2023, the Compensation Committee certified that the results for each performance metric under the bonus plan as follows:

| 2022 Performance Objective/ Weight | < Minimum (0%) | Target (100%) | =/> Maximum (200%) | Actual Results |
|---------------------------------------|-------------------|------------------|-----------------------|-----------------|
| 2022 EBITDA/50% | \$700 million | \$1,034 million | \$1,195 million | \$1,508 million |
| 2022 Revenue/50% | \$4,213 million | \$5,171 million | \$5,350 million | \$5,605 million |

For both the EBITDA and Revenue components, the results above translated to a payout percentage of 200%. Based on these results, the Compensation Committee determined that earned bonuses for each NEO were 200% of target bonus amounts, except that, in accordance with Mr. Kaufman's separation agreement, he received a payment based on his prorated target bonus in the amount of \$356,360. These payments were made in February 2023. See *Summary Compensation Table – Non-Equity Incentive Plan Compensation* for the cash bonuses earned by our NEOs in 2022 based on performance and their respective bonus targets.

Compensation Discussion & Analysis

Long-Term Incentive Compensation (Equity Awards)

Promoting stock ownership is a key element of our compensation program philosophy. Stock-based incentive compensation ensures focus on value creation, promotes retention and aligns management with stockholder interests. We have evaluated different types of long-term incentives based on their motivational value, cost to the Company and appropriate share utilization under our stockholder-approved 2014 Long-Term Incentive Plan (the "2014 Plan") and have determined that SARs and PSUs create the right balance of motivation, retention and alignment with stockholders and share utilization.

SARs permit executives to realize value based on an increase in the Company's stock price over time, promoting alignment with stockholders. SAR value can be realized only after the SAR vests. Our SARs are stock-settled with a seven-year exercise term. When the SAR is exercised, the executive receives shares of our Common Stock equal in value to the aggregate appreciation in the price of our Common Stock from the date of grant to the exercise date for all SARs exercised. Therefore, SARs only have value to the extent the price of our Common Stock exceeds the grant price of the SAR. In this way, SARs motivate our executives to increase stockholder value and thus align their interests with those of our stockholders.

PSUs offer executives the opportunity to receive our Common Stock contingent on the achievement of performance goals and continued service over the vesting period. PSU recipients are eligible to earn a target number of restricted stock units only if stipulated one-year performance goals are achieved during the year of grant. The amount of units earned can increase if the Company over-performs (up to 200% of their target number of units) or decrease (including resulting in no award of units) if the Company under-performs. Following the Compensation Committee's assessment of the Company's performance, the vesting of the units earned will remain subject to the recipient's continued service through each of the first four anniversaries of the award grant date. PSUs encourage executives to increase stockholder value while promoting executive retention over the long-term. Earned shares have value even if our Common Stock price does not increase, which is not the case with SARs.

The value of long-term incentive awards granted to executives each year is based on several factors, including external market practices, the Company's financial performance, the value of awards granted in prior years, succession considerations and individual performance. For 2022, the Compensation Committee increased the target value of the LTI awards for NEOs from last year based on consideration of these factors. The CEO's target LTI award increased by 12.0%, Mr. Safian's target LTI award increased by 10.9% and Messrs. Dawkins, Hensel and Kaufman and Ms. Kranich's target LTI awards increased by 11.4%.

Consistent with weightings in prior years, when the compensation program was established in early 2022, 30% of each executive's long-term incentive compensation award value was granted in SARs and 70% was granted in PSUs. PSUs deliver value utilizing fewer shares than SARs since the executive can earn the full share rather than just the appreciation in value over the grant price. Additionally, the cost efficiency of PSUs enhances the Company's ability to conservatively utilize the 2014 Plan share pool and ensure alignment between pay and Company performance, which is why we conveyed a larger portion of the 2022 overall long-term incentive compensation value in PSUs rather than in SARs. For purposes of determining the number of SARs awarded, the allocated SAR award value is divided by the Black-Scholes-Merton valuation on the date of grant using assumptions appropriate on that date. For purposes of determining the target number of PSUs awarded, the allocated target PSU award value is divided by the closing price of our Common Stock on the date of grant as reported by the New York Stock Exchange.

All SARs and PSUs vest 25% per year commencing one year from grant date and on each anniversary thereof, subject to continued service on the applicable vesting date. We believe that this vesting schedule effectively focuses our executives on delivering long-term value growth for our stockholders and drives retention. The maximum payout for the 2022 PSUs was 200% of target if the maximum level of CV was achieved; the PSUs are subject to forfeiture if minimum levels of performance are not achieved.

The chart below describes the performance metrics applicable to the PSU portion of our 2022 long-term incentive compensation element measured on a foreign exchange neutral basis. When adopting the performance metrics, the Compensation Committee expressly reserved the authority to adjust the performance goals as it determined to be

necessary or appropriate to reflect and be consistent with the actual or expected effect of any merger, acquisition and divestiture activity. In February 2023, the Compensation Committee certified the result as follows:

| 2022 Performance Objective/Weight | < Minimum (0%) (1) | Target (100%) (1) | =/> Maximum (200%) (1) | Actual (measured at 12/31/22) | Actual Growth YOY (2) |
|--------------------------------------|-----------------------|----------------------|------------------------------|-------------------------------------|-----------------------------|
| Contract Value/100% | \$3,736 million | \$4,608 million | \$4,815 million | \$4,660 million | 12.3% |

- (1) The performance goals were adjusted by the Compensation Committee to reflect the effect of the Company exiting its business in Russia (the "Russia Exit").
- (2) The growth rate is adjusted for the effect of the Russia Exit.

Actual CV certified by the Compensation Committee in early 2023 was \$4,660 million, exceeding the target amount. Based on this, the Compensation Committee determined that 131.5% of the target number of PSUs was earned based on the established performance goals, with 25% of the earned awards vested on the first anniversary of the grant date, except that, in accordance with Mr. Kaufman's separation agreement, his PSU award vested at target and was subject to a proration equal to 8/12ths based on his active employment in the year. See *Grants of Plan-Based Awards Table – Possible Payouts Under Equity Incentive Plan Awards* and accompanying footnotes below for the actual number of SARs and PSUs awarded to our NEOs.

Additional Compensation Elements

We maintain a non-qualified deferred compensation plan for our highly compensated employees, including our executive officers, to assist eligible participants with retirement and tax planning by allowing them to defer compensation in excess of amounts permitted to be deferred under our 401(k) plan. The non-qualified deferred compensation plan allows eligible participants to defer up to 50% of base salary and/or 100% of bonus to a future period. In addition, as a further inducement to participate in this plan, the Company presently matches contributions by executive officers, subject to certain limits. For more information concerning this plan, see *Non-Qualified Deferred Compensation Table* and accompanying narrative and footnotes below.

In order to further achieve our objective of providing a competitive compensation package with greater retention value, we provide various other benefits to our executive officers that are typically available to, and expected by, persons in senior business roles. Our basic executive perquisites program includes 35 days paid time off (PTO) annually, severance and change in control benefits (discussed below) and relocation services where necessary due to a promotion. Our executive officers are also entitled to participate in other benefits programs that are available to all U.S. associates, including our employee stock purchase plan and our healthcare plans, as well as receive 401(k) match. Mr. Hall's perquisites, severance and change in control benefits are governed by his employment agreement with the Company, which is discussed in detail below under *Certain Employment Agreements with Executive Officers – Mr. Hall - Employment Agreement.* For more information concerning perquisites, see *Other Compensation Table* and accompanying footnotes below. For more information concerning payments to Mr. Kaufman in connection with his separation, see *Certain Employment Agreements with Executive Officers – Mr. Kaufman - Separation Agreement.*

OTHER COMPENSATION POLICIES AND INFORMATION

Executive Stock Ownership and Holding Period Guidelines

In order to align management and stockholder interests, the Company has adopted stock ownership guidelines for our executive officers as follows: the CEO is required to hold shares of Common Stock with a value at least equal to six (6) times his base salary, and all other executive officers are required to hold shares of Common Stock with a value at least equal to six equal to three (3) times their base salary. For purposes of computing the required holdings, shares directly held, as well as vested and unvested restricted stock units and earned PSUs are counted, but not options or SARs.

Additionally, the Company imposes a holding period requirement on our executive officers. If an executive officer of the Company is not in compliance with the stock ownership guidelines, the executive is required to maintain ownership of at least 50% of the net after-tax shares of Common Stock acquired from the Company pursuant to all equity-based awards



received from the Company, until such individual's stock ownership requirement is met. At December 31, 2022, all the NEOs were in compliance with these guidelines.

Clawback Policy

The Company has adopted a clawback policy which provides that the Board (or a committee thereof) may seek recoupment on behalf of the Company from a current or former executive officer of the Company who engages in fraud, omission or intentional misconduct that results in a required restatement of any financial reporting under the securities or other laws, and that the cash-based or equity-based incentive compensation paid to the officer exceeds the amount that should have been paid based upon the corrected accounting restatement, resulting in an excess payment. Recoupment includes the reimbursement of any cash-based incentive compensation (bonuses) paid to the executive, cancellation of vested and unvested incentive-based equity awards and reimbursement of any gains realized on the sale of released stock unit awards and the exercise of stock options or stock appreciation rights and subsequent sale of underlying shares. The Company intends to timely adopt a clawback policy consistent with the requirements of the final New York Stock Exchange listing standards implementing Exchange Act Rule 10D-1.

Hedging and Pledging Policies

The Company's Insider Trading Policy prohibits all directors, executive officers and other employees from engaging in any short selling, hedging and/or pledging transactions with respect to Company securities.

Accounting and Tax Impact

Section 162(m) of the Internal Revenue Code generally prohibits the Company from claiming a deduction on its federal income tax return for compensation in excess of \$1,000,000 paid in a given fiscal year to certain current and former executive officers. While the Compensation Committee carefully considers the cost to the Company of maintaining the deductibility of all compensation, it also desires the flexibility to reward executive officers in a manner that enhances the Company's ability to attract and retain individuals, as well as to create longer term value for stockholders. Thus, income tax deductibility is only one of several factors the Compensation Committee considers in making decisions regarding the Company's executive compensation program.

COMPENSATION COMMITTEE REPORT

The Compensation Committee of the Board of Directors of Gartner, Inc. has reviewed and discussed the Compensation Discussion and Analysis required by Item 402(b) of Regulation S-K with management. Based upon this review and discussion, the Compensation Committee recommended to the Board of Directors that the Compensation Discussion and Analysis be included in the Company's Annual Report on Form 10-K for the year ended December 31, 2022 and the Company's proxy statement for the 2023 Annual Meeting of Stockholders.

Compensation Committee of the Board of Directors

Anne Sutherland Fuchs Raul E. Cesan Eileen M. Serra

COMPENSATION TABLES AND NARRATIVE DISCLOSURES

All compensation data contained in this Proxy Statement is stated in U.S. Dollars.

Summary Compensation Table

This table describes compensation of our NEOs in the years indicated. As you can see from the table and consistent with our compensation philosophy discussed above, long-term incentive compensation in the form of equity awards comprises a significant portion of total compensation.

| Name and Principal Position | Year | Base Salary (\$) (1) | Stock Awards (\$) (2) | Option Awards (\$) (2) | Non-Equity Incentive Plan Compensation (\$) (1) (3) | All Other Compensation (\$) (4) | Total (\$) |
|---|------|----------------------------|-----------------------------|------------------------------|--|---------------------------------------|---------------|
| Eugene A. Hall, | 2022 | 935,443 | 8,472,416 | 3,631,046 | 2,245,063 | 168,170 | 15,452,138 |
| Chief Executive Officer | 2021 | 928,631 | 7,564,661 | 3,241,991 | 2,245,063 | 115,822 | 14,096,168 |
| | 2020 | 908,197 | 7,273,710 | 3,117,322 | 1,192,009 | 103,867 | 12,595,105 |
| Craig W. Safian, | 2022 | 644,175 | 2,434,104 | 1,043,128 | 1,168,020 | 69,079 | 5,358,506 |
| EVP, Chief Financial Officer | 2021 | 622,500 | 2,195,137 | 940,770 | 1,071,000 | 50,400 | 4,879,807 |
| | 2020 | 600,000 | 2,090,592 | 896,007 | 637,500 | 43,543 | 4,267,642 |
| Alwyn Dawkins, | 2022 | 531,700 | 1,475,729 | 632,448 | 964,080 | 61,012 | 3,664,969 |
| EVP, Global Business Sales | 2021 | 513,750 | 1,324,814 | 567,764 | 884,000 | 42,612 | 3,332,940 |
| | 2020 | 495,000 | 1,261,639 | 540,740 | 525,938 | 37,787 | 2,861,103 |
| Scott Hensel, EVP, Global Services & Delivery | 2022 | 521,475 | 1,475,729 | 632,448 | 945,540 | 59,657 | 3,634,849 |
| Robin Kranich, | 2022 | 531,700 | 1,475,729 | 632,448 | 964,080 | 61,464 | 3,665,421 |
| EVP, Chief Human Resources Officer | 2021 | 513,750 | 1,324,814 | 567,764 | 884,000 | 41,588 | 3,331,916 |
| | 2020 | 495,000 | 1,261,639 | 540,740 | 525,938 | 35,923 | 2,859,239 |
| Jules P. Kaufman, | 2022 | 531,700 | 1,475,729 | 632,448 | 0 | 1,001,465 | 3,641,343 |
| Former EVP, General Counsel & Secretary | 2021 | 517,500 | 1,324,814 | 567,764 | 884,000 | 41,100 | 3,335,178 |
| | 2020 | 510,000 | 1,249,911 | 535,711 | 510,000 | 36,035 | 2,841,657 |

- (1) All NEOs elected to defer a portion of their 2022 salary and/or 2022 bonus under the Company's Non-Qualified Deferred Compensation Plan. Amounts reported include the 2022 deferred portion, and does not include amounts, if any, released in 2022 from prior years' deferrals. See *Non-Qualified Deferred Compensation Table* below.
- (2) Represents the aggregate grant date fair value computed in accordance with FASB ASC Topic 718 of performancebased restricted stock units, or PSUs (Stock Awards), and stock-settled stock appreciation rights, or SARs (Option Awards), granted to the NEOs. The value reported for the 2022 PSU awards in the Stock Awards column is based upon the probable outcome of the performance objective as of the grant date, which is consistent with the grant date estimate of the aggregate compensation cost to be recognized over the service period, excluding the effect of forfeitures, for the target grant date award value. The grant date fair value of all 2022 PSUs, assuming attainment of the highest level of the performance conditions, which is capped at 200% of target, is as follows: \$16,944,832 (Mr. Hall); \$4,868,208 (Mr. Safian); \$2,951,458 (Messrs. Dawkins, Hensel, and Kaufman and Ms. Kranich). All equity grants are subject to forfeiture. See footnote (2) to *Grants of Plan-Based Awards Table* below for additional information. See also Note 10 – Stock-Based Compensation - in the Notes to Consolidated Financial Statements contained in our Annual Report on Form 10-K for the year ended December 31, 2022 for additional information about the assumptions made in determining these values.
- (3) For 2022, represents performance-based cash bonuses earned on December 31st and paid in February 2023. See footnote (1) to *Grants of Plan-Based Awards Table* below for additional information. For Mr. Kaufman, pursuant to his separation agreement, he received a payment based on his pro-rated target bonus in the amount of \$356,360, which is reported under the column All Other Compensation. See also footnote (3) to Other Compensation Table below.

(4) See Other Compensation Table below for additional information.

Other Compensation Table

This table describes each component of the All Other Compensation column in the Summary Compensation Table for 2022.

| Name | Company Match Under Defined Contribution Plans (\$) (1) | Company Match Under Non-qualified Deferred Compensation Plan (\$) (2) | Other (\$) (3) | Total (\$) |
|------------------|---|---|-------------------|---------------|
| Eugene A. Hall | 7,200 | 120,020 | 40,950 | 168,170 |
| Craig W. Safian | 7,200 | 61,407 | 472 | 69,079 |
| Alwyn Dawkins | 7,200 | 49,428 | 4,384 | 61,012 |
| Scott Hensel | 7,200 | 48,339 | 4,118 | 59,657 |
| Robin Kranich | 7,200 | 49,428 | 4,836 | 61,464 |
| Jules P. Kaufman | 7,200 | 49,428 | 944,837 | 1,001,465 |

- (1) Represents the Company's 4% matching contribution to the NEO's 401(k) account (subject to limitations).
- (2) Represents the Company's matching contribution to the NEO's contributions to our Non-Qualified Deferred Compensation Table below for additional information.
- (3) Includes the perquisites and benefits specified below.

For Mr. Hall, includes a car allowance of \$35,251 per the terms of his employment agreement.

For Messrs. Hall, Dawkins and Hensel, and Ms. Kranich, received a tax gross-up payment of \$1,690 that the Company paid to each of them on an after-tax basis for the income imputed due to their guest's trip to the Company's Winner's Circle, which is a reward event for the Company's top sales associates.

For Mr. Kaufman, pursuant to his separation agreement, (i) 52 weeks of salary continuation of his base salary totaling \$535,600 (less applicable taxes and withholdings), (ii) a payment based on his pro-rated target bonus in the amount of \$356,360, (iii) \$678 for reimbursement of COBRA expenses related to continued election of dental coverage, and (iv) \$51,500 for his accrued but unused vacation days.

Grants of Plan-Based Awards Table

This table provides information about awards made to our NEOs in 2022 pursuant to non-equity incentive plans (our short-term incentive cash bonus program) and equity incentive plans (performance restricted stock units (PSUs), and stock appreciation rights (SARs) awards comprising long-term incentive compensation under our 2014 Plan).

| | | Estimated Future Payouts Under Non-Equity Incentive Plan Awards (1) | | | Estimated I | Future Payouts Incentive P | s Under Equity Ian Awards (2) | All other option awards: Number of securities underlying | Exercise or Base Price of Option | Grant Date Fair Value of Stock and Option |
|------------------|---------------|---|----------------|-----------------|------------------|-------------------------------|----------------------------------|---|---|--|
| Name | Grant Date | Threshold (\$) | Target (\$) | Maximum (\$) | Threshold (#) | Target (#PSU's) | Maximum (#PSU's) | options (#SAR's) (2) | Awards (\$) (3) | Awards (\$) (4) |
| Eugene A. Hall | 2/9/22 | _ | _ | — | 0 | 27,971 | 55,942 | — | — | 8,472,416 |
| | 2/9/22 | _ | _ | — | _ | _ | _ | 39,230 | 302.90 | 3,631,046 |
| | | 0 | 1,122,531 | 2,245,062 | _ | _ | _ | _ | _ | _ |
| Craig W. Safian | 2/9/22 | _ | _ | _ | 0 | 8,036 | 16,072 | _ | _ | 2,434,104 |
| | 2/9/22 | _ | _ | _ | _ | _ | _ | 11,270 | 302.90 | 1,043,128 |
| | | 0 | 584,010 | 1,168,020 | _ | _ | _ | _ | _ | _ |
| Alwyn Dawkins | 2/9/22 | _ | _ | — | 0 | 4,872 | 9,744 | — | _ | 1,475,729 |
| | 2/9/22 | _ | _ | — | | _ | _ | 6,833 | 302.90 | 632,448 |
| | | 0 | 482,040 | 964,080 | _ | _ | _ | _ | _ | _ |
| Scott Hensel | 2/9/22 | _ | _ | _ | 0 | 4,872 | 9,744 | _ | _ | 1,475,729.00 |
| | 2/9/22 | _ | _ | _ | _ | _ | | 6,833 | 302.90 | 632,448.00 |
| | | 0 | 472,770 | 945,540 | _ | _ | _ | _ | _ | _ |
| Robin Kranich | 2/9/22 | _ | _ | _ | 0 | 4,872 | 9,744 | _ | _ | 1,475,729 |
| | 2/9/22 | _ | _ | _ | _ | _ | _ | 6,833 | 302.90 | 632,448 |
| | | 0 | 482,040 | 964,080 | _ | _ | _ | _ | _ | _ |
| Jules P. Kaufman | | | | | | | | | | |
| Jules F. Naumlan | 2/9/22 | _ | _ | _ | 0 | 4,872 | 3,248 | - | — | 1,475,729 |
| | 2/9/22 | — | _ | _ | — | _ | _ | 6,833 | 302.90 | 632,448 |
| | | 0 | 482,040 | 964,080 | _ | _ | _ | _ | _ | _ |

- (1) Represents cash bonuses that could have been earned in 2022 based solely upon achievement of specified financial performance objectives for 2022 and ranging from 0% (threshold) to 200% (maximum) of target (100%). Bonus targets (expressed as a percentage of base salary) were 120% for Mr. Hall, and 90% for each of Messrs. Safian, Dawkins, Hensel and Kaufman and Ms. Kranich. Performance bonuses earned in 2022 for Messrs. Hall, Safian, Dawkins and Hensel, and Ms. Kranich and paid in February 2023 were adjusted to 200% of their target bonus. Pursuant to his separation agreement, Mr. Kaufman received a payment based on his pro-rated target bonus in the amount of \$356,360. The cash bonuses are reported under Non-Equity Incentive Plan Compensation in the Summary Compensation Table, and Mr. Kaufman's payment is reported under All Other Compensation in the Summary Compensation Table. See Short-Term Incentive Compensation (Cash Bonuses) in the CD&A for additional information.
- (2) Represents the number of PSUs and SARs awarded to the NEOs on February 9, 2022. The target number of PSUs (100%) for the annual PSU award was subject to adjustment ranging from 0% (threshold) to 200% (maximum) based solely upon achievement of an associated financial performance objective, and, except for Mr. Kaufman, was adjusted to 131.5% of target in February 2023. The adjusted number of such PSUs awarded was: Mr. Hall 36,781; Mr. Safian 10,567; Messrs. Dawkins and Hensel and Ms. Kranich 6,406. The final number of PSUs awarded to Mr. Kaufman was 3,248 pursuant to his separation agreement. All PSUs and SARs vest 25% per year commencing one year from grant, subject to continued employment on the vesting date except in the case of death, disability and retirement. See *Long-Term Incentive Compensation (Equity Awards)* in the CD&A for additional information.
- (3) Represents the closing price of our Common Stock on the NYSE on the grant date.
- (4) See footnote (2) to the Summary Compensation Table.

Certain Employment Agreements with Executive Officers

Our Chief Executive Officer, Mr. Hall, is a party to a long-term employment agreement with the Company, and our former Executive Vice President, General Counsel & Secretary, Mr. Kaufman is a party to a separation agreement with the Company. No other NEO has an employment agreement with the Company.

Mr. Hall – Employment Agreement

The Company and Mr. Hall are parties to the Second Amended and Restated Employment Agreement, dated February 14, 2019, as amended on April 29, 2021, pursuant to which Mr. Hall serves as chief executive officer of the Company until December 31, 2026 (the "CEO Agreement"). The CEO Agreement provides for automatic one year renewals commencing on January 1, 2027, and continuing each year thereafter, unless either party provides the other with at least 60 days prior written notice of an intention not to extend the term.

Under the CEO Agreement, Mr. Hall initially was entitled to the following annual compensation components:

| Component | Description |
|--------------------------------|--|
| Base Salary | \$908,197, subject to adjustment on an annual basis by the Compensation Committee |
| Target Bonus | 105% of annual base salary (target), adjusted for achievement of specified Company and individual objectives |
| | The actual bonus paid may be higher or lower than target based upon over- or under-achievement of objectives, subject to a maximum actual bonus of 210% of base salary |
| Long – Term Incentive Award | Aggregate annual value on the date of grant at least equal to \$9,874,375 minus the sum of base salary and target bonus for the year of grant (the "Annual LTI Award") |
| | The Annual LTI Award will be 100% unvested on the date of grant, and vesting will depend upon the achievement of performance goals to be determined by the Compensation Committee |
| | The terms and conditions of each Annual Incentive Award will be determined by the Compensation Committee, and will be divided between restricted stock units (RSUs) and stock appreciation rights (SARs) |
| | The number of RSUs initially granted each year will be based upon the assumption that specified Company objectives set by the Compensation Committee will be achieved, and may be adjusted so as to be higher or lower than the number initially granted for over- or under-achievement of such specified Company objectives |
| Other | ➤ Car allowance |
| | All benefits provided to senior executives, executives and employees of the Company generally from time to time, including medical, dental, life insurance and long-term disability |
| | Entitled to be nominated for election to the Board |

Mr. Kaufman – Separation Agreement

The Company entered into a separation agreement with Mr. Kaufman on July 13, 2022 (the "Kaufman Separation Agreement") which provided that, effective September 1, 2022, Mr. Kaufman would no longer serve as the Company's General Counsel but, until February 15, 2023, would continue to be employed in an "on call" capacity and receive the same salary and benefits. As of February 15, 2023, Mr. Kaufman's employment with the Company terminated without cause and, pursuant to the Kaufman Separation Agreement and contingent on his execution of a release of claims in favor of the Company and his continuing compliance with all post-termination restrictive covenants in favor of the Company to which he is subject, Mr. Kaufman became entitled to the following: (i) 12 months of continued payment of his then current base salary, which is consistent with our Enhanced Executive Rewards Policy, (ii) 12 months of Company-subsidized group health insurance coverage under COBRA, (iii) a payment based on his pro-rated target bonus in respect of Mr. Kaufman's 2022 annual incentive opportunity, (iv) six months of Company-provided outplacement services, and (v) with

respect to his 2022 PSU award, pro-rata vesting of the first tranche of units subject to the award assuming achievement of the target level of performance (with the remaining three tranches of the award forfeited as of February 15, 2023).

Termination and Related Payments – Mr. Hall

Involuntary or Constructive Termination (no Change in Control)

Mr. Hall's employment is at will and may be terminated by him or us upon 60 days' notice. If we terminate Mr. Hall's employment involuntarily (other than within 24 months following a Change In Control (defined below)) and without Business Reasons (as defined in the CEO Agreement) or a Constructive Termination (as defined in the CEO Agreement) occurs, or if the Company elects not to renew the CEO Agreement upon its expiration and Mr. Hall terminates his employment within 90 days following the expiration of the CEO Agreement, then Mr. Hall will be entitled to receive the following benefits:

| Component | | Description |
|--------------------------------|---|---|
| Base Salary | ≻ | accrued base salary and unused paid time off ("PTO") through termination |
| | ≻ | 36 months continued base salary paid pursuant to normal payroll schedule |
| Short-Term | ≻ | earned but unpaid bonus |
| Incentive Award (Bonus) | ≻ | 300% of the average of Mr. Hall's earned annual bonuses for the three years preceding termination, payable in a lump sum |
| Long – Term Incentive Award | > | 36 months' continued vesting in accordance with their terms (including achievement of applicable performance objectives) of all outstanding equity awards |
| | > | If in the year of termination there are Annual LTI Awards due to be granted that have not yet been granted, a lump sum payment in cash equal to the value of any "to-be-granted" Annual LTI Awards, multiplied by the percentage of such award that would vest within 36 months following termination (i.e., 75% in the case of a four-year vesting period) |
| Other | ≻ | reimbursement for up to 36 months' COBRA premiums for Mr. Hall and his family |

Payment of severance amounts is conditioned upon execution of a general release of claims against the Company and compliance with 36-month non-competition and non-solicitation covenants. In certain circumstances, payment will be delayed for six months following termination under Code Section 409A.

Involuntary or Constructive Termination, and Change in Control

Within 24 months following a Change in Control: if Mr. Hall's employment is terminated involuntarily and without Business Reasons; or a Constructive Termination occurs; or if the Company elects not to renew the CEO Agreement upon its expiration and Mr. Hall terminates his employment within 90 days following the expiration of the CEO Agreement (i.e., a double trigger termination), Mr. Hall will be entitled to receive the following benefits:

| Component | Description | |
|--------------------------------|--|---------------|
| Base Salary | accrued base salary and unused PTO through termination | |
| | 3 times base salary then in effect, payable 6 months following termination | |
| Short-Term | any earned but unpaid bonus | |
| Incentive Award (Bonus) | 3 times target bonus for fiscal year in which Change In Control occurs, payable 6 months following termination | 6 |
| Long – Term Incentive Award | any due to be granted Annual LTI Awards pursuant to the CEO Agreement will be granted | е |
| | all unvested outstanding equity awards will have the service requirement deemed fully satisfied, all performance goals or other vesting criteria will be deemed achieved (i) if the performance period has been completed, at actual level of performance, or (ii) if the performance period has not been completed, at targe level of performance, and all stock options and SARs will be exercisable as to a covered shares | d of et |
| Other | reimbursement for up to 36 months' COBRA premiums for Mr. Hall and his family | |

For equity awards granted after February 7, 2019, Mr. Hall's unvested outstanding equity awards will only vest in connection with a Change in Control if Mr. Hall's employment is terminated under the circumstances described above within 24 months following the Change in Control (i.e., if a "double trigger" occurs). For equity awards granted on or prior to February 7, 2019, immediately upon a Change in Control (regardless of whether there is a termination of employment), all of Mr. Hall's unvested outstanding equity awards will vest in full, all performance goals or other vesting criteria will be deemed achieved at target levels and all stock options and SARs will be exercisable as to all covered shares. All awards issued prior to February 7, 2019 are fully vested as of the date of this filing.

Should any payments received by Mr. Hall upon a Change in Control constitute a "parachute payment" within the meaning of Code Section 280G, Mr. Hall may elect to receive either the full amount of his Change in Control payments, or such lesser amount as will ensure that no portion of his severance and other benefits will be subject to excise tax under Code Section 4999. Additionally, certain payments may be delayed for six months following termination under Code Section 409A.

The CEO Agreement utilizes the 2014 Plan definition of "Change in Control" which currently provides that a Change in Control will occur when (i) there is a change in ownership of the Company such that any person (or group) becomes the beneficial owner of 50% of our voting securities, (ii) there is a change in the ownership of a substantial portion of the Company's assets or (iii) there is a change in the effective control of the Company such that a majority of members of the Board is replaced during any 12 month period by directors whose appointment or election is not endorsed by a majority of the members of the Board prior to the date of appointment or election.

In the CEO Agreement, Mr. Hall is subject to certain restrictive covenants, including an indefinite confidentiality provision as well as provisions providing for a non-compete, non-solicit of employees, customers, and suppliers, and non-disparagement of the Company and its executives and directors that applies during employment and for 36 months following the termination thereof.

Termination and Related Payments – Other Executive Officers

In the event of termination for cause, voluntary resignation or as a result of death, disability or retirement, no severance benefits are provided. In the event of termination for cause or voluntary resignation, all equity awards are forfeited except as discussed below under *Death, Disability and Retirement*. In the event of termination without cause (including in connection with a Change in Control), other executive officers are entitled to receive the following benefits:

| Component | Description |
|-------------------------------|---|
| Base Salary | ➤ accrued base salary and unused PTO (not to exceed 25 days) through termination |
| | 12 months continued base salary paid pursuant to normal payroll schedule |
| Long–Term Incentive Awards | In the event of a termination without cause within 12 months following a Change in Control, all unvested outstanding equity will vest in full. For any PSU award where the performance adjustment has not yet been determined, the award will vest assuming target performance, and all stock options and SARs will be exercisable as to all covered shares for 12 months following termination; otherwise unvested awards are forfeited |
| | If no Change in Control, unvested equity awards are forfeited (except in the case of death, disability and retirement, discussed below) |
| Other | ➢ Reimbursement for up to 12 months' COBRA premiums for executive and family |

In order to receive severance benefits, the executive officers who are terminated are required to execute and comply with a separation agreement and release of claims in which, among other things, the executive reaffirms his or her commitment to confidentiality, non-competition and non-solicitation obligations and releases the Company from various employment-related claims. In addition, in the case of NEOs (other than Mr. Hall), severance will not be paid to any executive who refuses to accept an offer of comparable employment from Gartner or who does not cooperate or ceases to cooperate when being considered for a new position with Gartner, in each case as determined by the Company. Finally, under certain circumstances, payments and release of shares may be delayed for six months following termination under Code Section 409A.

Death, Disability and Retirement

Our executive officers are entitled to immediate vesting of all outstanding awards in the case of termination due to death or disability, and continued vesting depending upon the age of the officer in the case of retirement (as defined) as described in the following table:

| Termination Event | | Treatment of Unvested Equity Awards |
|---|---|--|
| Death or Disability | ≻ | 100% vesting upon event |
| Retirement – not eligible | ≻ | Unvested awards forfeited |
| Retirement – eligible (awards granted prior to 2020) | ≻ | If < 60 years of age, 12 months of continued vesting |
| > Retirement eligible if: (i) on the date of | ≻ | If 60, 24 months of continued vesting |
| retirement the officer is at least 55 years old | ≻ | If 61, 36 months of continued vesting |
| and has at least 5 years of service and (ii) the sum of the officer's age and years of service is 65 or greater | | If 62 or older, unvested awards will continue to vest in full in accordance with their terms |
| | > | For a retirement in the year that an award is granted, the unvested portion of such award that is eligible to vest will be prorated based on the number of days in the year of grant during which the officer was employed |
| Retirement – eligible (awards granted 2020 and after) | ≻ | Unvested awards continue to vest in full in accordance with their terms (subject to certain conditions) |
| Retirement eligible if on the date of retirement, the officer is at least 55 years old and has at least 10 years of service | > | For a retirement in the year that an award is granted, the unvested portion of such award that is eligible to vest will be prorated based on the number of days in the year of grant during which the officer was employed |

In order to receive retirement vesting, an officer must be retirement "eligible" on the date of retirement, as described in the table above; if not, all unvested awards are forfeited upon retirement. At December 31, 2022, of our NEOs, Messrs. Hall, Dawkins and Kaufman would have qualified for the additional vesting benefit upon retirement for their outstanding equity awards (but with respect to Mr. Kaufman, only for such awards granted prior to 2020). Disability is defined in our current equity award agreements as total and permanent disability.

SARs remain exercisable through the earlier of the applicable expiration date or one year from termination in the case of death and disability, and through the expiration date in the case of retirement. Upon termination for any other reason, vested SARs remain exercisable through the earlier of the applicable expiration date or 90 days from the date of termination.

In the case of death, disability or retirement, unvested PSUs held by an officer that are eligible to vest will be earned, if at all, based upon achievement of the related performance metric upon certification by the Compensation Committee.

Outstanding Equity Awards at Fiscal Year-End Table

This table provides information on each option (including SARs) and stock (including restricted stock units "RSUs" and PSUs) awards held by each NEO as of December 31, 2022. All performance criteria associated with these awards (except for the 2022 PSU award (see footnote 4)) were fully satisfied as of December 31, 2022, and the award is fixed. The market value of the stock awards is based on the closing price of our Common Stock on the NYSE on December 30, 2022 (the last business day of the year), which was \$336.14. Upon exercise of, or release of restrictions on, these awards, the

number of shares ultimately issued to each executive will be reduced by the number of shares withheld by Gartner for tax withholding purposes and/or as payment of the exercise price in the case of options and SARs.

| | Option Awards | | | Stock A | wards | |
|-----------------------|---|---|-------------------------------------|------------------------------|---|--|
| Name Executive Office | Number of Securities Underlying Unexercised Options Exercisable (#) | Number of Securities Underlying Unexercised Options Unexercisable (#) | Option Exercise Price (\$) | Option Expiration Date | Number of Shares or Units of Stock That Have Not Vested (#) | Market Value of Shares or Units of Stock That Have Not Vested (\$) |
| Eugene A. Hall | | | | | | |
| (5) | 27,329 | _ | 114.26 | 2/8/2025 | _ | _ |
| (1), (5) | 69,144 | 23,048 | 143.01 | 2/6/2026 | 17,357 | 5,834,382 |
| (2), (5) | 44,632 | 44,632 | 154.31 | 2/5/2027 | 22,390 | 7,526,175 |
| (3), (5) | 16,497 | 49,489 | 180.64 | 2/10/2028 | 62,815 | 21,114,634 |
| (4), (5) | — | 39,230 | 302.90 | 2/9/2029 | 55,942 | 18,804,344 |
| Craig W. Safian | | | | | | |
| (5) | 27,508 | _ | 114.26 | 2/8/2025 | — | — |
| (1), (5) | 19,647 | 6,549 | 143.01 | 2/6/2026 | 4,932 | 1,657,842 |
| (2), (5) | 12,829 | 12,828 | 154.31 | 2/5/2027 | 6,434 | 2,162,725 |
| (3), (5) | 4,787 | 14,361 | 180.64 | 2/10/2028 | 18,228 | 6,127,160 |
| (4), (5) | _ | 11,270 | 302.90 | 2/9/2029 | 16,072 | 5,402,442 |
| Alwyn Dawkins | | | | | | |
| (5) | 17,535 | — | 99.07 | 2/6/2024 | — | — |
| (5) | 18,958 | — | 114.26 | 2/8/2025 | — | — |
| (1), (5) | 11,857 | 3,952 | 143.01 | 2/6/2026 | 2,976 | 1,000,353 |
| (2), (5) | 7,742 | 7,742 | 154.31 | 2/5/2027 | 3,883 | 1,305,232 |
| (3), (5) | 2,889 | 8,667 | 180.64 | 2/10/2028 | 11,001 | 3,697,876 |
| (4), (5) | — | 6,833 | 302.90 | 2/9/2029 | 9,744 | 3,275,348 |
| Scott Hensel | | | | | | |
| (5) | 16,722 | — | 114.26 | 2/8/2025 | — | — |
| (1), (5) | 10,913 | 3,637 | 143.01 | 2/6/2026 | 2,739 | 920,687 |
| (2), (5) | 7,670 | 7,670 | 154.31 | 2/5/2027 | 3,847 | 1,293,131 |
| (3), (5) | 2,889 | 8,667 | 180.64 | 2/10/2028 | 11,001 | 3,697,876 |
| (4), (5) | — | 6,833 | 302.90 | 2/9/2029 | 9,744 | 3,275,348 |
| Robin Kranich | | | | | | |
| (1), (5) | 3,952 | 3,952 | 143.01 | 2/6/2026 | 2,976 | 1,000,353 |
| (2), (5) | 3,871 | 7,742 | 154.31 | 2/5/2027 | 3,883 | 1,305,232 |
| (3), (5) | 2,889 | 8,667 | 180.64 | 2/10/2028 | 11,001 | 3,697,876 |
| (4), (5) | — | 6,833 | 302.90 | 2/9/2029 | 9,744 | 3,275,348 |
| Jules P. Kaufman | | | | | | |
| | | 3,699 | 143.01 | 2/6/2026 | 2,786 | 936,486 |
| (1), (5), (6) | _ | 3,699 7,670 | 143.01 | 2/6/2026 | 3,847 | 1,293,131 |
| (2), (5), (6) | _ | 7,670 8,667 | 154.31 180.64 | 2/5/2027 2/10/2028 | 3,847 | 3,697,876 |
| (3), (5), (6) | _ | 6,833 | 302.90 | 2/9/2028 | 9,744 | 3,097,878 |
| (4), (5), (6) | _ | 0,033 | 302.90 | 21912029 | 9,744 | 3,213,348 |

(1) Vest 25% per year commencing February 6, 2020, generally subject to the executive's continued service through each applicable vesting date.

- (2) Vest 25% per year commencing February 5, 2021, generally subject to the executive's continued service through each applicable vesting date.
- (3) Vest 25% per year commencing February 10, 2022, generally subject to the executive's continued service through each applicable vesting date.
- (4) The market value of the stock award is presented at maximum level (200%), and the amount ultimately awarded could range from 0% to 200% of the target award. After certification of the applicable performance metric in February 2023, the amount actually awarded on account of Stock Awards was adjusted to 131.5% of target, with the exception of Mr. Kaufman's awards. Pursuant to his separation agreement, the 2022 PSU award of Mr. Kaufman vested at target and



was subject to a proration equal to 8/12ths of his target 2022 PSU award. The actual number of PSUs awarded to the NEOs is reported in footnote (2) to the *Grants of Plan-Based Awards Table*. The awards vest 25% per year commencing February 9, 2023, generally subject to the executive's continued service through each applicable vesting date.

- (5) The amounts shown under Option Awards represent SARs that will be stock-settled upon exercise; accordingly, the number of shares ultimately received upon exercise will be less than the number of SARs held by the executive and reported in this table.
- (6) Mr. Kaufman has the right to exercise all SARS that were vested as of February 15, 2023 (his separation date) for a period of 90 days, ending on May 16, 2023.

Option Exercises and Stock Vested Table

This table provides information for the NEOs for the aggregate number of SARs that were exercised, and stock awards that vested and released, during 2022 on an aggregate basis, and does not reflect shares withheld by the Company for exercise price or withholding taxes.

| | | Option Awards | | Stock Awards |
|------------------|---|--|--|---|
| Name | Number of Shares Acquired on Exercise (#) | Value Realized on Exercise (\$) (1) | Number of Shares Acquired on Vesting (#) (2) | Value Realized on Vesting (\$) (3) |
| Eugene A. Hall | — | — | 70,016 | 20,720,411 |
| Craig W. Safian | 22,378 | 4,602,758 | 19,390 | 5,733,097 |
| Alwyn Dawkins | — | — | 12,144 | 3,593,744 |
| Scott Hensel | | | 11,469 | 3,391,493 |
| Robin Kranich | 4,739 | 967,941 | 12,144 | 3,593,744 |
| Jules P. Kaufman | 20 201 | 6 950 407 | 11,516 | 2 405 241 |
| | 38,381 | 6,859,497 | 11,510 | 3,405,341 |

- (1) Represents the spread between (i) the market price of our Common Stock at exercise and (ii) the exercise price for all SARs exercised during the year, multiplied by the number of SARs exercised.
- (2) Represents PSUs and RSUs awarded in prior years as long-term incentive compensation released in 2022.
- (3) Represents the number of shares released multiplied by the market price of our Common Stock on the release date.

Non-Qualified Deferred Compensation Table

The Company maintains a Non-Qualified Deferred Compensation Plan for certain officers and key personnel whose compensation grade profile was a 130 or higher in 2022, or those who have been previously grandfathered into the plan. This plan currently allows qualified U.S.-based employees to defer up to 50% of annual salary and/or up to 100% of annual bonus earned in a fiscal year. In addition, in 2022 the Company made a contribution to the account of each Named Executive Officer who deferred compensation equal to the amount of such executive's contribution (not to exceed 4% of base salary and bonus), less \$7,200. Deferred amounts are deemed invested in several independently-managed investment portfolios selected by the participant for purposes of determining the amount of earnings to be credited by the Company to that participant's account. The Company may, but need not, acquire investments corresponding to the participants' designations.

Upon termination of employment for any reason, all account balances will be distributed to the participant in a lump sum, except that a participant whose account balance is in excess of \$25,000 may defer distributions for an additional year, and/or elect to receive the balance in 20, 40 or 60 quarterly installments. In the event of an unforeseen emergency (which includes a sudden and unexpected illness or accident of the participant or a dependent, a loss of the participant's property due to casualty or other extraordinary and unforeseeable circumstance beyond the participant's control), the participant may request early payment of his or her account balance, subject to approval.



The following table provides information (in dollars) concerning contributions to the Deferred Compensation Plan in 2022 by the participating Named Executive Officers, the Company's matching contributions, 2022 earnings, aggregate withdrawals and distributions and account balances at year-end:

| Name | Executive Contributions in 2022 (\$) (2) | Company Contributions in 2022 (\$) (3) | Aggregate Earnings in 2022 (\$) | Aggregate Withdrawals/ Distributions in 2022 (\$) | Aggregate Balance at 12/31/22 (\$) (4) |
|------------------|--|--|---------------------------------------|--|--|
| Eugene A. Hall | 127,220 | 120,020 | (71,584) | (193,575) | 481,124 |
| Craig W. Safian | 85,759 | 61,407 | (172,526) | — | 815,562 |
| Alwyn Dawkins | 88,400 | 49,428 | (48,977) | (116,335) | 288,155 |
| Scott Hensel | 55,539 | 48,339 | (87,296) | _ | 350,198 |
| Robin Kranich | 70,785 | 49,428 | (257,185) | — | 1,315,876 |
| | | | | | |
| Jules P. Kaufman | 283,140 | 49,428 | (225,953) | — | 1,140,215 |

- (1) All executive and Company contribution amounts in this table have been reflected in the Summary Compensation Table and prior years' summary compensation tables, as applicable. Aggregate earnings are not reflected in the Summary Compensation Table and were not reflected in prior years' summary compensation tables.
- (2) Executive Contributions are included in the "Base Salary" and/or "Non-Equity Incentive Plan Compensation" columns in the Summary Compensation Table for the NEOs.
- (3) Company Contributions are included in the "All Other Compensation" column of the Summary Compensation Table, and in the "Company Match Under Non-qualified Deferred Compensation Plan" column of the Other Compensation Table for the NEOs.
- (4) Amounts reported in the Aggregate Balance column reflect the cumulative value of the NEOs' deferral activities, including executive contributions, company contributions, withdrawals and investment earnings thereon as of December 31, 2022.

Potential Payments upon Termination or Change in Control

Certain Employment Agreements with Executive Officers above contains a detailed discussion of the payments and other benefits to which our CEO and other NEOs are entitled in the event of termination of employment or upon a Change in Control. The amounts payable assuming termination under various circumstances at December 31, 2022 are set forth below. In the event of termination of employment or a termination in connection with a Change in Control, each NEO would also be entitled to receive accrued personal time off (PTO) and the balance in his or her deferred compensation plan account. Such accrued amounts are not quantified below. Except in limited circumstances for certain awards issued to Mr. Hall prior to February 7, 2019, there is no vesting of equity awards for our NEO's based solely upon a Change in Control (i.e., without termination).

Mr. Hall, CEO

The table below quantifies (in dollars) amounts that would be payable by the Company, and the value of shares of Common Stock underlying the equity awards that would vest, to Mr. Hall (i) had his employment been terminated on December 31, 2022 (the "Termination Date") as a result of (1) involuntary termination without cause and/or constructive termination; (2) death, disability or retirement; or (3) an involuntary termination without cause and/or constructive termination in the 24 months following a Change in Control ("Hall Double Trigger Termination"); or (ii) Change in Control only with no involuntary termination within 24 months. See *Outstanding Equity Awards At Fiscal Year End Table* above for

a list of Mr. Hall's unvested equity awards at the end of 2022. Mr. Hall was eligible for retirement benefits as of December 31, 2022.

| Involuntary termination (severance benefits) (\$) (1) | Involuntary termination (continued vesting of equity awards) (\$) (2) | | equity awards) | Retirement (value of unvested | Termination | `of unvested equity | Total Hall Double Trigger Termination Benefits | Change in Control Only |
|---|---|------------|-------------------|-------------------------------------|-------------|---------------------------|--|---------------------------|
| 9,469,639 | 68,404,998 | 77,874,636 | 68,404,998 | 68,404,998 | 8,486,605 | 68,404,998 | 76,891,603 | 10,285,642 |

- (1) Represents the sum of (w) three times base salary in effect at Termination Date, (x) 300% of the average actual bonus paid for the prior three years (2019, 2020 and 2021), (y) earned but unpaid 2022 bonus, and (z) the amount of health insurance premiums for Mr. Hall, his spouse and immediate family for 36 months (at premiums in effect on the Termination Date).
- (2) Represents (y) the fair market value using the closing price of our Common Stock on December 30, 2022 (the last NYSE trading day in 2022), or \$336.14 (the "Year End Price") of unvested PSUs that would have vested within 48 months following the Termination Date, plus (z) the spread between the Year End Price and the exercise price for all in-the-money SARs that would have vested within 48 months following the Termination Date, plus (z) the spread between the Year End Price and the exercise price for all in-the-money SARs that would have vested within 48 months following the Termination Date, multiplied by the number of such SARs. Since Mr. Hall is retirement-eligible, his termination would be treated as a retirement for purpose of determining additional vesting of his PSUs and SARs and he would receive full vesting of his equity awards. 2022 PSUs are adjusted based upon the performance factor determined by the Compensation Committee in early 2023.
- (3) Represents (y) the fair market value using the Year End Price of all unvested PSUs, plus (z) the spread between the Year End Price and the exercise price for all in-the-money, unvested SARs, multiplied by the number of such SARs. 2022 PSUs are adjusted based upon the performance factor determined by the Compensation Committee in early 2023.
- (4) Represents (y) the fair market value using the Year End Price of all unvested PSUs, plus (z) the spread between the Year End Price and the exercise price for all in-the-money, unvested SARs, multiplied by the number of such SARs. 2022 PSUs are adjusted based upon the performance factor determined by the Compensation Committee in early 2023.
- (5) Represents the sum of (w) three times base salary in effect at Termination Date, (x) three times 2022 target bonus, (y) unpaid 2022 bonus, and (z) the amount of health insurance premiums for Mr. Hall, his spouse and immediate family for 36 months (at premiums in effect on the Termination Date).
- (6) Represents (y) the fair market value using the Year End Price of all unvested PSUs on the Termination Date (at actual payout level for 2022 PSUs), plus (z) the spread between the Year End Price and the exercise price of all in-the-money unvested SARs on the Termination Date, multiplied by the number of such SARs.
- (7) Represents (y) the fair market value using the Year End Price of all unvested PSUs on the Termination Date, plus (z) the spread between the Year End Price and the exercise price of all in-the-money unvested SARs (granted prior to February 7, 2019) on the Termination Date, multiplied by the number of such SARs.

Other Named Executive Officers

The table below quantifies (in dollars) amounts that would be payable by the Company, and the value of shares of Common Stock that would be released, to our NEOs (other than Mr. Hall) had their employment been terminated on December 31, 2022 (the "Termination Date") as a result of (i) involuntary termination without cause and/or constructive termination; (ii) death or disability; (iii) retirement; or (iv) an involuntary termination without cause in the 12 months following a Change in Control ("NEO Double Trigger Termination"). The NEOs listed below would not receive any payment or vesting of equity awards in the event of a Change in Control only (i.e., without termination). Messrs. Dawkins and



Kaufman were eligible for retirement benefits under applicable equity awards at December 31, 2022. See Outstanding Equity Awards At Fiscal Year End Table above for a list of unvested equity awards held by each NEO at the end of 2022.

| Named Executive Officer | Involuntary termination (severance benefits) (\$) (1) | Death or disability (value of unvested equity awards) (\$) (2) | Retirement (value of unvested equity awards) (\$) (3) | Value of unvested equity awards NEO Double Trigger Termination (\$) (4) | Total NEO Double Trigger Termination (\$) (1) (4) |
|-------------------------|---|--|--|--|---|
| Craig W. Safian | 669,297 | 19,704,792 | 0 | 18,854,022 | 19,523,319 |
| Alwyn Dawkins | 555,997 | 11,902,598 | 11,902,598 | 11,386,960 | 11,942,957 |
| Scott Hensel | 551,049 | 11,736,904 | 0 | 11,221,266 | 11,772,314 |
| Robin Kranich | 555,997 | 11,902,598 | 0 | 11,386,960 | 11,942,957 |
| | | | | | |
| Jules P. Kaufman | 552,721 | 11,764,677 | 1,650,874 | 11,249,038 | 11,801,759 |

- (1) Represents 12 months' base salary in effect on the Termination Date, plus the amount of health insurance premiums for the executive, his or her spouse and immediate family for 12 months (at premiums in effect on the Termination Date) payable in accordance with normal payroll practices.
- (2) Represents (x) the fair market value using the Year End Price (\$336.14) of 100% of unvested PSUs, plus (y) the spread between the Year End Price and the exercise price of all in-the money unvested SARs, multiplied by the number of such SARs, plus (z) the fair market value using the Year End Price of all unvested RSUs. 2022 PSUs are adjusted based upon applicable performance metrics.
- (3) Messrs. Safian and Hensel and Ms. Kranich were not eligible for retirement benefits on the Termination Date and would have forfeited all unvested equity had they retired on the Termination Date. Messrs. Dawkins and Kaufman were retirement eligible under applicable equity awards on the Termination Date. Pursuant to the terms of the award agreements, Mr. Dawkins would have been entitled to an additional 12 months of vesting for his 2019 equity awards and full continued vesting for his 2020, 2021 and 2022 equity awards. Mr. Kaufman would have been eligible for 12 months of vesting for his 2019 equity awards. Figures in the table represent (y) the fair market value using the Year End Price of all unvested PSUs that would have been eligible to vest, plus (z) the spread between the Year End Price and the exercise price for all his unvested SARs that would have been eligible to vest, multiplied by the number of such SARs. 2022 PSUs are adjusted based upon the performance factor determined by the Compensation Committee in early 2022.
- (4) Represents (x) the fair market value using the Year End Price of all unvested PSUs and RSUs on the Termination Date (at target in the case of unadjusted 2022 PSUs), plus (y) the spread between the Year End Price and the exercise price of all in-the-money unvested SARs on the Termination Date, multiplied by the number of such SARs.

Pay Ratio

The 2022 annual total compensation of the median compensated of all our employees who were employed as of December 31, 2022, other than our CEO, Mr. Hall, was \$118,548; Mr. Hall's 2022 annual total compensation was \$15,452,138 and the ratio of these amounts was 1-to-130.

The SEC's rules for identifying the median compensated employee and calculating the pay ratio based on that employee's annual total compensation allow companies to adopt a variety of methodologies, to apply certain exclusions, and to make reasonable estimates and assumptions that reflect their employee populations and compensation practices. As a result, the pay ratio reported by other companies may not be comparable to the pay ratio reported above, as other companies have different employee populations and compensation practices, exclusions, estimates and assumptions in calculating their own pay ratios.

The pay ratio reported above is a reasonable estimate calculated in a manner consistent with SEC rules based on our payroll and employment records, and the methodology described herein. For these purposes, we identified the median compensated employee using the base salary determined as of December 31, 2022 and target cash incentives for the 2022 performance year, which amounts were annualized for any employee who did not work for the entire year. We considered all of our worldwide associates when examining the pay ratio. Based on our consistently applied compensation



measure, we identified a group of 10 associates within 0.1% of the median amount and calculated annual total compensation in accordance with Summary Compensation Table requirements for these associates to identify our median compensated employee.

Pay Versus Performance

The following table and disclosures have been prepared in accordance with the new SEC disclosure rule, pursuant to the Dodd-Frank Wall Street Reform and Consumer Protection Act. The table discloses information on "compensation actually paid" (CAP) to our principal executive officer (PEO) and to our other NEOs (non-PEO NEOs) for 2020 to 2022, alongside total shareholder return (TSR), net income, and the Company's selected metric of CV. CV is the most important metric in linking compensation actually paid to our NEOs to Company performance, representing 70% of long-term incentive awards granted to our NEOs for 2022.

| | | | | | | Value of Initial Fixed \$100 Investment Based On: (4) | | | |
|---|------|--|--|---|---|--|--|-------------------------------------|--|
| ۲ | ′ear | Summary Compensation Table Total for PEO (\$) (1) | Compensation Actually Paid to PEO (\$) (3) | Average Summary Compensation Table Total for Non-PEO NEOs (\$) (2) | Average Compensation Actually Paid to Non-PEO NEOs (\$) (3) | Total Shareholder Return (\$) | Peer Group Total Shareholder Return (\$) (5) | Net Income (millions) (\$) | Company Selected Measure (millions) (\$) (6) |
| 2 | 022 | 15,452,138 | 16,037,507 | 3,993,018 | 3,930,345 | 218 | 105 | 808 | 4,660 |
| 2 | 021 | 14,096,168 | 80,424,211 | 3,719,960 | 17,061,159 | 217 | 129 | 794 | 4,247 |
| 2 | 020 | 12,595,105 | 14,851,875 | 3,207,410 | 3,623,304 | 104 | 123 | 267 | 3,605 |

(1) Mr. Hall was our PEO for each of the years presented.

- (2) During 2022, our non-PEO NEOs consisted of Messrs. Safian, Dawkins, Hensel and Kaufman and Ms. Kranich. During 2021 and 2020, our non-PEO NEOs consisted of Messrs. Safian, Dawkins and Kaufman and Ms. Kranich.
- (3) "Compensation actually paid" is calculated in accordance with Item 402(v) of Regulation S-K. The Company does not have any pensions, so no adjustments have been recorded related to pension service. The tables below set forth each adjustment made during each year presented in the table to calculate the "compensation actually paid" to our NEOs during each year in the table:

| Reconciliation of Summary Compensation Table Total | 2022 | 2021 | 2020 |
|---|--|--|--|
| Compensation to "Compensation Actually Paid" for PEO Summary Compensation Table Total Compensation | | | |
| Adjustments: | 15,452,138 | 14,096,168 | 12,595,105 |
| Deduction for amounts reported under the "Stock Awards" column in | (8,472,416) | (7,564,661) | (7,273,710) |
| the Summary Compensation Table for the covered fiscal year | (0,472,410) | (7,304,001) | (1,213,110) |
| Deduction for amounts reported under the "Option Awards" column in the Summary Compensation Table for the covered fiscal year | (3,631,046) | (3,241,991) | (3,117,322) |
| Change in fair value of awards granted during year that remain outstanding as of covered year end | 17,392,305 | 39,540,976 | 11,001,868 |
| Change in fair value of awards granted during year that vested during covered year | — | — | — |
| Change in fair value from prior year-end to covered year-end of awards granted prior to covered year that were outstanding and unvested as of year-end | 1,064,562 | 36,805,545 | 1,863,381 |
| Change in fair value from prior year-end to vesting date of awards granted prior to covered year that vested during covered year | (5,768,036) | 788,173 | (217,447) |
| Deduction of fair value of awards granted prior to covered year that were forfeited during covered year | — | — | — |
| Increase based upon incremental fair value of awards modified during year | — | _ | _ |
| Increase based on dividends or other earnings paid during covered year, prior to vesting date of award | — | — | _ |
| Compensation Actually Paid | 16,037,507 | 80,424,211 | 14,851,875 |
| | | | |
| Reconciliation of Summary Compensation Table Total Compensation to "Compensation Actually Paid" for Non-PEO NEO (Average) | 2022 | 2021 | 2020 |
| Reconciliation of Summary Compensation Table Total Compensation to "Compensation Actually Paid" for Non-PEO NEO (Average) Summary Compensation Table Total Compensation | 2022 3,993,018 | 2021 3,719,960 | 2020 3,207,410 |
| Compensation to "Compensation Actually Paid" for Non-PEO NEO (Average) | | | |
| Compensation to "Compensation Actually Paid" for Non-PEO NEO (Average) Summary Compensation Table Total Compensation | | | |
| Compensation to "Compensation Actually Paid" for Non-PEO NEO (Average) Summary Compensation Table Total Compensation Adjustments: Deduction for amounts reported under the "Stock Awards" column in | 3,993,018 | 3,719,960 | 3,207,410 |
| Compensation to "Compensation Actually Paid" for Non-PEO NEO (Average) Summary Compensation Table Total Compensation Adjustments: Deduction for amounts reported under the "Stock Awards" column in the Summary Compensation Table for the covered fiscal year Deduction for amounts reported under the "Option Awards" column | 3,993,018 (1,667,404) | 3,719,960 (1,542,395) | 3,207,410 (1,465,945) |
| Compensation to "Compensation Actually Paid" for Non-PEO NEO (Average) Summary Compensation Table Total Compensation Adjustments: Deduction for amounts reported under the "Stock Awards" column in the Summary Compensation Table for the covered fiscal year Deduction for amounts reported under the "Option Awards" column in the Summary Compensation Table for the covered fiscal year Change in fair value of awards granted during year that remain | 3,993,018 (1,667,404) (714,606) | 3,719,960 (1,542,395) (661,016) | 3,207,410 (1,465,945) (628,300) |
| Compensation to "Compensation Actually Paid" for Non-PEO NEO (Average) Summary Compensation Table Total Compensation Adjustments: Deduction for amounts reported under the "Stock Awards" column in the Summary Compensation Table for the covered fiscal year Deduction for amounts reported under the "Option Awards" column in the Summary Compensation Table for the covered fiscal year Change in fair value of awards granted during year that remain outstanding as of covered year end Change in fair value of awards granted during year that vested | 3,993,018 (1,667,404) (714,606) | 3,719,960 (1,542,395) (661,016) | 3,207,410 (1,465,945) (628,300) |
| Compensation Actually Paid" for Non-PEO NEO (Average)Summary Compensation Table Total CompensationAdjustments:Deduction for amounts reported under the "Stock Awards" column in the Summary Compensation Table for the covered fiscal yearDeduction for amounts reported under the "Option Awards" column in the Summary Compensation Table for the covered fiscal yearChange in fair value of awards granted during year that remain outstanding as of covered year endChange in fair value of awards granted during year that vested during covered yearChange in fair value from prior year-end to covered year-end of awards granted prior to covered year that were outstanding and | 3,993,018 (1,667,404) (714,606) 3,210,390 — | 3,719,960 (1,542,395) (661,016) 8,062,163 — | 3,207,410 (1,465,945) (628,300) 2,217,325 — |
| Compensation Actually Paid" for Non-PEO NEO (Average)Summary Compensation Table Total CompensationAdjustments:Deduction for amounts reported under the "Stock Awards" column in the Summary Compensation Table for the covered fiscal yearDeduction for amounts reported under the "Option Awards" column in the Summary Compensation Table for the covered fiscal yearDeduction for amounts reported under the "Option Awards" column in the Summary Compensation Table for the covered fiscal yearChange in fair value of awards granted during year that remain outstanding as of covered year endChange in fair value of awards granted during year that vested during covered yearChange in fair value from prior year-end to covered year-end of awards granted prior to covered year that were outstanding and unvested as of year-endChange in fair value from prior year-end to vesting date of awards | 3,993,018 (1,667,404) (714,606) 3,210,390 — 209,062 | 3,719,960 (1,542,395) (661,016) 8,062,163 — 7,247,948 | 3,207,410 (1,465,945) (628,300) 2,217,325 — 336,070 |
| Compensation Actually Paid" for Non-PEO NEO (Average)Summary Compensation Table Total CompensationAdjustments:Deduction for amounts reported under the "Stock Awards" column in the Summary Compensation Table for the covered fiscal yearDeduction for amounts reported under the "Option Awards" column in the Summary Compensation Table for the covered fiscal yearChange in fair value of awards granted during year that remain outstanding as of covered year endChange in fair value of awards granted during year that vested during covered yearChange in fair value from prior year-end to covered year-end of awards granted prior to covered year that were outstanding and unvested as of year-endChange in fair value from prior year-end to vesting date of awards granted prior to covered year that vested during covered yearDeduction of fair value from prior year-end to vesting date of awards granted prior to covered year that vested during covered yearDeduction of fair value of awards granted prior to covered year that vested during covered year | 3,993,018 (1,667,404) (714,606) 3,210,390 — 209,062 | 3,719,960 (1,542,395) (661,016) 8,062,163 — 7,247,948 | 3,207,410 (1,465,945) (628,300) 2,217,325 — 336,070 |
| Compensation Actually Paid" for Non-PEO NEO (Average)Summary Compensation Table Total CompensationAdjustments:Deduction for amounts reported under the "Stock Awards" column in the Summary Compensation Table for the covered fiscal yearDeduction for amounts reported under the "Option Awards" column in the Summary Compensation Table for the covered fiscal yearChange in fair value of awards granted during year that remain outstanding as of covered year endChange in fair value of awards granted during year that vested during covered yearChange in fair value from prior year-end to covered year-end of awards granted prior to covered year that were outstanding and unvested as of year-endChange in fair value from prior year-end to vesting date of awards granted prior to covered year that vested during covered yearDeduction of fair value of awards granted prior to covered year that vested during covered yearDeduction of fair value from prior year-end to vesting date of awards granted prior to covered year that vested during covered yearDeduction of fair value of awards granted prior to covered year that were outstanding and unvested as of year-endChange in fair value from prior year-end to vesting date of awards granted prior to covered year that vested during covered yearDeduction of fair value of awards granted prior to covered year that were outstanding and unvested as of year-endIncrease based upon incremental fair value of awards modified | 3,993,018 (1,667,404) (714,606) 3,210,390 — 209,062 | 3,719,960 (1,542,395) (661,016) 8,062,163 — 7,247,948 | 3,207,410 (1,465,945) (628,300) 2,217,325 — 336,070 |

(i) The fair value or incremental fair value of all incentive equity awards is determined in accordance with ASC 718, "Compensation – Stock Compensation," generally using the same assumptions used in determining the grant date fair value of our equity awards reflected in the Summary Compensation Table; provided, in order to properly value the SAR awards using the Black-Scholes model we use for such grant date fair value, we made appropriate adjustments to the grant date assumptions to reflect changes in the historical and implied stock price volatility, expected life (including remaining vesting periods, remaining expiration periods and SAR gain levels), dividend

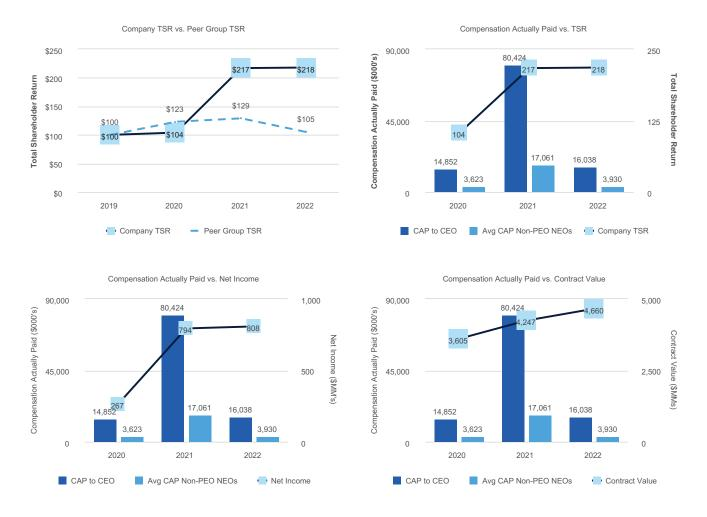


yield and risk-free interest rates as of each measurement date. The value of outstanding performance-based awards in the covered fiscal year is based upon the probable outcome of the performance conditions as of the last day of the fiscal year.

- (4) Assumes \$100 was invested in our common stock (with the reinvestment of all dividends) from December 31, 2019 to December 31, 2022.
- (5) The peer group used by the Company consists of the companies used in the Company's performance graph as required by Item 201(e) of Regulation S-K and reported in Part II, Item 5 of its annual report on Form 10-K for the fiscal year ended December 31, 2022, namely, the S&P 500 IT Services index. From 2021 to 2022, the Company's peer group changed to this index, which better aligns with our peer companies. For years 2020 and 2021, the peer group consisted of the Dow Jones U.S. Business Support Services Index. The TSR of the Dow Jones U.S. Business Support Services Index.
- (6) Contract Value ("CV") represents the dollar value attributable to all of our subscription-related contracts. It is calculated as the annualized value of contracts in effect at a specific point in time, without regard to the duration of the contract. CV primarily includes research deliverables for which revenue is recognized on a ratable basis and other deliverables (primarily conferences tickets) included with subscription-based research products for which revenue is recognized when the deliverable is utilized.

Relationship Between "Compensation Actually Paid" and Performance

The following graphs provide a comparison of the Company's three-year cumulative TSR with that of the peer group index, as well as comparisons of "compensation actually paid" as disclosed in the Pay versus Performance Table with Company TSR, net income and CV (the Company-selected measure).



Tabular List of Most Important Financial Performance Measures

The following provides a list of the financial performance measures that we believe are the most important financial performance measures used to link NEO compensation to company performance for the most recent fiscal year. For more information, see *Compensation Discussion and Analysis*.

| Measure | |
|---|--|
| Contract Value (CV) | |
| Revenue | |
| Earnings Before Interest, Taxes, Depreciation and Amortization (EBITDA) | |

Equity Compensation Plan Information

The following table provides information as of December 31, 2022 regarding the number of shares of our Common Stock that may be issued upon exercise of outstanding options, stock appreciation rights and other rights (including restricted stock units, performance stock units and common stock equivalents) awarded under our equity compensation plans (and, where applicable, related weighted average exercise price information), as well as shares available for future issuance under our equity compensation plans. All equity plans with outstanding awards or available shares have been approved by our stockholders.

| | Column A | Column B | Column C |
|-----------------------------------|---|--|---|
| Plan Category | Number of Securities to be Issued Upon Exercise of Outstanding Options and Rights (1) | Weighted Average Exercise Price of Outstanding Options and Rights (\$) (1) | Number of Securities Remaining Available For Future Issuance Under Equity Compensation Plans (excluding shares in Column A) (2) |
| 2003 Long – Term Incentive Plan | 108,005 | — | — |
| 2014 Long – Term Incentive Plan | 1,502,205 | 168.16 | 4,352,113 |
| 2011 Employee Stock Purchase Plan | — | — | 3,254,568 |
| Total (3) | 1,610,210 | 168.16 | 7,606,681 |

- (1) Includes 417,838 SARs, 1,077,095 PSUs and RSUs, and 115,277 CSEs. Because there is no exercise price associated with PSUs, RSUs or CSEs, these stock awards are not included in the weighted-average exercise price calculation presented in Column B. For SARs, includes the number of shares of Common Stock that would be issuable based on the difference between the closing price of our Common Stock on December 30, 2022 (\$336.14) and the exercise price of in-the-money SARs as of that date.
- (2) With respect to SARs, includes the number of shares of Common Stock that would be withheld for the exercise price of in-the-money SARs based on the closing price of our Common Stock on December 30, 2022 (\$336.14).
- (3) In addition, the Company has outstanding equity compensation awards that the Company assumed in the acquisition of CEB, Inc. ("CEB"). These awards were granted by CEB under its 2012 Stock Incentive Plan (the "CEB Plan") in the period between 2012 to the closing of the acquisition by the Company and were converted into an adjusted number of Company shares. As of December 31, 2022, there were a total of 5,601 Company shares subject to assumed CEB restricted stock units. No additional restricted stock units, options or other awards have been granted under the CEB Plan since the closing of the acquisition and no new awards will be granted in the future under that plan.

PROPOSAL TWO:

APPROVAL, ON AN ADVISORY BASIS, OF THE COMPENSATION OF OUR NAMED EXECUTIVE OFFICERS

In accordance with the requirements of Section 14A of the Exchange Act (which was added by the Dodd-Frank Act) and the related rules of the SEC, we are including in this Proxy Statement a separate resolution subject to stockholder vote to approve the compensation of our NEOs. The stockholder vote on this resolution is advisory only. However, the Compensation Committee and the Board will consider the voting results when making future executive compensation decisions.

The text of the resolution in respect of Proposal No. 2 is as follows:

Resolved, that the compensation of Gartner's Named Executive Officers as disclosed in this Proxy Statement pursuant to Item 402 of Regulation S-K, including the Compensation Discussion and Analysis, compensation tables and narrative discussion, is hereby approved on an advisory basis.

In considering your vote, stockholders may wish to review with care the information on Gartner's compensation policies and decisions regarding the NEOs presented in the CD&A on pages 22-33, including, in particular, the information concerning Company performance included in the Executive Summary on pages 22-23 and highlights of our Compensation Practices on page 24.

In particular, stockholders should note that the Compensation Committee bases its executive compensation decisions on the following:

- ➤ the need to attract, motivate and retain highly talented, creative and entrepreneurial individuals in a highly competitive industry and marketplace;
- the need to motivate our executives to maximize the performance of our Company through pay-for-performance compensation components which have led executives to deliver outstanding performance for the past several years;
- comparability to the practices of peers in our industry and other comparable companies generally based upon available benchmarking data; and
- ➤ the alignment of our executive compensation programs with stockholder value through heavily weighted performance-based compensation elements.

As noted in the Executive Summary commencing on page 22, 2022 was a year of strong performance for Gartner despite global uncertainty and volatility. We believe this strong performance is largely a result of the agility, focus and skill of our executive leadership team. The Board believes that Gartner's executive compensation program has a proven record of effectively driving superior levels of financial performance, stockholder value, alignment of pay with performance, high ethical standards and attraction and retention of highly talented executives.

RECOMMENDATION OF OUR BOARD

Our Board unanimously recommends that you vote FOR the foregoing resolution to approve, on an advisory basis, the compensation of our Named Executive Officers as disclosed in this Proxy Statement.

PROPOSAL THREE:

VOTE, ON AN ADVISORY BASIS, ON THE FREQUENCY OF FUTURE STOCKHOLDER ADVISORY VOTES ON THE COMPANY'S EXECUTIVE COMPENSATION

As part of the "Say on Pay" rules adopted by Congress, the Company stockholders may indicate, by a non-binding vote, the frequency of future advisory votes on executive compensation (in other words, how often a proposal similar to this year's Proposal No. 3 will be included in the matters to be voted on at the Annual Meeting). The choices available under the Say on Pay rules are every one, two or three years.

In voting on this resolution, you should mark your proxy card for one, two or three years based on your preference as to the frequency with which an advisory vote on executive compensation should be held. If you have no preference, you should abstain.

The frequency selected by the stockholders for conducting Say on Pay voting at the Annual Meetings of the stockholders of the Company is not a binding determination. However, the frequency selected will be given due consideration by the Board of Directors in its discretion.

The text of the resolution in respect of Proposal No. 3 is as follows:

"Resolved, that the stockholders recommend, in an advisory, non-binding vote, whether a stockholder advisory vote to approve the compensation of the Company's named executive officers should occur every one, two or three years."

The Board recommends that stockholders approve continuing to hold the advisory vote on executive compensation every year. Since 2012, in response to the prior stockholder "frequency" votes, the Company has included an annual say on pay advisory vote proposal in its proxy statement, which aligns with the practice of most issuers. The Board believes the annual vote has worked well and gives stockholders the opportunity to communicate their feedback promptly and react to emerging trends in compensation, and provides the Board and the Compensation Committee the opportunity to evaluate compensation decisions each year in light of stockholder feedback. It is also consistent with our prior practice as well as the expectations of our investors.

RECOMMENDATION OF OUR BOARD

The Board of Directors recommends that you vote "ONE YEAR" as the desired frequency for a stockholder vote on executive compensation under the Say on Pay rules.

PROPOSAL FOUR: APPROVAL OF THE GARTNER, INC. LONG-TERM INCENTIVE PLAN

Our equity incentive plan, the Gartner, Inc. 2014 Long Term Incentive Plan (the "2014 Plan") was originally adopted in 2014 and amended in 2017 and 2019 (the 2014 Plan, together with such amendments, the "Prior Plan"). The Board has adopted a further amendment and restatement of the Prior Plan (the "Amended Plan"), subject to approval from stockholders at the Annual Meeting.

The 2014 Plan was last approved by stockholders at the 2014 Annual Meeting. In August 2017, the Board amended the 2014 Plan to (i) remove certain liberal share recycling provisions and (ii) add a one-year minimum vesting provision, subject to certain enumerated exceptions. In January 2019, the Board amended the 2014 Plan again to make certain immaterial clarifying amendments. The 2017 and 2019 amendments described in this paragraph did not require stockholder approval under the terms of the 2014 Plan or the applicable stock exchange rules and regulations. The Amended Plan amends and restates in its entirety the Prior Plan, subject to approval from our stockholders, to increase by 4,000,000 the number of shares of Common Stock reserved for issuance under the Prior Plan, to extend the termination date thereof to June 1, 2033, and to make certain other updates to reflect best practices. Stockholders are not being asked to approve the 2017 and 2019 amendments to the 2014 Plan. Instead, stockholders are being asked to approve the Amended Plan for the purposes described in this Proposal No. 4.

Without further action by stockholders, the Prior Plan will expire on February 3, 2024. If the stockholders approve the Amended Plan, it will replace the Prior Plan as of June 1, 2023. As amended and restated, the shares of Common Stock available for issuance under the Prior Plan will not exceed 12,000,000 shares of Common Stock. The Board has determined that it is in the best interests of the Company and its stockholders to amend and restate the Prior Plan and is asking the Company's stockholders to approve the Amended Plan.

As of April 1, 2023, there were approximately 1,948,645 shares of Common Stock remaining available for future issuance under the Prior Plan. Assuming stockholders approve this proposal, the Company will file a Registration Statement on Form S-8 to register the additional shares of Common Stock available for issuance under the Amended Plan under the Securities Act of 1933, as amended.

We believe that our equity incentive plan is an important tool that helps us compete for talent in the labor markets in which we operate. We also believe the plan plays a critical role in rewarding and incentivizing current employees, directors and other eligible participants and aligning their interests with the interests of our stockholders. If our stockholders do not approve this proposal, and the Prior Plan expires without replacement, we believe our ability to attract and retain talent could be negatively affected, making recruiting and retention more difficult.

Since our executive officers and directors receive awards pursuant to the Prior Plan and would receive awards under the Amended Plan, they have an interest in this proposal.

Key Aspects of the Amended Plan

- Share Reserve Increase. The Prior Plan provides a range of incentive tools and sufficient flexibility to permit the Company to implement it in ways that will make the most effective use of the shares of Common Stock that the Company's stockholders authorize for incentive purposes. The Company determined that increasing the shares of Common Stock reserved for issuance under the Prior Plan was necessary for the Company to continue to offer a competitive equity incentive program, and thus, the Company approved the Amended Plan, which increases the share reserve by 4,000,000 shares of Common Stock, subject to approval by our stockholders at the Annual Meeting.
- **Extension of Plan Term**. The Committee also approved an extension of the term of the Prior Plan so that it will now expire on the tenth anniversary of the date that stockholders approve the Amended Plan.
- Other Changes to the Prior Plan. The Amended Plan makes certain other key changes, including, but not limited to, (i) updating the director compensation limits, including providing that the limit will cover both cash and equity compensation payable to a director in a given fiscal year, subject to certain limited exceptions described below, (ii) updating the plan to reflect the repeal of the performance-based exception to Code Section 162(m) and changes to accounting guidance applicable to share withholding, (iii) adding provisions permitting the Company to award other share-based and cash-based awards and (iv) clarifying exceptions to the 1-year minimum vesting period and that dividend and dividend equivalents will only be paid on vested awards, to the extent payable at all.

Plan Summary

The following is a summary of the principal features of the Amended Plan and its operation. The summary is qualified in its entirety by reference to the Gartner, Inc. Long-Term Incentive Plan as set forth in Appendix A.

Purpose of the Amended Plan

The Amended Plan is intended to attract outstanding individuals to become employees, directors and consultants of Gartner and to retain and motivate such individuals, whose present and potential contributions are important to our continued success. The Amended Plan also affords such individuals the opportunity to acquire a proprietary interest in Gartner, thereby helping to align their interests with those of our stockholders.

As noted in our Compensation Discussion and Analysis beginning on page 22, Gartner's mix of compensation paid to its executives is heavily weighted towards incentive compensation, particularly long-term equity-based awards, as compared to guaranteed compensation elements, like base salary, in order to drive corporate performance. Similarly, these awards are utilized to motivate and retain employees who are able to significantly contribute to our performance.

Administration and Operation

The Compensation Committee of our Board (the "Committee") will administer the Amended Plan. In the case of awards granted to an officer subject to Section 16 of the Securities Exchange Act of 1934, as amended (the "Exchange Act"), the Committee must consist of two or more "non-employee directors" for purposes of Rule 16b-3 of the Exchange Act (dealing with short-swing profit rules). All our current Committee members so qualify as of the date of this proxy statement.

Under the Amended Plan, the Committee has the discretion to delegate its authority under the Amended Plan to one or more directors or officers, except with respect to grants to officers subject to Section 16 of the Exchange Act.

Subject to certain restrictions, the Committee has the authority to interpret the Amended Plan and to oversee all decisions regarding its administration, including the selection of award recipients, the determination of the types of awards they receive, the establishment of the terms, conditions and other provisions of such awards and any modification or amendment of such awards. This includes the authority to determine the exercise price, the number of shares subject to each award (subject to limits under the Amended Plan), as well as applicable vesting criteria, performance objectives, the terms of exercise, the form of consideration payable upon exercise, and to make all other determinations necessary or advisable for administering the Amended Plan.

Proposal Four: Approval of the Gartner, Inc. Long-Term Incentive Plan

The Amended Plan prohibits, without the approval of our stockholders, any program to reduce the exercise price of options or other awards, or to exchange options or other awards for cash or other consideration (except with respect to equitable adjustments approved by the Committee, as explained below).

General Terms and Eligibility

The Amended Plan provides for the grant of incentive stock options, within the meaning of Code Section 422, to our employees and non-statutory stock options, stock appreciation rights, restricted stock, restricted stock units, common stock equivalent awards and other share-based or other cash-based awards (each, an "award") to our employees, non-employee directors, and consultants. As of April 1, 2023, we had approximately 19,800 employees (which include all of the full-time and part-time employees of the Company) and 11 non-employee directors, all of whom would potentially be eligible to receive awards under the Amended Plan. Zero consultants as of April 1, 2023 were eligible to participate in the Amended Plan.

Shares Available for Issuance

As of April 1, 2023, there are approximately 1,948,645 remaining shares of our Common Stock authorized for issuance as equity awards under the Prior Plan. All remaining shares under the Prior Plan as of the date of this meeting will remain available for grant under the Amended Plan. In addition, we are seeking additional shares (not to exceed 4,000,000 shares), such that there will be approximately 5,948,645 shares available for issuance to employees, officers and directors as equity awards under the Amended Plan, if stockholders approve this proposal.

If any shares of stock that are subject to an award under the Amended Plan are not issued or cease to be issuable for any reason (including, for example, because the award fails to vest, is settled in cash, terminated, forfeited or cancelled), those shares will become available again under the plan's share reserve for additional awards.

The following shares shall not become available again for issuance under the Amended Plan: (i) upon exercise of an option or stock appreciation right settled in shares, the gross number of shares covered by the portion of the award exercised; (ii) shares withheld by, or otherwise remitted to, the Company to satisfy a participant's tax withholding obligations or to pay the exercise or purchase price of an award; and (iii) shares purchased by the Company in the open market with proceeds from option exercises.

Equitable Adjustments

The number of shares available for issuance under the Amended Plan, the number of shares covered by an outstanding award, the number of shares and other awards provided to outside directors, the award limits under the Amended Plan and the price per share covered by each outstanding award are subject to proportionate adjustment in the event of a stock split, reverse stock split, merger, stock dividend, extraordinary cash dividend spin-off or split-up, combination or reclassification of the Common Stock or other action affecting our shares.

In determining the number of additional shares to become available under the Amended Plan, the Company considered the following factors:

- *Remaining Competitive*. We expect that the Amended Plan will play an important role in our ability to offer competitive compensation to our employees in the future, more closely align the interests of executives with those of our stockholders, and attract and retain high-performing employees from a competitive, limited talent pool.
- Forecasted Share Usage. In determining the projected share utilization, the Committee considered a forecast that
 included the following factors: (i) if approved by stockholders, not more than 5,948,645 shares that would be
 available for grant under the Amended Plan; (ii) forecasted future grants (principally based on historical grant
 practices), and (iii) estimated future cancellations of awards that could return to the Amended Plan (also based on
 past experience). If stockholders approve the Amended Plan, we currently anticipate that the shares as approved
 under the Amended Plan will meet our expected needs for the next several years. Despite this estimate, the
 duration of the share reserve may be shorter or longer depending on various factors such as stock price,
 aggregate equity needs, equity award type mix.



• *Current Equity Usage.* Set forth below is the number of shares available for future issuance pursuant to outstanding and future equity awards under the Prior Plan as of April 1, 2023. This also includes all of the Company's outstanding awards.

| Number of shares that were authorized and available for future grants | 1,948,645 |
|---|------------|
| Number of full-value awards outstanding (time- or performance-based restricted stock or restricted stock units, at "target" for performance-based awards) | 1,063,502 |
| Number of stock options/SARs outstanding | 859,233 |
| Weighted average remaining term of outstanding options/SARs | 4.05 |
| Weighted average exercise price of outstanding options/SARs | \$190.4668 |

 Run Rate and Dilution. One common measure for the use and dilution impact of equity incentive plans is run rate. The run rate measures the annual dilution from equity awards granted during a particular year. The Company calculates this based on all full-value and appreciation awards granted under the Prior Plan in a given year as a percent of the weighted average shares of common stock outstanding in that year. The Company believes these are reasonable levels. The run rate may increase in future years as the number of Company employees who are eligible to receive equity awards grows, and if the Company continues to have equity awards as an important component of compensation for executives and other key employees to align their interests with the interests of stockholders. Our equity usage over the past three years, as well as the average over those years, is detailed in the chart below.

| Year | Appreciation Awards Granted | Full-Value Awards Granted | Total Granted | Basic Weighted Average Number of Common Shares Outstanding | Run Rate |
|------|--------------------------------|---------------------------------|------------------|---|----------|
| 2022 | 112,827 | 470,256 | 583,083 | 80,177,627 | 0.7% |
| 2021 | 187,685 | 457,620 | 645,305 | 85,025,860 | 0.8% |
| 2020 | 255,335 | 551,530 | 806,865 | 89,314,781 | 0.9% |
| | | | Three | 0.8% | |

- The equity grant figures above are from footnote (10) and the weighted common shares outstanding is from footnote (11) to our financial statements filed with our Annual Report on Form 10-K for the fiscal years ended December 31, 2022, 2021 and 2020.
- Overhang. Another common measure for the use and potential dilution to stockholders of equity incentive plans is
 overhang. The Company calculates this based on all unissued shares under the Prior Plan plus outstanding fullvalue and appreciation awards as a percentage of the total number of shares of Common Stock outstanding. As
 of April 1, 2023, the Company's overhang rate was approximately 4.89%. The Company believes this is a
 reasonable level and provides the Company with the appropriate flexibility to ensure meaningful equity awards in
 future years to executives and other key employees to align their interests with the interests of stockholders.

Types and General Terms of Awards

Awards under the Amended Plan may take the form of incentive or nonstatutory stock options, stock appreciation rights, restricted stock, restricted stock units, performance shares, performance units, common stock equivalents, other sharebased awards or other cash-based awards. Subject to certain restrictions set forth in the Amended Plan, the Committee will set the terms, conditions and other provisions of each award, including the size of the award, the exercise or base price, the vesting and exercisability schedule and termination, cancellation and forfeiture provisions.

All awards are subject to the following specific restrictions:

 Non-employee Director Compensation Limit. The Amended Plan limits the aggregate equity (determined using the grant date fair value of the equity awards) and cash compensation payable to any non-employee director during any fiscal year to \$1,000,000, with the limit for the lead independent director or chair of the Board being set at \$1,500,000. The Committee may make an exception to the limit for an individual non-employee director in exceptional circumstances, as the Committee may determine in its sole discretion.



Proposal Four: Approval of the Gartner, Inc. Long-Term Incentive Plan

- Per Person Limits. The Amended Plan provides that no participant may receive options and/or stock appreciation rights covering in the aggregate more than 2,000,000 shares of our Common Stock during any fiscal year of the Company. Similarly, no participant may receive restricted stock units, restricted stock awards, performance shares (at target) and/or other share-based awards covering in the aggregate more than 1,000,000 shares of our Common Stock during any fiscal year. During any fiscal year, no participant may receive performance units and/or other cash-based awards having a value in excess of \$5,000,000. These limits together are referred to as the "Per Person Limits."
- **No Repricings**. Except for adjustments made to address stock splits and similar transactions, the exercise price for outstanding awards with an exercise price granted under the Amended Plan may not be reduced after the date of grant and any outstanding award granted under the Amended Plan may not be surrendered to us as consideration for the grant of a new award with a lower exercise price or for other consideration without approval of our stockholders.
- **Transfer Restrictions**. Unless otherwise determined by the Committee, an award may not be sold, pledged, assigned, transferred or disposed of in any manner other than by will or by the laws of descent or distribution, and during the lifetime of a participant, may be exercised or purchased only by the participant. The Committee may permit the transfer of an award to members of a participant's immediate family.
- **Exercise and Purchase Price Methods**. The Committee determines the permissible methods of exercise or purchase of an award, which may include cash or check, payment by tendering previously acquired shares having an aggregate fair market value equal to the price payable by the participant for the award and any other legal consideration that the Committee deems appropriate or any combination of the foregoing.
- Performance-Based Vesting Conditions. The Committee shall have absolute discretion to determine the vesting conditions that shall apply to an award, including with respect to any performance-based conditions. The performance goals used by the Committee may include, but are not limited, to any one or more of the following measures: Cash Flow, Contract Value, Earnings Per Share, Economic Value Added, Expense Management, Profit, Return on Capital, Return on Equity, Revenue and Total Shareholder Return. Any performance goal used may be measured (1) in absolute terms, (2) in combination with another performance goal or goals (for example, but not by way of limitation, as a ratio or matrix), (3) in relative terms (including, but not limited to, as compared to results for other periods of time, and/or against another company, companies or an index or indices), (4) on a pershare or per-capita basis, (5) against the performance of Gartner as a whole or a specific business unit(s), business segment(s) or product(s), and/or (6) on a pre-tax or after-tax basis. The Committee, in its discretion, will determine whether any significant element(s) or item(s) will be included in or excluded from the calculation of any performance goal with respect to any participants (for example, but not by way of limitation, the effect of mergers and acquisitions). As determined in the discretion of the Committee, achievement of performance goals for a particular award may be calculated in accordance with the Company's financial statements, prepared in accordance with generally accepted accounting principles, or as adjusted for certain costs, expenses, gains and losses to provide non-GAAP measures of operating results.
- *Minimum Vesting Requirement*. Awards granted under the Amended Plan will be subject to a minimum vesting period of one year from the date of grant. Notwithstanding the foregoing, the Committee may permit acceleration of vesting in the event of a participant's death, disability, retirement or in connection with or following change in control, reduction in force, the sale or spin-off of assets or a business unit or as otherwise permitted under the Amended Plan (for example, with respect to substitute awards under the plan or the Committee's authority to accelerate the vesting of awards). In addition, the Committee may grant awards covering 5% or fewer of the shares of Common Stock reserved for issuance under the Amended Plan without regard to the minimum vesting provision.

Stock Options

A stock option is the right to purchase shares of our Common Stock at a fixed exercise price for a fixed period of time. Options granted under the Amended Plan may be incentive stock options, within the meaning of Code Section 422, granted to our employees, or may be nonstatutory stock options. The maximum number of shares of Common Stock (subject to any equitable adjustments as provided under the Amended Plan) that may be issued upon the exercise of an incentive stock option is 12,000,000 shares. Each option is evidenced by an award agreement between us and the optionee, and is subject to the following terms and conditions:



- The Committee determines the number of shares granted to a participant pursuant to a stock option, subject to the Per Person Limits described above.
- The Committee will determine the exercise price of options granted under the Amended Plan, but no options will have an exercise price less than the fair market value of our Common Stock on the date of grant. The exercise price of an incentive stock option granted to a 10% stockholder may not be less than 110% of the fair market value on the date such option is granted.
- The terms of options are determined by the Committee, provided that no option will be exercisable more than ten years after the date of grant. However, with respect to any participant who owns 10% of the voting power of all classes of our outstanding capital stock, the term of an incentive stock option must not exceed five years.
- After termination of one of our employees, directors or consultants, he or she may exercise his or her option for the period of time determined by the Committee and stated in the award agreement.
- Options are ineligible for dividends or dividend equivalents.

Stock Appreciation Rights

A stock appreciation right is the right to receive the appreciation in the fair market value of our Common Stock between the exercise date and the date of grant, for that number of shares of our Common Stock with respect to which the stock appreciation right is exercised. Each award of stock appreciation rights is evidenced by an award agreement specifying the terms and conditions of the award. The Committee determines the exercise price of stock appreciation rights, except that no stock appreciation right may have an exercise price less than the fair market value of the shares on the date of grant. The Committee also determines the vesting schedule, term and other terms and conditions of stock appreciation rights. The Committee also will determine the number of shares granted to a participant pursuant to a stock appreciation right, subject to the Per Person Limits as discussed above. After termination of service with us, a participant will be able to exercise the vested portion of his or her stock appreciation right for the period of time stated in the award agreement. In no event will a stock appreciation right be exercised later than the expiration of its term. While the Committee may, in its sole discretion, pay amounts owed pursuant to a stock appreciation right in cash, shares of our Common Stock or in a combination thereof, historically all stock appreciation rights under the Prior Plan have been stock-settled. Stock appreciation rights are ineligible for dividends or dividend equivalents.

Restricted Stock

Restricted stock awards are awards of shares of our Common Stock that vest in accordance with terms and conditions established by the Committee, which shall be evidenced by an award agreement. The Committee may impose whatever conditions to vesting it determines to be appropriate. The Committee determines the purchase price of any grants of restricted stock. The Committee will determine the number of shares of restricted stock granted to a participant, subject to the Per Person Limits discussed above. The participant generally will have the rights of a stockholder of the Company with respect to the shares of restricted stock and shall be entitled to receive dividends, dividend equivalents and other distributions on such shares; provided, such dividends, dividend equivalents and other distributions shall be subject to the same vesting, transferability and forfeitability conditions as the shares of restricted stock with respect to which they are paid.

Restricted Stock Units

Restricted stock units are awards of a right to receive a payment (in the form of shares, cash, or a combination thereof, as determined by the Committee) equal to shares of Common Stock that vest in accordance with the terms and conditions established by the Committee, which shall be evidenced by an award agreement. The award may be paid out upon vesting or at such other time or times determined by the Committee. Each restricted stock unit has an initial value equal to the fair market value of a share on the date of grant. The Committee will determine the number of shares granted pursuant to a restricted stock unit award, subject to the Per Person Limits as discussed above.

Performance Shares and Performance Units

Performance units and performance shares are awards of a right to receive a payment (in the form of shares, cash, or a combination thereof, as determined by the Committee) only if performance goals and/or other vesting criteria established by the Committee are achieved or the awards otherwise vest. Each performance share corresponds to the value of one share of our stock and the Committee determines the number of shares granted pursuant to a performance share, subject to the Per Person Limits as discussed above. The Committee establishes the initial value of each performance unit on the



date of grant, subject to the Per Person Limits as discussed above. The vesting requirements (which may be solely continued employment) will be determined by the Committee.

Other Share-Based or Cash-Based Awards

Other share-based or cash-based awards are awards that result in a payment to a participant (in the form of cash, shares of equal value, or a combination thereof, as determined by the Committee) if the award vests in accordance with terms and conditions established by the Committee, which shall be evidenced by an award agreement. The Committee may impose whatever conditions to vesting it determines to be appropriate and shall determine the number of shares for each other share-based award and the initial value for each other cash-based award, subject to the Per Person Limits as discussed above. The Committee may also grant dividend equivalents as a form of other share-based or cash-based award under the Amended Plan. Any dividend equivalent rights award in connection with another award may be paid only at the time and to the extent that the shares underlying such other award are distributed. No dividends may be paid on any award (other than as provided above with respect to restricted stock awards) and no dividend equivalents may be paid on stock options or SARs.

Common Stock Equivalents

On a quarterly basis, our non-employee directors receive common stock equivalent awards for 100% of his or her directors' fees, unless the director has elected to receive not more than 50% of such fees in cash. The number of common stock equivalents awarded is equal to the portion of the non-employee director's quarterly compensation that he or she has elected to receive in common stock equivalents divided by the fair market value of our Common Stock on the first business day of each fiscal quarter. The common stock equivalents each represent one share of our Common Stock and are credited to a book-entry account and release upon termination of service, unless the director elects accelerated release.

Other Provisions

Change of Control. If we experience a change of control (as defined in the Amended Plan), the Committee will determine how to treat awards, which may include requiring the successor corporation to assume or substitute an equivalent award for each outstanding award. Any awards that are not irrevocably assumed or substituted for awards of equal or greater value having terms and conditions no less favorable to each participant than those applicable immediately prior to the change of control, or in the case where the Company is the surviving entity, where any outstanding awards are not adjusted as necessary to preserve the value thereof, such awards generally will become fully vested (and, if applicable, exercisable) before the change of control. Awards that are assumed or substituted will not automatically vest, unless determined otherwise by the Committee. For each award that is assumed or substituted, if the participant is terminated without cause (as defined in the Amended Plan) within 12 months following the change in control, the award will fully vest (unless the applicable award agreement prohibits such vesting).

Amendments and Termination. The Board or the Committee generally may amend or terminate the Amended Plan at any time and for any reason. However, as described above, the Board or Committee generally is required to obtain stockholder approval to (1) reprice outstanding options; or (2) institute a program whereby outstanding awards are surrendered or cancelled in exchange for awards of the same type (which may have a lower exercise price or purchase price), awards of a different type and/or cash. In addition, any future amendments will be submitted for stockholder approval if necessary or appropriate to continue the Amended Plan's compliance with NYSE rules. In addition, an amendment will be subject to stockholder approval if the Board or Committee deems such amendment to be a "material amendment," except with respect to such an amendment that will impact awards in the aggregate of no more than 5% of the shares reserved for issuance under the Amended Plan. For purposes of the Board's or the Committee's determination, the following amendments shall be deemed to be "material amendments" for purposes of the prior sentence: (1) material increases to the benefits accrued to participants under the Amended Plan; (2) increases in the number of securities that may be issued under the Amended Plan; (3) material modifications to the requirements for participation in the Amended Plan; and (4) the addition of a new provision allowing the Board or the Committee to waive or let the restrictions lapse at its discretion. The Amended Plan is set to expire on June 1, 2033 (the tenth anniversary of the date that stockholders approve the Amended Plan), unless terminated earlier by the Board or Committee.

Foreign Jurisdictions. To facilitate awards to foreign nationals or to employees employed by us (or certain affiliates) outside the United States, the Committee may approve supplements to, or amendments, restatements or alternative versions of, the Amended Plan without affecting the terms of the Amended Plan for any other purpose; provided that no such supplements, amendments, restatements or alternative versions include any provisions that are inconsistent with the



terms of the Amended Plan, as then in effect, unless the Amended Plan could have been amended to eliminate such inconsistency without further approval by our stockholders.

Incentive Compensation Recoupment Policy. All awards granted under the Amended Plan are subject to the Company's incentive compensation recoupment policy, as in effect from time to time.

Federal Income Tax Consequences

The following is a brief description of the material U.S. federal income tax consequences associated with awards under the Amended Plan. It is based on existing U.S. laws and regulations, and there can be no assurance that those laws and regulations will not change in the future. It does not purport to be complete, and does not discuss the tax consequences of a recipient's death or the provisions of the income tax laws of any municipality, state or foreign country in which the recipient may reside.

Incentive Stock Options. An optionee who is granted an incentive stock option does not recognize taxable income at the time the option is granted or upon its exercise, although the exercise is an adjustment item for alternative minimum tax purposes and may subject the optionee to the alternative minimum tax. Upon a disposition of the shares more than two years after grant of the option and one year after exercise of the option, any gain or loss is treated as long-term capital gain or loss. If these holding periods are not satisfied, the optionee recognizes ordinary income at the time of disposition equal to the difference between the exercise price and the lower of (i) the fair market value of the shares at the date of the option exercise or (ii) the sale price of the shares. Any gain or loss recognized on such a premature disposition of the shares in excess of the amount treated as ordinary income is treated as long-term capital gain or loss, depending on the holding period.

Nonstatutory Stock Options. An optionee does not recognize any taxable income at the time he or she is granted a nonstatutory stock option. Upon exercise, the optionee recognizes taxable income generally measured by the excess of the then fair market value of the shares over the exercise price. Upon a disposition of such shares by the optionee, any difference between the sale price and the optionee's exercise price, to the extent not recognized as taxable income as provided above, is treated as long-term or short-term capital gain or loss, depending on the holding period.

Stock Appreciation Rights. No taxable income is reportable when a stock appreciation right is granted to a participant. Upon exercise, the participant will recognize ordinary income in an amount equal to the fair market value of any shares received and/or the amount of any cash received. Upon a disposition of such shares by the participant, any difference between the sale price and the holder's exercise price, to the extent not recognized as taxable income, is treated as long-term or short-term capital gain or loss, depending on the holding period.

Restricted Stock, Restricted Stock Units, Performance Shares, Performance Units and Common Stock Equivalents. A participant generally will not have taxable income at the time an award of restricted stock, restricted stock units, performance shares, performance units or common stock equivalents is granted. Instead, he or she generally will recognize ordinary income in the first taxable year in which the award (or, if applicable, cash) no longer is subject to substantial risk of forfeiture (i.e., when vested) and is paid. However, a holder of a restricted stock award may elect to recognize income instead at the time he or she receives the award in an amount equal to the fair market value of the shares underlying the award (less any amount paid for the shares) on the date the award is granted. In certain circumstances, payment (i.e., release of shares), and recognition of ordinary income, of a holder of an award other than restricted stock may be subject to a six-month delay under Code Section 409A rules governing deferred compensation. If permitted by the Committee, recipients of awards other than restricted stock may make an advance election to defer payment of vested shares (or, if applicable, cash) and in that case, generally would not recognize ordinary income until the payment date.

Other Awards. For other awards, the participant will generally recognize ordinary income in an amount equal to any cash received and the fair market value of any shares received on the date of payment or the date of delivery of the shares and we will generally be entitled to a corresponding tax deduction.

Tax Withholding. As a condition to the delivery of any shares to the recipient of an award, we may require the recipient to make arrangements for meeting certain tax withholding requirements in connection with the award or withhold or receive shares in satisfaction of a participant's tax obligations; provided that the amount of tax withholding to be satisfied by



Proposal Four: Approval of the Gartner, Inc. Long-Term Incentive Plan

withholding shares will be limited to the maximum individual statutory tax rate in a given jurisdiction (or such lower amount as may be necessary to avoid liability award accounting or any other accounting consequence or cost to the Company).

Section 162(m). In general, Code Section 162(m) denies a publicly held corporation a deduction for U.S. federal income tax purposes for compensation in excess of \$1,000,000 per year per person to its principal executive officer, principal financial officer and the three other executive officers whose compensation is disclosed in its proxy statement as a result of their total compensation, subject to certain exceptions and the limited transition relief provided under the Tax Cuts and Jobs Act.

Section 409A. To the extent applicable, it is intended that the Amended Plan and any awards made under the Amended Plan either be exempt from, or comply with, the provisions of Code Section 409A, including the exceptions for stock rights and short-term deferrals. The Company intends to administer the Amended Plan and any awards made thereunder in a manner consistent with the requirements of Code Section 409A.

Plan Benefits

No awards made under the Amended Plan prior to the date of the Annual Meeting were granted subject to stockholder approval of this proposal. Except for the quarterly common stock equivalent awards that will be granted automatically to our non-employee directors as directors fees on or around July 1, 2023 and the annual restricted stock unit awards that will be granted to our non-employee directors following the Annual Meeting (discussed above), awards granted under the Amended Plan are subject to the discretion of the Committee and are not determinable at this time. The aggregate dollar value of the common stock equivalent awards (setting aside any elections to receive 50% of such awards in cash) and the restricted stock award unit awards to be granted to our non-employee directors that are determinable is approximately \$323,125 and \$2,640,000, respectively. We expect that future grants under the Amended Plan may approximate the value of grants made in prior years under the Prior Plan, but this result could change markedly depending on future circumstances and decisions. Grants under the Prior Plan made in 2022 to our named executive officers are shown in the 2022 Grants of Plan-Based Awards table above. Our executive officers and directors have an interest in this proposal because they are eligible to receive awards under the Amended Plan.

The following table sets forth information with respect to the number of outstanding stock appreciation rights (SARs), timebased restricted stock units (RSUs), performance-based restricted stock units (PSUs) and common stock equivalents that have been granted to the named executive officers and the specified groups set forth below under the Prior Plan as of April 1, 2023. No other types of awards were granted under the Prior Plan during the last fiscal year. On April 1, 2023, the closing price of the underlying shares of our Common Stock traded on the NYSE was \$325.77 per share.

| Name of Individual (and Principal Position) or Group | Number of SARs Granted | Number of RSUs Granted | Number of PSUs (1) | Number of Common Stock Equivalents (2) |
|--|---------------------------------|------------------------------|-----------------------|--|
| Eugene A. Hall, Chief Executive Officer | 814,365 | _ | 683,782 | _ |
| Craig W. Safian, EVP, Chief Financial Officer | 187,782 | 9,053 | 154,865 | _ |
| Alwyn Dawkins, EVP, Global Business Sales | 132,209 | 1,494 | 109,247 | _ |
| Scott Hensel, EVP, Global Services & Delivery | 70,505 | 4,262 | 56,932 | _ |
| Robin Kranich, EVP, Chief Human Resources Officer | 132,209 | 1,494 | 109,247 | _ |
| Jules P. Kaufman, Former EVP, General Counsel & Secretary | 65,250 | 6,234 | 49,312 | _ |
| All Current Executive Officers as a Group | 1,560,166 | 96,767 | 1,309,446 | |
| All Current Directors who are not Executive Officers as a Group | _ | 130,674 | _ | 47,354 |
| Each Nominee for election as a Director | 814,365 | 130,674 | 683,782 | 47,354 |

Proposal Four: Approval of the Gartner, Inc. Long-Term Incentive Plan

| Each Associate of any of such Directors, Executive Officers or Nominees | _ | _ | _ | _ |
|---|---------|-----------|---------|---|
| Each other Person who received or is to receive 5 percent of such options, warrants or rights | _ | _ | _ | _ |
| All Employees, including all Current Officers who are not Executive Officers, as a Group (3) | 647,455 | 2,787,240 | 484,740 | _ |

- (1) The number of shares represents the actual number of shares granted plus the target number of shares for the 2023 award that could be issued underlying the PSU awards. Please see the "Compensation Discussion and Analysis" section of this Proxy Statement for additional details on the PSU awards.
- (2) Please see the "Non-Employee Director Compensation" section of this Proxy Statement for additional details regarding the non-employee director common stock equivalents.
- (3) Represents total awards granted since the adoption of the Prior Plan to all employees (current and former) who received awards under the Prior Plan, other than current executive officers.

Registration with the SEC

If the Amended Plan is approved by our stockholders and becomes effective, we intend to file a Registration Statement on Form S-8 relating to the issuance of shares of Common Stock under the Amended Plan with the SEC pursuant to the Securities Act of 1933, as amended, as soon as practicable after approval of the Amended Plan by our stockholders.

RECOMMENDATION OF OUR BOARD

Our Board unanimously recommends that you vote FOR the approval of the Gartner, Inc. Long-Term Incentive Plan.

PROPOSAL FIVE:

RATIFICATION OF APPOINTMENT OF INDEPENDENT REGISTERED PUBLIC ACCOUNTING FIRM

The Audit Committee of the Board of Directors has appointed KPMG LLP ("KPMG") to serve as the Company's independent registered public accounting firm for the 2023 fiscal year. Additional information concerning the Audit Committee and its activities with KPMG can be found in the Audit Committee Report and the Principal Accountant Fees and Services below.

The Audit Committee is directly responsible for the appointment, compensation and oversight of the Company's independent registered public accounting firm. Ratification by the stockholders of the appointment of KPMG is not required by law, the Company's bylaws or otherwise. However, the Board of Directors is submitting the appointment of KPMG for stockholder ratification to ascertain stockholders' views on the matter. Representatives of KPMG will attend the Annual Meeting to respond to appropriate questions and to make a statement if they desire to do so.

Principal Accountant Fees and Services

The following table presents fees for professional services rendered by KPMG for the integrated audit of the Company's consolidated financial statements and internal control over financial reporting during the years ended December 31, 2022 and 2021, and fees for other services rendered by KPMG during those periods:

| Types of Fees | 2021 (\$) | 2022 (\$) |
|--------------------|-----------|-----------|
| Audit Fees | 5,564,000 | 5,879,991 |
| Audit-Related Fees | 201,000 | 33,419 |
| Tax Fees | 1,156,000 | 1,186,825 |
| All Other Fees | — | — |
| Total Fees | 6,921,000 | 7,100,235 |

Audit Fees

Audit fees relate to professional services rendered by KPMG for the audit of the Company's annual consolidated financial statements contained in its Annual Report on Form 10-K, audit of internal controls over financial reporting, and the review of the Company's quarterly financial statements contained in its Quarterly Reports on Form 10-Q, as well as work performed in connection with statutory and regulatory filings. The amounts noted above include reimbursement for direct out-of-pocket travel and other sundry expenses.

Audit-Related Fees

Audit-related fees relate to professional services for assurance and audit-related services performed for the Company or its subsidiaries but not directly related to the audits. Audit-Related fees include attestation or agreed upon procedures related to certain statutory requirements or local reporting requirements and issuance of the comfort letters related to the Company's debt issuance.

Tax Fees

Tax fees relate to professional services rendered by KPMG for permissible tax compliance in international and domestic locations, tax advice, tax planning, and transfer pricing.

All Other Fees

This category of fees covers all fees for any permissible service not included in the above categories.



Pre-Approval Policies

The Audit Committee's policy is to pre-approve all audit, audit-related and permissible non-audit services provided by KPMG. These services may include domestic and international audit services, audit-related services, tax services and other services. At the beginning of each fiscal year, the Audit Committee pre-approves aggregate fee limits for specific types of permissible services (*e.g.*, domestic and international tax compliance and tax planning services; transfer pricing services, audit-related services and other permissible services) to allow management to engage KPMG expeditiously as needed when projects arise. At each regular quarterly meeting, KPMG and management report to the Audit Committee regarding the services for which the Company has engaged KPMG in the immediately preceding fiscal quarter in accordance with the pre-approved limits, and the related fees for such services as well as year-to-date cumulative fees for KPMG services. Pre-approved limits may be adjusted as necessary during the year, and the Audit Committee may also pre-approve particular services on a case-by-case basis. All services provided by KPMG in 2022 were pre-approved by the Audit Committee.

AUDIT COMMITTEE REPORT

Pursuant to its responsibilities as set forth in the Audit Committee Charter, the Audit Committee has reviewed and discussed with management and with KPMG Gartner's audited consolidated financial statements for the year ended December 31, 2022. The Audit Committee has discussed with KPMG the matters required to be discussed under applicable requirements of the Public Company Accounting Oversight Board (PCAOB) and the Securities and Exchange Commission. The Audit Committee has received the written disclosures and letter from KPMG required by applicable requirements of the PCAOB regarding KPMG's communications with the Audit Committee concerning independence and has discussed with KPMG that firm's independence.

Based on the review and discussions noted above, as well as discussions regarding Gartner's internal control over financial reporting and discussions with Gartner's Internal Audit function, the Audit Committee recommended to the Board of Directors that the audited consolidated financial statements for the year ended December 31, 2022 be included in Gartner's Annual Report on Form 10-K for the fiscal year ended December 31, 2022 for filing with the Securities and Exchange Commission.

Audit Committee of the Board of Directors

Richard J. Bressler Karen E. Dykstra Diana S. Ferguson James C. Smith

RECOMMENDATION OF OUR BOARD

Our Board unanimously recommends that you vote FOR ratification of the appointment of KPMG LLP as the Company's independent registered public accounting firm for the 2023 fiscal year.

SECURITY OWNERSHIP OF CERTAIN BENEFICIAL OWNERS AND MANAGEMENT

Based on our review of information on file with the SEC and our stock records, the following table provides certain information about beneficial ownership of shares of our Common Stock as of April 6, 2023 (including shares that will release or are or will become exercisable within 60 days following April 6, 2023) held by: (i) each person (or group of affiliated persons) which is known by us to own beneficially more than five percent (5%) of our Common Stock; (ii) each of our directors; (iii) each NEO; and (iv) all directors, NEOs and other current executive officers as a group. Percentage computations are based on 79,166,952 shares of Common Stock outstanding on April 6, 2023. Unless otherwise indicated, the address for those listed below is c/o Gartner, Inc., 56 Top Gallant Road, Stamford, CT 06902. The amounts shown do not include CSEs or RSUs that release upon termination of service as a director, or deferred CSEs or RSUs that will not release within 60 days. Since all stock appreciation rights (SARs) are stock-settled (i.e., shares are withheld for the payment of exercise price and taxes), the number of shares ultimately issued upon settlement will be less than the number of SARs exercised. Except as indicated by footnote, and subject to applicable community property laws, the persons named in the table directly own, and have sole voting and investment power with respect to, all shares of Common Stock shown as beneficially owned by them. To the Company's knowledge, none of these shares has been pledged.

| Beneficial Owner | Number of Shares Beneficially Owned | Percent Owned |
|---|---|------------------|
| Peter E. Bisson | 1,743 | * |
| Richard J. Bressler | 31,097 | * |
| Raul E. Cesan (1)(2) | 105,585 | * |
| Karen E. Dykstra | 15,965 | * |
| Diana S. Ferguson | 970 | * |
| Anne Sutherland Fuchs (1) | 18,431 | * |
| William O. Grabe (1) | 29,164 | * |
| José M. Gutiérrez (3) | 230 | * |
| Stephen G. Pagliuca (1) | 66,483 | * |
| Eileen M. Serra (4) | 1,699 | * |
| James C. Smith (1)(5) | 917,189 | 1.2 |
| Eugene A. Hall (6) | 1,374,955 | 1.7 |
| Craig W. Safian (7) | 135,867 | * |
| Alwyn Dawkins (8) | 111,139 | * |
| Scott Hensel (9) | 56,755 | * |
| Robin Kranich (10) | 37,744 | * |
| Jules Kaufman (11) | 33,663 | * |
| All current directors, NEOs and other executive officers as a group (26 persons) (12) | 3,109,797 | 3.9 |
| The Vanguard Group, Inc. (13) 100 Vanguard Blvd., Malvern, PA 19355 | 9,088,343 | 11.5 |
| BlackRock, Inc. (14) 55 East 52nd Street, New York, NY 10055 | 6,228,961 | 7.9 |
| Baron Capital Group, Inc. (15) 767 Fifth Avenue, New York, NY 10153 | 4,904,289 | 6.2 |

* Less than 1%

(1) Includes 893 RSU shares that will release within 60 days.

(2) Includes 30,000 shares held by a family foundation, 8,000 shares held by Family Trust #1 and 4,400 held by Family Trust #2, each as to which Mr. Cesan may be deemed a beneficial owner.

(3) Includes 230 RSU shares that will release within 60 days.

- (4) Includes 700 shares held by a family trust as to which Ms. Serra may be deemed a beneficial owner.
- (5) Includes 709,396 shares held by a family foundation as to which Mr. Smith may be deemed a beneficial owner.
- (6) Includes 229,271 vested and exercisable stock appreciation rights ("SARs").
- (7) Includes 71,585 vested and exercisable SARs.
- (8) Includes 67,018 vested and exercisable SARs.
- (9) Includes 41,903 vested and exercisable SARs.
- (10) Includes 23,133 vested and exercisable SARs.
- (11) Includes 9,112 shares held by family trusts as to which Mr. Kaufman may be deemed a beneficial owner and 12,132 vested and exercisable SARs.
- (12) Includes 6,353 RSUs shares that will release within 60 days, and 551,449 SARs that are, or will become within 60 days, vested and exercisable. Mr. Kaufman is a Named Executive Officer and is included in this table although his employment with the Company terminated on February 15, 2023.
- (13) Beneficial ownership information is based on a Schedule 13G/A filed by The Vanguard Group with the SEC on February 9, 2023. The Vanguard Group has shared voting power over 117,032 shares, sole dispositive power over 8,759,981 shares and shared dispositive power over 328,362 shares.
- (14) Beneficial ownership information is based on a Schedule 13G/A filed by BlackRock, Inc. with the SEC on February 3, 2023. BlackRock, Inc. has sole voting power over 5,445,763 shares and sole dispositive power over 6,228,961 shares.
- (15) Beneficial ownership information is based on a Schedule 13G/A filed by Baron Capital Group, Inc., BAMCO, Inc., a subsidiary of Baron Capital Group, Inc., Baron Capital Management, Inc., a subsidiary of Baron Capital Group, Inc., and Ronald Baron, who owns a controlling interest in Baron Capital Group, Inc., with the SEC on February 14, 2023. BAMCO, Inc. has shared voting power of 4,599,260 shares and shared dispositive power of 4,704,260 shares. Baron Capital Group, Inc. has shared voting power of 4,799,289 shares and shared dispositive power of 4,904,289 shares. Baron Capital Management, Inc. has shared voting power of 200,029 shares. Mr. Baron has shared voting power of 4,799,289 shares and shared dispositive power of 4,904,289 shares.

In addition to the shares shown in the table above, as of April 6, 2023, (1) the following Directors had CSE's that release upon termination of service as a director: Mr. Bisson, 2,943; Mr. Bressler, 20,311; Mr. Cesan, 1,063; Ms. Dykstra, 10,133; Ms. Ferguson, 81; Ms. Fuchs, 29,577; Mr. Grabe, 47,197; Mr. Gutiérrez, 45; Mr. Pagliuca, 1,668; Ms. Serra, 2,215; and Mr. Smith, 0, and (2) the following Directors had RSU's that release upon termination of service as a director: Mr. Bisson, 7,833; Mr. Bressler, 11,108; Mr. Cesan, 0; Ms. Dykstra, 4,347; Ms. Ferguson, 0; Ms. Fuchs, 0; Mr. Grabe, 4,340; Mr. Gutiérrez, 0; Mr. Pagliuca, 0; Ms. Serra, 0; and Mr. Smith, 0. See "Compensation of Directors" on page 8 for a description of CSEs issued to directors.

TRANSACTIONS WITH RELATED PERSONS

Gartner delivers actionable, objective insight to executives and their teams for more than 15,000 enterprises in approximately 90 countries and territories — across all major functions, in every industry and enterprise size. Because of our worldwide reach, it is not unusual for Gartner to engage in ordinary course of business transactions involving the sale of research or consulting services with entities in which one of our directors, executive officers or a greater than 5% owner of our stock, or immediate family member of any of them, may also be a director, executive officer, partner or investor, or have some other direct or indirect interest. We will refer to these transactions generally as related party transactions.

The Audit Committee is charged with monitoring and reviewing issues involving potential conflicts of interest, and reviewing and approving related person transactions. The Audit Committee has adopted written Related Person Transaction Policies and Procedures (the "RPT Policy"), which require the Audit Committee to review and approve transactions in which (i) the aggregate amount involved is or is expected to exceed \$120,000, (ii) the Company or any of its subsidiaries is a participant, and (iii) any related person has a direct or indirect interest. Under the RPT Policy, related persons include (i) any person who is or was during the last fiscal year a director, executive officer, or any nominee for director, (ii) any person owning 5% or more of the Company's Common Stock, and (iii) any immediate family members of such persons. Under the RPT Policy, the Audit Committee has pre-approved several categories of transactions with related persons that are not pre-approved under the Policy, in reviewing and determining whether to approve related person transactions, the Audit Committee takes into account whether the transaction is available to an unaffiliated third party under the same or similar circumstances, the extent of the related person's interest in the transaction, and other factors as the Audit Committee deems appropriate. The Audit Committee will not approve any related person transaction if it determines it to be inconsistent with the interests of the Company and its stockholders.

In addition, the Company maintains a written conflict of interest policy, which is posted on our intranet. The conflict of interest policy prohibits all Gartner employees, including our executive officers, from engaging in any personal, business or professional activity which conflicts with or appears to conflict with their employment responsibilities and from maintaining financial interests in entities that could create an appearance of impropriety in their dealings with the Company. Additionally, the policy prohibits all Gartner employees from entering into agreements on behalf of Gartner with any outside entity if the employee knows that the entity is a related party to a Gartner employee; i.e., that the contract would confer a financial benefit, either directly or indirectly, on a Gartner employee or his or her relatives. All potential conflicts of interest involving Gartner employees must be reported to, and pre-approved by, the General Counsel.

Since January 1, 2022, there were no related party transactions in which any director, executive officer or a greater than 5% owner of our stock, or immediate family member of any of them, had or will have a direct or indirect material interest.

DELINQUENT SECTION 16(a) REPORTS

Section 16(a) of the Exchange Act requires our executive officers, directors and persons who beneficially own more than 10% of our Common Stock to file reports of ownership and changes of ownership with the SEC and to furnish us with copies of the reports they file. To assist with this reporting obligation, the Company prepares and files ownership reports on behalf of its executive officers and directors pursuant to powers of attorney issued by the executive officer or director to the Company. Based solely on our review of these reports, or written representations from certain reporting persons, we believe that during fiscal year 2022, all such reporting persons filed the required reports on a timely basis under Section 16(a), except that (1) a Form 4 was filed late, due to a clerical error, on behalf of Mr. Bressler to report one transaction, and (2) a Form 4 was filed late, due to an administrative error, on behalf of Ms. Fuchs to report one transaction.

PROXY AND VOTING INFORMATION

Information Concerning Proxy Materials and the Voting of Proxies

How can I participate in the 2023 Annual Stockholders' Meeting?

To be admitted to the Annual Meeting, please visit *www.virtualshareholdermeeting.com/IT2023*. Online check-in will be available approximately 15 minutes before the meeting starts. Stockholders of record as of the close of business on April 6, 2023, the Record Date, are entitled to participate in and vote at the Annual Meeting. To participate in the Annual Meeting, including to vote, ask questions, and view the list of registered stockholders as of the Record Date during the Annual Meeting, stockholders of record should go to the meeting website at *www.virtualshareholdermeeting.com/IT2023*, enter the 16-digit control number found on your proxy card or Notice of Internet Availability of Proxy Materials (the "Notice"), and follow the instructions on the website. If your shares are held in street name and your voting instruction form or Notice indicates that you may vote those shares through the *http://www.proxyvote.com* website, then you may access, participate in, and vote at the annual meeting with the 16-digit access code indicated on that voting instruction form or Notice. Otherwise, stockholders who hold their shares in street name should contact their bank, broker or other nominee (preferably at least 5 days before the Annual Meeting) and obtain a "legal proxy" in order to be able to attend, participate in or vote at the Annual Meeting. If you encounter any difficulties accessing the virtual meeting during the check-in or meeting time, please call the technical support number that will be provided on the log-in page.

Stockholders may submit questions during the Annual Meeting. Questions may be submitted during the Annual Meeting at *www.virtualshareholdermeeting.com/IT2023*. The company will try to answer as many questions as possible during the time scheduled. Additional information regarding the question and answer process, including the types and number of questions permitted, and the time allotted for the question and answer session, will be available in the Annual Meeting rules of conduct and procedures, which will be posted at the virtual Annual Meeting website during the Annual Meeting.

Why is it Important to Vote?

Voting your shares is important to ensure that you have a say in the governance of the Company. Additionally, repeated failure to vote may subject your shares to risk of escheatment. Please review the proxy materials and follow the relevant instructions to vote your shares. We hope you will exercise your rights and fully participate as a stockholder in the future of Gartner.

Why Did You Receive a Notice Regarding Availability of Proxy Materials?

The Securities and Exchange Commission ("SEC") rules allow companies to furnish proxy materials to their stockholders via the Internet. This "e-proxy" process expedites stockholders' receipt of proxy materials, while significantly lowering the costs and reducing the environmental impact of our annual meeting. Accordingly, on April 17, 2023, we mailed to our stockholders (other than those who previously have requested printed proxy materials) a Notice. If you received a Notice, you will not receive a printed copy of the proxy materials unless you request one. The Notice provides instructions on how to access our proxy materials for the Annual Meeting on a website, how to request a printed copy of the proxy materials and how to vote your shares. We will mail printed copies of our proxy materials to those stockholders who have already elected to receive printed proxy materials.

If Your Shares Are Held in "Street Name," How Are Your Shares Voted?

If you are the beneficial owner of shares (meaning that your shares are held in the name of a bank, brokerage or other nominee; i.e., "street name" accounts), you may receive a Notice from that firm containing instructions you must follow in order for your shares to be voted. Additionally, brokers are not permitted to vote on certain items, and may elect not to vote on any of the items, unless you provide voting instructions. A broker "non-vote" occurs when a nominee (such as a bank, broker or other nominee) holding shares for a beneficial owner does not vote on a particular item because the nominee does not have discretionary voting power for that particular matter and has not received instructions from the beneficial owner. Broker non-votes will not be tabulated in determining whether any of the items presented at the Annual Meeting has obtained the requisite vote to be approved. We urge you to promptly provide voting instructions to your broker to ensure that your shares are voted on all of the proposals, even if you plan to attend the annual meeting.

If You Are the Holder of Record of Your Shares, How Are Your Shares Voted?

If you are the holder of record of your shares, you will either receive a Notice or printed proxy materials if you have already elected to receive printed materials. The Notice will contain instructions you must follow to vote your shares. If you



Proxy and Voting Information

received proxy materials in paper form, the materials include a proxy card instructing the holder of record how to vote the shares.

How Can You Get Electronic Access to Proxy Materials?

The Notice provides instructions regarding how to view our proxy materials for the Annual Meeting online. Additionally, proxy materials are available on *www.proxyvote.com*, 24 hours a day, seven days a week. You will need the control number(s) located on your Notice to access the proxy materials online.

How Can You Request Paper or Email Copies of Proxy Materials?

If you received a Notice by mail, you will not receive a printed copy of the proxy materials. If you want to receive paper or email copies of the proxy materials, you must request them. There is no charge for requesting a copy. To facilitate timely delivery, please make your request on or before May 20, 2023. To request paper or email copies, stockholders can go to *www.proxyvote.com*, call 1-800-579-1639 or send an email to sendmaterial@proxyvote.com. Please note that if you request materials by email, send a blank email with your control number(s) (located on your Notice) in the subject line.

How Can You Sign Up to Receive Future Proxy Materials Electronically?

You have the option to receive all future proxy statements, proxy cards and annual reports electronically via email or the Internet. If you elect this option, the Company will only mail printed materials to you in the future if you request that we do so. To sign up for electronic delivery, please follow the instructions below under *How Can You Vote* to vote using the Internet and vote your shares. After submitting your vote, follow the prompts to sign up for electronic delivery.

What is "Householding"?

We have adopted "householding" procedures that allow us to deliver proxy materials more cost-effectively. If you are a beneficial owner of shares and you and other residents at your mailing address share the same last name and also own shares of common stock in an account at the same bank, brokerage, or other nominee, your nominee delivered a single Notice or set of proxy materials to your address. This method of delivery is known as householding. Householding reduces the number of mailings you receive, saves on printing and postage costs and helps the environment. Stockholders participating in householding continue to receive separate proxy cards and control numbers for voting electronically.

We will deliver promptly a separate copy of the Notice or proxy materials to a stockholder at a shared address to which a single copy was delivered. A stockholder who received a single Notice or set of proxy materials to a shared address may request a separate copy of the Notice or proxy materials be sent to him or her by contacting in writing to Broadridge Financial Solutions, Inc. ("Broadridge"), Householding Department at 51 Mercedes Way, Edgewood, New York, 11717, or calling 1-866-540-7095. If you would like to opt out of householding for future deliveries of proxy materials, please contact your broker, bank or other nominee.

Beneficial owners of shares who share an address and receive multiple copies of the proxy materials but want to receive only a single copy of these materials in the future should contact their bank, brokerage or other nominee and make this request.

Who Can Vote at the Annual Meeting?

Only stockholders of record at the close of business on April 6, 2023 (the "Record Date") may vote at the Annual Meeting. As of the Record Date, there were 79,166,952 shares of Common Stock outstanding and eligible to be voted. This amount does not include treasury shares which are not voted.

How Can You Vote?

You may vote using one of the following methods:

| ≻ | Internet | You may vote on the Internet up until 11:59 PM Eastern Time on June 1, 2022 by going to the website for Internet voting on the Notice or your proxy card (<i>www.proxyvote.com</i>) and following the instructions on your screen. Have your Notice or proxy card available when you access the web page. If you vote by the Internet, you should not return your proxy card. |
|---|----------------|---|
| * | Telephone | You may vote by telephone by calling the toll-free telephone number on your proxy card (1-800-690-6903), 24 hours a day and up until 11:59 PM Eastern Time on May 31, 2023, and following pre-recorded instructions. Have your proxy card available when you call. If you vote by telephone, you should not return your proxy card. |
| > | Mail | If you received your proxy materials by mail, you may vote by mail by marking the enclosed proxy card, dating and signing it, and returning it in the postage- paid envelope provided or to Vote Processing, c/o Broadridge, 51 Mercedes Way, Edgewood, N.Y. 11717. |
| ≻ | At the meeting | You may vote at the Annual Meeting by visiting www.virtualshareholdermeeting.com/IT2023 and using your control number. |

All shares that have been voted properly by an unrevoked proxy will be voted at the Annual Meeting in accordance with your instructions. If you sign and submit your proxy card, but do not give voting instructions, the shares represented by that proxy will be voted for each proposal as our Board recommends.

How to Revoke Your Proxy or Change Your Vote

A later vote by any means will cancel an earlier vote. You can revoke your proxy or change your vote before your proxy is voted at the Annual Meeting by giving written notice of revocation to: Corporate Secretary, Gartner, Inc., 56 Top Gallant Road, P.O. Box 10212, Stamford, Connecticut 06904-2212; or submitting another timely proxy by the Internet, telephone or mail; or voting at the Annual Meeting. If there is a physical meeting in Stamford, Connecticut and your shares are held in the name of a bank, broker or other holder of record, to vote at the Annual Meeting you must obtain a proxy executed in your favor from your bank, broker or other holder of record and bring it to the Annual Meeting in order to vote. Attendance at the Annual Meeting will not, by itself, revoke your proxy.

How Many Votes You Have

Each stockholder has one vote for each share of our Common Stock owned on the Record Date for all matters being voted on.

Quorum

A quorum is constituted by the presence, in person or by proxy, of holders of our Common Stock representing a majority of the number of shares of Common Stock entitled to vote. Abstentions and broker non-votes (described above) will be considered present to determine a quorum.

Proxy and Voting Information

Votes Required

| Proposal | | Vote Required |
|----------|---|---|
| 1 | Election of each of the twelve nominees to our Board of Directors | Majority of votes cast |
| 2 | Approval, on an advisory basis, of the compensation of our named executive officers | Majority of shares present and entitled to vote |
| 3 | Vote, on an advisory basis, on the frequency of future stockholder advisory votes on the Company's executive compensation | Majority of shares present and entitled to vote |
| 4 | Approval of the Gartner, Inc. Long-Term Incentive Plan | Majority of shares present and entitled to vote |
| 5 | Ratification of the appointment of KPMG LLP as our independent registered public accounting firm for the 2023 fiscal year | Majority of shares present and entitled to vote |

Proposal One: Each nominee must receive more "FOR" votes than "AGAINST" votes to be elected. Abstentions and broker non-votes will have no effect on the outcome of the election. Any nominee who fails to achieve this threshold must tender his or her resignation from the Board pursuant to the Company's majority vote standard.

Proposals Two, Four and Five: The affirmative "FOR" vote of a majority of the votes of shares of Common Stock present in person or represented by proxy and entitled to vote is required to approve Proposal Two—the advisory (non-binding) approval of the Company's executive compensation; Proposal Four – approval of the Gartner, Inc. Long-Term Incentive Plan; and Proposal Five—the ratification of the appointment of KPMG LLP as our independent registered public accounting firm for the fiscal year ending December 31, 2023. For Proposals Two, Four and Five, abstentions have the same effect as "AGAINST" votes. Broker non-votes, if any, will have no effect on the outcome of these matters.

Proposal Three: With respect to Proposal Three - the advisory (non-binding) vote on the frequency of future stockholder advisory votes on executive compensation, a majority of the votes of shares of Common Stock present in person or represented by proxy and entitled to vote is required. If none of the options receives this majority, the alternative receiving the greatest number of votes will be the option considered the selection of stockholders. Abstentions will not be counted in support of any particular frequency. Broker non-votes, if any, will have no effect on the outcome of these matters.

If any other matters are brought properly before the Annual Meeting, the persons named as proxies in the accompanying proxy card will have the discretion to vote on those matters for you. If for any reason any of the nominees is not available as a candidate for director at the Annual Meeting, the persons named as proxies will vote your proxy for such other candidate or candidates as may be nominated by the Board of Directors. As of the date of this Proxy Statement, we were unaware of any other matter to be raised at the Annual Meeting.

What Are the Recommendations of the Board?

The Board of Directors recommends that you vote:

| ~ | FOR | Election of each of the twelve nominees to our Board of Directors |
|--------------|----------|---|
| \checkmark | FOR | Approval, on an advisory basis, of the compensation of our NEOs |
| ~ | ONE YEAR | Vote, on an advisory basis, on the frequency of future stockholder advisory votes on the Company's executive compensation |
| \checkmark | FOR | Approval of the Gartner, Inc. Long-Term Incentive Plan |
| ~ | FOR | Ratification of the appointment of KPMG LLP as our independent registered public accounting firm for the 2023 fiscal year |

Who Is Distributing Proxy Materials and Bearing the Cost of the Solicitation?

This solicitation of proxies is being made by the Board of Directors and we will bear the entire cost of this solicitation, including costs associated with mailing the Notice and related Internet access to proxy materials, the preparation, assembly, printing, and mailing of this Proxy Statement, the proxy card, and any additional solicitation material that we may provide to stockholders. Gartner will request brokerage firms, fiduciaries and custodians holding shares in their names that are beneficially owned by others to solicit proxies from these persons and will pay the costs associated with such activities. The original solicitation of proxies may be supplemented by solicitation by telephone, electronic mail and



other means by our directors, officers and employees. No additional compensation will be paid to these individuals for any such services. We have also retained Georgeson LLC to assist with the solicitation of proxies at an anticipated cost of \$8,000, which will be paid by the Company.

Where can I find the voting results of the Annual Meeting?

We will disclose voting results on a Form 8-K that will be filed with the SEC within four business days after the Annual Meeting, which will also be available on our investor relations website – *https://investor.gartner.com*.

Who Can Answer Your Questions?

If you have questions about this Proxy Statement or the Annual Meeting, please call our Investor Relations Department at (203) 316-6537.

Stockholder Communications

Stockholders and other interested parties may communicate with any of our directors, including our Chairman of the Board, by writing to them c/o Corporate Secretary, Gartner, Inc., 56 Top Gallant Road, P.O. 10212, Stamford, CT 06904-2212. All communications other than those which on their face are suspicious, inappropriate or illegible will be delivered to the director to whom they are addressed.

Available Information

Our website address is *www.gartner.com*. The investor relations section of our website is located at *https:// investor.gartner.com* and contains, under the "Governance Documents" link, which can be found on the "Governance" tab, current electronic printable copies of our:

- CEO & CFO Code of Ethics, which applies to our Chief Executive Officer, Chief Financial Officer, controller and other financial managers
- > Code of Conduct, which applies to all Gartner officers, directors and employees
- Principles and Practices of the Board of Directors, the corporate governance principles that have been adopted by our Board
- Audit Committee Charter
- Compensation Committee Charter
- Governance/Nominating Committee Charter

This information is also available in print to any stockholder who makes a written request to Investor Relations, Gartner, Inc., 56 Top Gallant Road, P.O. Box 10212, Stamford, CT 06904-2212.

Process for Submission of Stockholder Proposals for our 2024 Annual Meeting

The Company has adopted advance notice requirements related to stockholder business, including director nominations. These requirements are contained in our Bylaws, which can be found at *https://investor.gartner.com*, under the "Governance Documents" link, which can be found on the "Governance" tab and are summarized below. This summary is qualified by reference to the full Bylaw provision.

Proposals for Inclusion in our Proxy Statement

To be considered for inclusion in the proxy statement and proxy card for the 2023 Annual Meeting, proposals of stockholders pursuant to Rule 14a-8 under the Securities Exchange Act of 1934 and stockholder director nominations pursuant to the proxy access provisions of the Bylaws must be submitted in writing to the Corporate Secretary, Gartner, Inc., 56 Top Gallant Road, P.O. Box 10212, Stamford, CT 06904-2212, and must be received no later than 6:00 p.m. Eastern Time, on December 18, 2023 and, in the case of a proxy access nomination, no earlier than November 19, 2023. The submission of a stockholder proposal or proxy access nomination does not guarantee that it will be included in our proxy statement.

Other Proposals

If you are a stockholder of record and you want to nominate a director or introduce a proposal on other business at the 2024 Annual Meeting without having it included in our proxy materials, you must deliver written notice no earlier than the



Proxy and Voting Information

close of business on February 2, 2024 and no later than 6:00 p.m. Eastern Time on March 3, 2024; provided, however, that if the date of the 2024 Annual Meeting is more than 30 days before or after the anniversary date of this year's Annual Meeting, then you must deliver your written notice no earlier than the close of business 120 days prior to the 2024 Annual Meeting and no later than the close of business 90 days prior to the 2024 Annual Meeting or the 10th day after the Company publicly announces the date of the 2024 Annual Meeting. The notice of such nomination or proposal must comply with the Bylaws.

If you do not comply with all of the provisions of our advance notice requirements, then your proposal may not be brought before the 2024 Annual Meeting. All stockholder notices should be addressed to the Corporate Secretary, Gartner, Inc., 56 Top Gallant Road, P.O. Box 10212, Stamford, CT 06904-2212. In addition, to comply with Rule 14a-19 under the Exchange Act, the SEC's universal proxy rule, if a stockholder intends to solicit proxies in support of director nominees submitted under the "advance notice" provisions of our bylaws for our 2024 annual meeting, then we must receive proper written notice that sets forth all the information required by Rule 14a-19 under the Exchange Act to the Corporate Secretary of the Company no later than 6:00 p.m. Eastern time on April 2, 2024 (or, if the 2024 annual meeting is called for a date that is more than 30 days before or more than 30 days after the first anniversary of this year's annual meeting, then notice must be provided not later than the close of business on the later of the 60th day prior to the date of the 2024 annual meeting or the 10th day following the day on which public announcement of the date of such meeting is first made by the Company). The notice requirement under Rule 14a-19 is in addition to the applicable advance notice requirements under our bylaws as described above.

Annual Report

A copy of our Annual Report on Form 10-K for the year ended December 31, 2022 (the "2022 10-K") has been filed with the Securities and Exchange Commission and is available at *www.sec.gov*. You may also obtain a copy at *https://investor.gartner.com*. A copy of the 2022 10-K is also contained in our 2022 Annual Report to Stockholders, which accompanies this Proxy Statement. A copy of the 2022 10-K will be mailed, without charge, to any stockholder who makes a written request to Investor Relations, Gartner, Inc., 56 Top Gallant Road, P.O. Box 10212, Stamford, CT 06904-2212.

By Order of the Board of Directors

Dene Hall

Eugene A. Hall Chief Executive Officer

Stamford, Connecticut April 17, 2023

APPENDIX A

GARTNER, INC. LONG-TERM INCENTIVE PLAN (June 1, 2023 Amendment and Restatement)

SECTION 1 BACKGROUND AND PURPOSE

- 1.1 <u>Background and Effective Date</u>. The Plan permits the grant of Nonqualified Stock Options, Incentive Stock Options, Stock Appreciation Rights, Restricted Stock Awards, Performance Units, Performance Shares, and Restricted Stock Units. The Plan originally was effective as of May 29, 2014 and has been previously amended and restated effective as of August 1, 2017 and January 31, 2019. The Plan was approved by the Board on April 13, 2023 and by the Company's stockholders on June 1, 2023 (the "Effective Date").
- 1.2 <u>Purpose of the Plan</u>. The Plan is intended to attract, motivate, and retain (a) employees of the Company and its Affiliates, (b) consultants who provide significant services to the Company and its Affiliates, and (c) directors of the Company who are employees of neither the Company nor of any Affiliate. The Plan also is designed to encourage stock ownership by Participants, thereby aligning their interests with those of the Company's stockholders.

SECTION 2

DEFINITIONS

The following words and phrases shall have the following meanings unless a different meaning is plainly required by the context:

- 2.1 "<u>1933 Act</u>" means the Securities Act of 1933, as amended. Reference to a specific section of the 1933 Act or regulation thereunder shall include such section or regulation, any valid regulation promulgated under such section, and any comparable provision of any future legislation or regulation amending, supplementing or superseding such section or regulation.
- 2.2 "<u>1934 Act</u>" means the Securities Exchange Act of 1934, as amended. Reference to a specific section of the 1934 Act or regulation thereunder shall include such section or regulation, any valid regulation promulgated under such section, and any comparable provision of any future legislation or regulation amending, supplementing or superseding such section or regulation.
- 2.3 "<u>Affiliate</u>" means any corporation or any other entity (including, but not limited to, partnerships and joint ventures) controlling, controlled by, or under common control with the Company.
- 2.4 "<u>Applicable Laws</u>" means the requirements relating to the administration of equity-based awards under U.S. federal and state corporate laws, U.S. federal and state securities laws, the Code, any stock exchange or quotation system on which the Company's common stock is listed or quoted and the applicable laws of any foreign country or jurisdiction where Awards are, or will be, granted under the Plan.
- 2.5 "<u>Award</u>" means, individually or collectively, a grant under the Plan of CSEs, Incentive Stock Options, Nonqualified Stock Options, Other Cash-Based Awards, Other Share-Based Awards, SARs, Restricted Stock Awards, Restricted Stock Units, Performance Units or Performance Shares.
- 2.6 "<u>Award Agreement</u>" means the written agreement (which may be in electronic form) setting forth the terms and conditions applicable to each Award granted under the Plan.
- 2.7 "<u>Board</u>" or "<u>Board of Directors</u>" means the Board of Directors of the Company.
- 2.8 "<u>Cash Flow</u>" means as to any Performance Period, cash generated from operating, financing and other business activities.



- 2.9 "Cause" means the occurrence of any of the following: (a) the Participant's failure to perform the Participant's assigned duties or responsibilities (other than a failure resulting from Disability); (b) gross negligence or serious misconduct by the Participant in connection with the discharge of the duties of the Participant's position; (c) the Participant's use of drugs or alcohol in such a manner as to materially interfere with the performance of the Participant's assigned duties or which the Company believes has had or will have a detrimental effect on the Company; (d) the Participant's commission of (x) a felony, or (y) a misdemeanor that the Company reasonably believes has had or will have a detrimental effect on the Company; or (e) a material violation by the Participant of any written Company employment policy or standard of conduct.
- 2.10 "<u>Change of Control</u>" means the occurrence of any of the events described in (a), (b) or (c) below, but subject to the rules of (d):
 - (a) A change in the ownership of the Company that occurs on the date that any one person, or more than one person acting as a group ("Person"), acquires ownership of the stock of the Company that, together with the stock held by such Person, constitutes more than fifty percent (50%) of the total voting power of the stock of the Company. For purposes of this subsection (a), the acquisition of additional stock by any one Person, who is considered to own more than fifty percent (50%) of the total voting power of the Company will not be considered an additional Change of Control; or
 - (b) A change in the effective control of the Company that occurs on the date that a majority of members of the Board is replaced during any twelve (12) month period by directors whose appointment or election is not endorsed by a majority of the members of the Board prior to the date of the appointment or election; or for purposes of this subsection (b), once any Person is considered to be in effective control of the Company, the acquisition of additional control of the Company by the same Person will not be considered an additional Change of Control; or
 - (c) A change in the ownership of a "substantial portion of the Company's assets", as defined herein. For this purpose, a "substantial portion of the Company's assets" shall mean assets of the Company having a total gross fair market value equal to or more than fifty percent (50%) of the total gross fair market value of all of the assets of the Company immediately prior to such change in ownership. For purposes of this subsection (c), a change in ownership of a substantial portion of the Company's assets occurs on the date that any Person acquires (or has acquired during the twelve (12) month period ending on the date of the most recent acquisition by such person or persons) assets from the Company that constitute a "substantial portion of the Company's assets." For purposes of this subsection (c), the following will not constitute a change in the ownership of a substantial portion of the Company's assets: (A) a transfer to an entity that is controlled by the Company's stockholders immediately after the transfer, or (B) a transfer of assets by the Company to: (1) a stockholder of the Company (immediately before the asset transfer) in exchange for or with respect to the Company's stock, (2) an entity, fifty percent (50%) or more of the total value or voting power of which is owned, directly or indirectly, by the Company, (3) a Person, that owns, directly or indirectly, fifty percent (50%) or more of the total value or voting power of all the outstanding stock of the Company, or (4) an entity, at least fifty percent (50%) of the total value or voting power of which is owned, directly or indirectly, by a Person described in this subsection (c). For purposes of this subsection (c), gross fair market value means the value of the assets of the Company, or the value of the assets being disposed of, determined without regard to any liabilities associated with such assets.
 - (d) For purposes of this Section, the following rules will apply. If an award would constitute "deferred compensation" within the meaning of Section 409A, a transaction will only constitute a Change of Control if the transaction qualifies as a "change of control event" within the meaning of Section 409A. Persons will be considered to be acting as a group if they are owners of a corporation that enters into a merger, consolidation, purchase or acquisition of stock, or similar business transaction with the Company. A transaction will not constitute a Change of Control if its primary purpose is to: (1) change the state of the Company's incorporation, or (2) create a holding company that will be owned in substantially the same proportions by the persons who held the Company's voting securities immediately before such transaction. For purposes of Section 2.10(a), a change in ownership of the Company will not constitute a Change of Control if the stockholders of the Company immediately before such change in ownership, direct or indirect beneficial ownership of fifty percent (50%) or more of the total voting power of the securities of the Company, and such retained ownership is in substantially the same



relative proportions to one another (among the stockholders of the Company immediately before the change in ownership) as their ownership of shares of the Company's voting securities immediately prior to the change in ownership. For this purpose, indirect beneficial ownership shall include, but not be limited to, ownership of the voting securities of one or more corporations or other entities that, directly or indirectly, own the Company.

- 2.11 "<u>Code</u>" means the Internal Revenue Code of 1986, as amended. Reference to a specific section of the Code or regulation thereunder shall include such section or regulation, any valid regulation promulgated under such section, and any comparable provision of any future legislation or regulation amending, supplementing or superseding such section or regulation.
- 2.12 "<u>Committee</u>" means the committee appointed by the Board (pursuant to Section 3.1) to administer the Plan. As of the Effective Date, and until otherwise determined by the Board, the Compensation Committee of the Board will serve as the Committee.
- 2.13 "<u>Common Stock Equivalent</u>" or "<u>CSE</u>" means an Award granted to a Non-employee Director that, pursuant to Section 12, is designated as a CSE.
- 2.14 "<u>Company</u>" means Gartner, Inc., a Delaware corporation, or any successor thereto.
- 2.15 "<u>Consultant</u>" means any consultant, independent contractor, or other person who provides significant services to the Company or its Affiliates, but who is not an Employee or a Director. However, a person shall not be eligible to be granted an Award if inclusion of that person as a Consultant would cause the Awards and/or Shares available under the Plan to be ineligible for registration on a Form S-8 Registration Statement under the 1933 Act.
- 2.16 "<u>Contract Value</u>" means as to any Performance Period, the value attributable to all of the Company's subscriptionrelated research products that recognize revenue on a ratable basis. Contract value is calculated as the annualized value of all subscription research contracts in effect at a specific point in time, without regard to the duration of the contract.
- 2.17 "<u>Director</u>" means any individual who is a member of the Board of Directors of the Company.
- 2.18 "<u>Disability</u>" means a permanent and total disability within the meaning of Section 22(e)(3) of the Code. In the case of Awards other than Incentive Stock Options, the Committee, in its discretion, may determine that a different definition of Disability shall apply in accordance with standards adopted by the Committee from time to time.
- 2.19 "<u>Earnings per Share</u>" means as to any Performance Period, the Company's Profit, divided by the number of common shares outstanding for the Performance Period.
- 2.20 "<u>Economic Value Added</u>" means as to any Performance Period, the Company's Profit, minus average cost of capital employed.
- 2.21 "<u>Expense Management</u>" means as to any Performance Period, the objective goals set by the Committee for expense control.
- 2.22 "<u>Employee</u>" means any employee of the Company or of an Affiliate, whether such employee is so employed at the time the Plan is adopted or becomes so employed subsequent to the adoption of the Plan. Neither service as a Director nor payment of a director's fee by the Company will constitute "employment" by the Company.
- 2.23 "Exchange Program" means a program under which outstanding Awards are amended to provide for a lower Exercise Price or surrendered or cancelled in exchange for (a) Awards with a lower Exercise Price, (b) a different type of Award, (c) cash, or (d) a combination of (a), (b) and/or (c). Notwithstanding the preceding, the term Exchange Program does not include any (i) action described in Sections 4.3 or 4.4 nor (ii) transfer or other disposition permitted under Sections 13.7 and 13.8. The implementation of any Exchange Program is subject to stockholder approval as required under Section 3.2.
- 2.24 "<u>Exercise Price</u>" means the price at which a Share may be purchased by a Participant pursuant to the exercise of an Option or SAR.

- 2.25 "Fair Market Value" means the selling price for Shares on the relevant date, or if there were no sales on such date, the average of the selling prices on the immediately following and preceding trading dates, in either case as reported by the New York Stock Exchange or such other source selected in the discretion of the Committee (or its delegate). As determined in the discretion of the Committee, for this purpose, the selling price may be based on the opening, closing, actual, high, low, or average selling prices of Shares on the relevant date. Unless and until determined otherwise by the Committee, the selling price used for determining Fair Market Value shall be the closing price of a Share on the relevant date. Notwithstanding the preceding, for federal, state, and local income tax reporting purposes, fair market value shall be determined by the Committee (or the Company) in accordance with uniform and nondiscriminatory standards adopted by it from time to time.
- 2.26 "Fiscal Quarter" means a fiscal quarter within a Fiscal Year of the Company.
- 2.27 "Fiscal Year" means the fiscal year of the Company.
- 2.28 "<u>Grant Date</u>" means, with respect to an Award, the date on which the Committee makes the determination granting such Award, or such later date as is determined by the Committee at the time it approves the grant. With respect to an Award granted under the automatic grant provisions of Section 12, "Grant Date" means the applicable date of grant specified in Section 12. The Grant Date of an Award shall not be earlier than the date the Award is approved by the Committee.
- 2.29 "Incentive Stock Option" means an Option to purchase Shares that by its terms qualifies as and is intended to qualify as an incentive stock option within the meaning of Section 422 of the Code.
- 2.30 "<u>Non-employee Director</u>" means a Director who is not an employee of the Company or any Affiliate.
- 2.31 "<u>Non-employee Director Compensation</u>" means the cash retainer and meeting fees that are payable to a Nonemployee Director for service on the Board for a calendar year.
- 2.32 "<u>Nonqualified Stock Option</u>" means an option to purchase Shares that by its terms does not qualify or is not intended to qualify as an Incentive Stock Option.
- 2.33 "Option" means an Incentive Stock Option or a Nonqualified Stock Option.
- 2.34 "<u>Other Cash-Based Award</u>" means a cash Award granted to a Participant under <u>Section 11</u> of the Plan, including cash awarded as a bonus or upon the attainment of Performance Goals or otherwise as permitted under the Plan.
- 2.35 "Other Share-Based Award" means a right or other interest granted to a Participant under the Plan that may be denominated or payable in, valued in whole or in part by reference to, or otherwise based on or related to, Shares, including, but not limited to, unrestricted Shares or dividend equivalents, each of which may be subject to the attainment of Performance Goals or a period of continued employment or other terms or conditions as permitted under the Plan; provided, that, any Other Share-Based Award that is a dividend equivalent relating to another form of award under this Plan shall be subject to the same vesting restrictions as such award.
- 2.36 "<u>Participant</u>" means the holder of an outstanding Award.
- 2.37 "Performance Goals" means the goal(s) (or combined goal(s)) determined by the Committee (in its discretion) to be applicable to a Participant with respect to an Award. As determined by the Committee, the Performance Goals applicable to an Award shall provide for a targeted level or levels of achievement. The Performance Goals may include, but are not limited to, one or more of the following measures: (a) Cash Flow, (b) Contract Value, (c) Earnings Per Share, (d) Economic Value Added, (e) Expense Management, (f) Profit, (g) Return on Capital, (h) Return on Equity, (i) Revenue and (j) Total Shareholder Return. Any Performance Goal used may be measured (1) in absolute terms, (2) in combination with another Performance Goal or Goals (for example, but not by way of limitation, as a ratio or matrix), (3) in relative terms (including, but not limited to, as compared to results for other periods of time, and/or against another company, companies or an index or indices), (4) on a per-share or per-capita basis, (5) against the performance of the Company as a whole or a specific business unit(s), business segment(s) or product(s) of the Company, and/or (6) on a pre-tax or after-tax basis. The Committee, in its discretion, will determine whether any significant element(s) or item(s) will be included in or excluded from the



calculation of any Performance Goal with respect to any Participants (for example, but not by way of limitation, the effect of mergers and acquisitions). As determined in the discretion of the Committee, achievement of Performance Goals for a particular Award may be calculated in accordance with the Company's financial statements, prepared in accordance with generally accepted accounting principles, or as adjusted for certain costs, expenses, gains and losses to provide non-GAAP measures of operating results.

- 2.38 "<u>Performance Period</u>" means any Fiscal Quarter or such other period longer than a Fiscal Quarter, as determined by the Committee in its sole discretion.
- 2.39 "Performance Share" means an Award granted to a Participant pursuant to Section 9.
- 2.40 "Performance Unit" means an Award granted to a Participant pursuant to Section 8.
- 2.41 "Plan" means the Gartner, Inc. 2014 Long-Term Incentive Plan, as set forth in this instrument and as hereafter amended from time to time.
- 2.42 "Profit" means as to any Performance Period, income.
- 2.43 "<u>Restricted Stock</u>" means restricted Shares granted pursuant to a Restricted Stock Award.
- 2.44 "Restricted Stock Award" means an Award granted to a Participant pursuant to Section 7.
- 2.45 "<u>Restricted Stock Unit</u>" means an Award granted to a Participant pursuant to Section 10.
- 2.46 "Return on Capital" means as to any Performance Period, Profit divided by invested capital.
- 2.47 "<u>Return on Equity</u>" means as to any Performance Period, the percentage equal to Profit divided by stockholder's equity.
- 2.48 "<u>Revenue</u>" means as to any Performance Period, net sales.
- 2.49 "<u>Rule 16b-3</u>" means Rule 16b-3 promulgated under the 1934 Act, and any future regulation amending, supplementing or superseding such regulation.
- 2.50 "<u>SAR</u>" or "<u>Stock Appreciation Right</u>" means an Award, granted alone or in connection with a related Option, that pursuant to Section 6 is designated as an SAR.
- 2.51 "Section 16(b)" means Section 16(b) of the 1934 Act.
- 2.52 "<u>Section 16 Person</u>" means an individual who, with respect to Shares, is subject to Section 16 of the 1934 Act and the rules and regulations promulgated thereunder.
- 2.53 "Section 409A" means Section 409A of the Code.
- 2.54 "Shares" means the shares of common stock, par value \$0.0005 per share, of the Company.
- 2.55 "Subsidiary" means any corporation in an unbroken chain of corporations beginning with the Company as the corporation at the top of the chain, but only if each of the corporations below the Company (other than the last corporation in the unbroken chain) then owns stock possessing fifty percent (50%) or more of the total combined voting power of all classes of stock in one of the other corporations in such chain, or if Section 424(f) of the Code is modified after the Effective Date, a "subsidiary corporation" as defined in Section 424(f) of the Code.
- 2.56 "Substitute Award" means an Award granted under the Plan upon the assumption of, or in substitution for, outstanding equity awards granted by a company or other entity in connection with a corporate transaction, such as a merger, combination, consolidation, or acquisition of property or stock; provided, however, that in no event shall the term "Substitute Award" be construed to refer to an award made in connection with the cancellation and repricing of an Option or SAR.

- 2.57 "<u>Tax Obligations</u>" means tax and social insurance liability obligations and requirements in connection with the Awards, including, without limitation, (a) all federal, state, and local taxes (including the Participant's Federal Insurance Contributions Act (FICA) obligation) that are required to be withheld by the Company or the employing Affiliate, (b) the Participant's and, to the extent required by the Company (or Affiliate), the Company's (or Affiliate's) fringe benefit tax liability, if any, associated with the grant, vesting, or exercise of an Award or sale of Shares, and (c) any other Company (or Affiliate) taxes the responsibility for which the Participant has, or has agreed to bear, with respect to such Award (or exercise thereof or issuance of Shares thereunder).
- 2.58 "Termination of Service" means (a) in the case of an Employee, a cessation of the employee-employer relationship between the Employee and the Company or an Affiliate for any reason, including, but not by way of limitation, a termination by resignation, discharge, death, Disability, retirement or the disaffiliation of an Affiliate, but excluding any such termination where there is a simultaneous reemployment by the Company or an Affiliate; (b) in the case of a Consultant, a cessation of the service relationship between the Consultant and the Company or an Affiliate for any reason, including, but not by way of limitation, a termination by resignation, discharge, death, Disability, or the disaffiliation of an Affiliate, but excluding any such termination by resignation, discharge, death, Disability, or the disaffiliation of an Affiliate, but excluding any such termination where there is a simultaneous reengagement of the consultant by the Company or an Affiliate; and (c) in the case of a Non-employee Director, a cessation of the Director's service on the Board for any reason, including, but not by way of limitation, a termination by resignation, death, Disability or non-reelection to the Board. The Committee, in its discretion, may specify in an Award Agreement whether or not a Termination of Service will be deemed to occur when a Participant changes capacities (for example, when an Employee ceases to be such but immediately thereafter becomes a Consultant).
- 2.59 <u>"Total Shareholder Return</u>" means as to any Performance Period, the total return (change in share price, including treatment of dividends, if any, as determined by the Committee) of a Share.

SECTION 3

ADMINISTRATION

- 3.1 <u>The Committee</u>. The Plan shall be administered by the Committee. The Committee shall consist of not less than two (2) Directors who shall be appointed from time to time by, and shall serve at the pleasure of, the Board of Directors. The Committee shall be comprised solely of Directors who are "non-employee directors" under Rule 16b-3.
- 3.2 <u>Authority of the Committee</u>. It shall be the duty of the Committee to administer the Plan in accordance with the Plan's provisions. The Committee shall have all powers and discretion necessary or appropriate to administer the Plan and to control its operation, including, but not limited to, the power to (a) determine which Employees, Consultants and Directors shall be granted Awards, (b) prescribe the terms and conditions of the Awards, (c) interpret the Plan and the Awards, (d) adopt such procedures and subplans as are necessary or appropriate for the purpose of satisfying applicable foreign laws or for qualifying for favorable tax treatment under applicable foreign laws, (e) adopt rules for the administration, interpretation and application of the Plan as are consistent therewith, and (f) interpret, amend or revoke any such rules. Notwithstanding the preceding, the Committee shall not implement an Exchange Program without the approval of the holders of a majority of the Shares that are present in person or by proxy and entitled to vote at any Annual or Special Meeting of Stockholders of the Company.
- 3.3 <u>Delegation by the Committee</u>. The Committee, in its sole discretion and on such terms and conditions as it may provide, may delegate all or any part of its authority and powers under the Plan to one or more Directors or officers of the Company, except that the Committee may not delegate all or any part of its authority under the Plan with respect to Awards granted to any individual who is subject to Section 16(b). To the extent of any delegation by the Committee, references to the Committee in this Plan and any Award Agreement shall be deemed also to include reference to the applicable delegate(s).
- 3.4 <u>Decisions Binding</u>. All interpretations, determinations and decisions made by the Committee, the Board, and any delegate of the Committee pursuant to the provisions of the Plan shall be final, conclusive, and binding on all persons, and shall be given the maximum deference permitted by law.

SECTION 4

SHARES SUBJECT TO THE PLAN

- 4.1 <u>Number of Shares</u>. Subject to adjustment as provided in Section 4.3, the total number of Shares available for issuance under the Plan shall not exceed 12,000,000 Shares, equal to the up to 8,000,000 Shares authorized for grant under the Plan as of April 1, 2023 prior to the date the Plan was amended and restated, plus 4,000,000 new Shares. Shares granted under the Plan may be either authorized but unissued Shares or treasury Shares.
- 4.2 <u>Return of Certain Shares</u>. If an Award expires without having been exercised in full, or is forfeited to or repurchased by the Company due to failure to vest, the unpurchased, forfeited or repurchased Shares will become available for future grant or sale under the Plan (unless the Plan has terminated). Upon exercise of an Option or Stock Appreciation Right settled in Shares, the gross number of Shares covered by the portion of the Award so exercised will cease to be available under the Plan. Shares used to pay the exercise or purchase price of an Award and/or to satisfy the tax withholding obligations related to an Award will not become available for future grant or sale under the Plan. To the extent an Award under the Plan is paid out in cash rather than Shares, such cash payment will not reduce the number of Shares available for issuance under the Plan. Shares purchased by the Company in the open market with proceeds from Option exercises will not be added to the Share reserve under the Plan. Notwithstanding the foregoing provisions of this Section 4.2, subject to adjustment provided in Section 4.3, the maximum number of Shares that may be issued upon the exercise of Incentive Stock Options will equal 12,000,000 Shares.
- 4.3 <u>Adjustments in Awards and Authorized Shares</u>. In the event that any dividend (other than regular, ongoing dividends) or other distribution (whether in the form of cash, Shares, other securities, or other property), recapitalization, stock split, reverse stock split, reorganization, merger, consolidation, split-up, spin-off, combination, repurchase, or exchange of Shares or other securities of the Company, or other change in the corporate structure of the Company affecting the Shares such that an adjustment is determined by the Committee (in its sole discretion) to be appropriate in order to prevent dilution or enlargement of the benefits or potential benefits intended to be made available under the Plan, then the Committee shall, in such manner as it may deem equitable, adjust the number, type and class of shares (or other equity interests) that may be delivered under the Plan, the number, type class, and price of shares (or other equity interests) subject to outstanding Awards, and the numerical limits of Sections 5.1, 6.1, 7.1, 8.1, 9.1, 10.1 and 11.1. Notwithstanding the preceding, the number of shares (or other equity shall be a whole number.
- 4.4 <u>Change of Control.</u> In the event of a Change of Control, each outstanding Award will be treated as the Committee (in its discretion) determines, including, without limitation, that each Award be assumed or an equivalent option or right be substituted by the successor corporation or a parent or Subsidiary of the successor corporation. The Committee will not be required to treat all Awards similarly in the transaction.
- Non-Assumption of Awards. If, in connection with a Change of Control, (i) the successor corporation (or a parent 4.4.1 or Subsidiary of the successor corporation) does not irrevocably assume or substitute outstanding Awards with awards of equal or greater value having terms and conditions no less favorable to each Participant than those applicable to the Awards immediately prior to the Change of Control or (ii) the Company is the surviving entity, but adjustments necessary to preserve the value of outstanding Awards have not been made, with respect to such Awards and no later than immediately prior to the Change of Control: (a) each Participant will vest fully in, and have the right to exercise, all of such Awards that are Options and Stock Appreciation Rights, including Shares as to which such Awards would not otherwise be vested or exercisable, (b) all other such Awards that are not Options or SARs will fully vest and any applicable restrictions will lapse, and (c) with respect to Awards with performancebased vesting, all performance goals or other vesting criteria will be deemed achieved at one hundred percent (100%) of the target levels of performance applicable to such Awards, and all other terms and conditions met. In addition, if an Option or SAR granted is not assumed or substituted in the event of a Change of Control, the Option or Stock Appreciation Right will terminate upon the Change of Control provided that either (1) before the Change of Control, the Committee notifies the Participant in writing or electronically that the Option or SAR will be exercisable for a period of time determined by the Committee in its sole discretion, or (2) immediately after the Change of Control, the Participant receives a cash payment equal to the Fair Market Value (calculated at the time of the Change of Control) of the Shares covered by the Option or SAR, minus the Exercise Price of the Shares



covered by the Option or SAR. All Awards that become fully vested pursuant to this Section 4.4.1 will terminate and expire upon the occurrence of the Change of Control.

- Assumption. For the purposes of this Section 4.4, an Award will be considered assumed if, following the Change 4.4.2 of Control, the Award confers the right to purchase or receive, for each Share subject to the Award immediately prior to the Change of Control, the consideration (whether stock, cash, or other securities or property) received in the Change of Control by holders of Shares held on the effective date of the transaction (and if holders were offered a choice of consideration, the type of consideration chosen by the greatest number of holders of outstanding Shares); provided, however, that if such consideration received in the Change of Control is not solely common stock of the successor corporation or its parent, the Committee may, with the consent of the successor corporation, provide for the consideration to be received upon the exercise of an Option or SAR or upon the payout of any other Award, for each Share subject to such Award, to be solely common stock of the successor corporation or its parent equal in fair market value to the per share consideration received by holders of Shares in the Change of Control. Notwithstanding anything in this Section 4.4 to the contrary, an Award that vests, is earned or paid-out upon the satisfaction of one or more performance goals will not be considered assumed if the Company or its successor modifies any of such performance goals without the Participant's consent; provided, however, a modification to such performance goals only to reflect the successor corporation's post-Change of Control corporate structure will not be deemed to invalidate an otherwise valid Award assumption.
- 4.5 Substitute Awards. Substitute Awards shall not reduce the Shares authorized for grant under the Plan, nor shall Shares subject to a Substitute Award be added to the Shares available for Awards under the Plan under the share recycling provisions in <u>Section 4.2</u>. In the event that a company acquired by the Company or any Affiliate or with which the Company or any Affiliate combines has shares available under a pre-existing plan approved by stockholders and not adopted in contemplation of such acquisition or combination, the shares available for grant pursuant to the terms of such pre-existing plan (as adjusted, to the extent appropriate, using the exchange ratio or other adjustment or valuation ratio or formula used in such acquisition or combination to determine the consideration payable to the holders of common stock of the entities party to such acquisition or combination) may be used for Awards under the Plan and shall not reduce the Shares authorized for grant under the Plan; provided that Awards using such available Shares shall not be made after the date awards or grants could have been made under the terms of the pre-existing plan, absent the acquisition or combination, and shall only be made to individuals who were not employed by or providing services to the Company or its Affiliates immediately prior to such acquisition or combination.

SECTION 5

STOCK OPTIONS

- 5.1 <u>Grant of Options</u>. Subject to the terms and provisions of the Plan, Options may be granted to Employees, Directors and Consultants at any time and from time to time as determined by the Committee in its sole discretion. The Committee, in its sole discretion, shall determine the number of Shares subject to each Option, provided that during any Fiscal Year, no Participant shall be granted Options (and/or SARs) covering more than a total of 2,000,000 Shares. The Committee may grant Incentive Stock Options, Nonqualified Stock Options, or a combination thereof.
- 5.2 <u>Award Agreement</u>. Each Option shall be evidenced by an Award Agreement that shall specify the Exercise Price, the expiration date of the Option, the number of Shares covered by the Option, any conditions to exercise the Option, and such other terms and conditions as the Committee, in its discretion, shall determine. The Award Agreement shall also specify whether the Option is intended to be an Incentive Stock Option or a Nonqualified Stock Option.
- 5.3 <u>Exercise Price</u>. Subject to the provisions of this Section 5.3, the Exercise Price for each Option shall be determined by the Committee in its sole discretion.
- 5.3.1 <u>Nonqualified Stock Options</u>. The Exercise Price of each Nonqualified Stock option shall be determined by the Committee in its discretion but shall be not less than one hundred percent (100%) of the Fair Market Value of a Share on the Grant Date.

- 5.3.2 Incentive Stock Options. In the case of an Incentive Stock Option, the Exercise Price shall be not less than one hundred percent (100%) of the Fair Market Value of a Share on the Grant Date; provided, however, that if on the Grant Date, the Employee (together with persons whose stock ownership is attributed to the Employee pursuant to Section 424(d) of the Code) owns stock possessing more than 10% of the total combined voting power of all classes of stock of the Company or any of its Subsidiaries, the Exercise Price shall be not less than one hundred and ten percent (110%) of the Fair Market Value of a Share on the Grant Date.
- 5.3.3 <u>Substitute Options</u>. Notwithstanding the other provisions of this Section 5.3, in the event that the Company or a Subsidiary consummates a transaction described in Section 424(a) of the Code (e.g., the acquisition of property or stock from an unrelated corporation), persons who become Employees, Non-employee Directors or Consultants on account of such transaction may be granted Options in substitution for options granted by their former employer. If such substitute Options are granted, the Committee, in its sole discretion and consistent with Section 424(a) of the Code, may determine that such substitute Options shall have an Exercise Price less than one hundred percent (100%) of the Fair Market Value of the Shares on the Grant Date; provided, however, the grant of such substitute Option shall not constitute a "modification" as defined in Code Section 424(h)(3) and the applicable Treasury Regulations.
- 5.4 Expiration of Options.
- 5.4.1 <u>Expiration Dates</u>. Each Option shall terminate no later than the first to occur of the following events:
 - (a) The date for termination of the Option set forth in the Award Agreement; or
 - (b) The expiration of ten (10) years from the Grant Date.
- 5.4.2 <u>Committee Discretion</u>. Subject to the ten (10)-year limit of Section 5.4.1, the Committee, in its sole discretion, (a) shall provide in each Award Agreement when each Option expires and becomes unexercisable, and (b) may, after an Option is granted, extend the maximum term of the Option (subject to Section 5.8.4 regarding Incentive Stock Options). With respect to the Committee's authority in Section 5.4.2(b), if, at the time of any such extension, the Exercise Price of the Option is less than the Fair Market Value of a Share, the extension shall, unless otherwise determined by the Committee, be limited to the earlier of (1) the maximum term of the Option as set by its originals terms, or (2) ten (10) years from the Grant Date. Unless otherwise determined by the Committee, any extension of the term of an Option pursuant to this Section 5.4.2 shall comply with Section 409A to the extent applicable.
- 5.5 <u>Exercisability of Options</u>. Options granted under the Plan shall be exercisable at such times and be subject to such restrictions and conditions as the Committee shall determine in its sole discretion (but subject to Section 13.12). An Option may not be exercised for a fraction of a Share. After an Option is granted, the Committee, in its sole discretion (but subject to Section 13.12), may accelerate the exercisability of the Option.
- 5.6 <u>Payment</u>. In order to exercise an Option, the Participant shall give notice in the form specified by the Company and follow such procedures as the Company (or its designee) may specify from time to time. Exercise of an Option also requires that the Participant make arrangements satisfactory to the Company for full payment of the Exercise Price for the Shares. All exercise notices shall be given in the form and manner specified by the Company from time to time.

The Exercise Price shall be payable to the Company in full in cash or its equivalent. The Committee, in its sole discretion, also may permit exercise (a) by tendering previously acquired Shares having an aggregate Fair Market Value at the time of exercise equal to the total Exercise Price, or (b) by any other means which the Committee, in its sole discretion, determines to both provide legal consideration for the Shares, and to be consistent with the purposes of the Plan. As soon as practicable after receipt of a notification of exercise satisfactory to the Company and full payment for the Shares purchased, the Company shall deliver to the Participant (or the Participant's designated broker), Share certificates (which may be in book entry form) representing such Shares. Until the Shares are issued (as evidenced by the appropriate entry on the books of the Company or of a duly authorized transfer agent of the Company), no right to vote or receive dividends or dividend equivalents or to any other rights as a stockholder will exist with respect to the Shares subject to an Option, notwithstanding the exercise of the Option. The Company will issue (or cause to be issued) such Shares promptly after the Option is exercised. No



adjustment will be made for a dividend, dividend equivalent or other right for which the record date is prior to the date the Shares are issued following the Option's exercise, except as provided in Section 4.3 of the Plan.

5.7 <u>Restrictions on Share Transferability</u>. The Committee may impose such restrictions on any Shares acquired pursuant to the exercise of an Option as it may deem advisable, including, but not limited to, restrictions related to applicable federal securities laws, the requirements of any national securities exchange or system upon which Shares are then listed or traded, or any blue sky or state securities laws.

5.8 Certain Additional Provisions for Incentive Stock Options.

- 5.8.1 <u>Exercisability</u>. The aggregate Fair Market Value (determined on the Grant Date(s)) of the Shares with respect to which Incentive Stock Options are exercisable for the first time by any Employee during any calendar year (under all plans of the Company and its Subsidiaries) shall not exceed \$100,000.
- 5.8.2 <u>Termination of Service</u>. No Incentive Stock Option may be exercised more than three (3) months after the Participant's Termination of Service for any reason other than Disability or death, unless (a) the Participant dies during such three-month period, and/or (b) the Award Agreement or the Committee permits later exercise (in which case the Option instead may be deemed to be a Nonqualified Stock Option). No Incentive Stock Option may be exercised more than one (1) year after the Participant's Termination of Service on account of Disability, unless (a) the Participant dies during such one-year period, and/or (b) the Award Agreement or the Committee permit later exercise (in which case the option instead may be deemed to be a Nonqualified Stock Option).
- 5.8.3 <u>Employees Only</u>. Incentive Stock Options may be granted only to persons who are employees of the Company or a Subsidiary on the Grant Date.
- 5.8.4 <u>Expiration</u>. No Incentive Stock Option may be exercised after the expiration of ten (10) years from the Grant Date; provided, however, that if the Option is granted to an Employee who, together with persons whose stock ownership is attributed to the Employee pursuant to Section 424(d) of the Code, owns stock possessing more than 10% of the total combined voting power of all classes of the stock of the Company or any of its Subsidiaries, the Option may not be exercised after the expiration of five (5) years from the Grant Date.
- 5.8.5 <u>Leave of Absence</u>. For purposes of Incentive Stock Options, no leave of absence may exceed three (3) months, unless reemployment upon expiration of such leave is guaranteed by statute or contract. If reemployment upon expiration of a leave of absence approved by the Company is not so guaranteed, then six (6) months following the first (1st) day of such leave, any Incentive Stock Option held by the Participant will cease to be treated as an Incentive Stock Option and will be treated for tax purposes as a Nonqualified Stock Option.

SECTION 6

STOCK APPRECIATION RIGHTS

- 6.1 <u>Grant of SARs</u>. Subject to the terms and conditions of the Plan, a SAR may be granted to Employees, Directors and Consultants at any time and from time to time as shall be determined by the Committee, in its sole discretion.
- 6.1.1 <u>Number of Shares</u>. The Committee shall have complete discretion to determine the number of SARs granted to any Participant, provided that during any Fiscal Year, no Participant shall be granted SARs (and/or Options) covering more than a total of 2,000,000 Shares.
- 6.1.2 Exercise Price and Other Terms. The Committee, subject to the provisions of the Plan, shall have complete discretion to determine the terms and conditions of SARs granted under the Plan. The Exercise Price of each SAR shall be determined by the Committee in its discretion but shall not be less than one hundred percent (100%) of the Fair Market Value of a Share on the Grant Date. Notwithstanding the foregoing, SARs may be granted with a per Share Exercise Price of less than one hundred percent (100%) of the Fair Market Value per Share on the Grant Date pursuant to the rules of Section 5.3.3, which also shall apply to SARs.

- 6.2 <u>SAR Agreement</u>. Each SAR grant shall be evidenced by an Award Agreement that shall specify the Exercise Price, the term of the SAR, the conditions of exercise, and such other terms and conditions as the Committee, in its sole discretion, shall determine (but subject to Section 13.12).
- 6.3 <u>Expiration of SARs.</u> An SAR granted under the Plan shall expire upon the date determined by the Committee, in its sole discretion, and set forth in the Award Agreement. Notwithstanding the foregoing, the rules of Section 5.4 also shall apply to SARs.
- 6.4 <u>Payment of SAR Amount.</u> Upon exercise of an SAR, a Participant shall be entitled to receive payment from the Company in an amount determined by multiplying:
 - (a) The difference between the Fair Market Value of a Share on the date of exercise over the Exercise Price; times
 - (b) The number of Shares with respect to which the SAR is exercised. At the discretion of the Committee, the payment upon SAR exercise may be in cash, in Shares of equivalent value, or in some combination thereof.

No adjustment will be made for a dividend, dividend equivalent or other right for which the record date is prior to the date the Shares are issued under the SAR, except as provided in Section 4.3 of the Plan.

SECTION 7

RESTRICTED STOCK AWARDS

- 7.1 <u>Grant of Restricted Stock Awards</u>. Subject to the terms and provisions of the Plan, the Committee, at any time and from time to time, may grant Shares of Restricted Stock to Employees, Directors and Consultants as the Committee, in its sole discretion, shall determine. The Committee, in its sole discretion, shall determine the number of Shares to be granted to each Participant, provided that during any Fiscal Year, no Participant shall receive more than a total of 1,000,000 Shares of Restricted Stock (and/or Performance Shares, Restricted Stock Units or Other Share-Based Awards).
- 7.2 <u>Restricted Stock Award Agreement</u>. Each Restricted Stock Award shall be evidenced by an Award Agreement that shall specify any vesting conditions, the number of Shares granted, and such other terms and conditions as the Committee, in its sole discretion, shall determine (but subject to Section 13.12). Unless the Committee (or its designee(s)) determine otherwise, Shares of Restricted Stock shall be held by the Company as escrow agent until the restrictions on such Shares have lapsed.
- 7.3 <u>Transferability</u>. Except as provided in this Section 7 or Section 13.8, Shares of Restricted Stock may not be sold, transferred, pledged, assigned, or otherwise alienated or hypothecated until the end of the applicable vesting period.
- 7.4 <u>Other Restrictions</u>. The Committee, in its sole discretion, may impose such other restrictions on Shares of Restricted Stock as it may deem advisable or appropriate, in accordance with this Section 7.4. The Committee may set restrictions based upon the Participant's continued employment or service with the Company and its Affiliates, the achievement of specific performance objectives (Company-wide, departmental, or individual), applicable federal or state securities laws, or any other basis determined by the Committee in its discretion (for example, but not by way of limitation, continuous service as an Employee, Director or Consultant).
- 7.4.1 <u>Legend on Certificates</u>. The Committee, in its discretion, may require that a legend be placed on the certificates representing Restricted Stock to give appropriate notice of the applicable restrictions.
- 7.5 <u>Removal of Restrictions</u>. Except as otherwise provided in this Section 7, Shares of Restricted Stock covered by each Restricted Stock Award shall be released from escrow as soon as practicable after the last day of the vesting period. The Committee, in its discretion and subject to Section 13.12, may accelerate the time at which any restrictions shall lapse or be removed. After the restrictions have lapsed, the Participant shall be entitled to have any legend(s) under Section 7.4.3 removed from the Participant's Share certificate(s), and the Shares shall be freely transferable by the Participant. The Committee (in its discretion) may establish procedures regarding the

release of Shares from escrow and the removal of legends, as necessary or appropriate to minimize administrative burdens on the Company.

- 7.6 <u>Voting Rights</u>. During the vesting period, Participants holding Shares of Restricted Stock granted hereunder may exercise full voting rights with respect to those Shares, unless the Committee determines otherwise.
- 7.7 <u>Dividends, Dividend Equivalents and Other Distributions</u>. During the vesting period, Participants holding Shares of Restricted Stock shall be entitled to receive all dividends, dividend equivalents and other distributions paid with respect to such Shares unless otherwise provided in the Award Agreement. Any such dividends, dividend equivalents or other distributions shall be subject to the same vesting, transferability and forfeitability conditions as the Shares of Restricted Stock with respect to which they are paid.
- 7.8 <u>Return of Restricted Stock to Company</u>. On the date set forth in the Award Agreement, the Restricted Stock for which restrictions have not lapsed shall be forfeited to the Company and, except as otherwise determined by the Committee and subject to Section 4.2, again shall become available for grant under the Plan.

SECTION 8

PERFORMANCE UNITS

- 8.1 <u>Grant of Performance Units</u>. Performance Units may be granted to Employees, Directors and Consultants at any time and from time to time, as shall be determined by the Committee, in its sole discretion. The Committee shall have complete discretion in determining the number of Performance Units granted to each Participant provided that during any Fiscal Year, no Participant shall receive Performance Units having an initial value greater than \$5,000,000 (and/or Other Cash-Based Awards).
- 8.2 <u>Value of Performance Units</u>. Each Performance Unit shall have an initial value that is established by the Committee on or before the Grant Date.
- 8.3 <u>Performance Objectives and Other Terms</u>. The Committee, in its discretion, shall set performance objectives or other vesting criteria (subject to Section 13.12) that, depending on the extent to which they are met, will determine the number or value of Performance Units that will be paid out to the Participants. Each Award of Performance Units shall be evidenced by an Award Agreement that shall specify any applicable Performance Period, and such other terms and conditions as the Committee, in its sole discretion, shall determine. The Committee may set performance objectives or vesting criteria based upon the achievement of Company-wide, departmental, or individual goals, applicable federal or state securities laws, or any other basis determined by the Committee in its discretion (for example, but not by way of limitation, continuous service as an Employee, Director or Consultant).
- 8.4 <u>Earning of Performance Units</u>. After the applicable Performance Period has ended, the holder of Performance Units shall be entitled to receive a payout of the number of Performance Units earned by the Participant over the Performance Period, to be determined as a function of the extent to which the corresponding performance objectives have been achieved. After the grant of a Performance Unit, the Committee, in its sole discretion (but subject to Section 13.12), may reduce or waive any performance objectives for such Performance Unit and may accelerate the time at which any restrictions will lapse or be removed.
- 8.5 Form and Timing of Payment of Performance Units. Payment of earned Performance Units shall be made as soon as practicable after the expiration of the applicable Performance Period (subject to any deferral permitted under Section 13.1), or as otherwise provided in the applicable Award Agreement or as required by Applicable Laws. The Committee, in its sole discretion, may pay earned Performance Units in the form of cash, in Shares (which have an aggregate Fair Market Value equal to the value of the earned Performance Units at the close of the applicable Performance Period) or in a combination thereof.
- 8.6 <u>Cancellation of Performance Units</u>. On the date set forth in the Award Agreement, all unearned or unvested Performance Units shall be forfeited to the Company, and, except as otherwise determined by the Committee and subject to Section 4.2, again shall be available for grant under the Plan.

SECTION 9

PERFORMANCE SHARES

- 9.1 <u>Grant of Performance Shares</u>. Performance Shares may be granted to Employees, Directors and Consultants at any time and from time to time, as shall be determined by the Committee, in its sole discretion. The Committee shall have complete discretion in determining the number of Performance Shares granted to each Participant, provided that during any Fiscal Year, no Participant shall be granted more than a total of 1,000,000 Performance Shares (and/or Shares of Restricted Stock, Restricted Stock Units or Other Share-Based Awards), with the number of Performance Shares for purposes of such limit (and the corresponding limits set forth under Sections 7.1, 10.1 and 11.1) being determined based on the target number of Shares underlying such award.
- 9.2 <u>Value of Performance Shares.</u> Each Performance Share shall have an initial value equal to the Fair Market Value of a Share on the Grant Date.
- 9.3 <u>Performance Share Agreement</u>. Each Award of Performance Shares shall be evidenced by an Award Agreement that shall specify any vesting conditions, the number of Performance Shares granted, and such other terms and conditions as the Committee, in its sole discretion, shall determine.
- 9.4 <u>Performance Objectives and Other Terms</u>. The Committee, in its discretion, shall set performance objectives or other vesting criteria (subject to Section 13.12) that, depending on the extent to which they are met, will determine the number or value of Performance Shares that will be paid out to the Participants. Each Award of Performance Shares shall be evidenced by an Award Agreement that shall specify the Performance Period, and such other terms and conditions as the Committee, in its sole discretion, shall determine. The Committee may set performance objectives or vesting criteria based upon the achievement of Company-wide, departmental, or individual goals, applicable federal or state securities laws, or any other basis determined by the Committee in its discretion (for example, but not by way of limitation, continuous service as an Employee, Director or Consultant).
- 9.5 <u>Earning of Performance Shares</u>. After the applicable Performance Period has ended, the holder of Performance Shares shall be entitled to receive a payout of the number of Performance Shares earned by the Participant over the Performance Period, to be determined as a function of the extent to which the corresponding performance objectives have been achieved. After the grant of a Performance Share, the Committee, in its sole discretion, may reduce or waive any performance objectives for such Performance Share and may accelerate the time at which any restrictions will lapse or be removed (but in all cases subject to Section 13.12).
- 9.6 Form and Timing of Payment of Performance Shares. Payment of vested Performance Shares shall be made as soon as practicable after the expiration of the applicable Performance Period (subject to any deferral permitted under Section 13.1), or as otherwise provided in the applicable Award Agreement or as required by Applicable Laws. The Committee, in its sole discretion, may pay earned Performance Shares in the form of cash, in Shares or in a combination thereof.
- 9.7 <u>Cancellation of Performance Shares.</u> On the date set forth in the Award Agreement, all unvested Performance Shares shall be forfeited to the Company, and except as otherwise determined by the Committee and subject to Section 4.2, again shall be available for grant under the Plan.

SECTION 10

RESTRICTED STOCK UNITS

- 10.1 <u>Grant of Restricted Stock Units</u>. Restricted Stock Units may be granted to Employees, Directors and Consultants at any time and from time to time, as shall be determined by the Committee, in its sole discretion. The Committee shall have complete discretion in determining the number of Restricted Stock Units granted to each Participant, provided that during any Fiscal Year, no Participant shall be granted more than a total of 1,000,000 Restricted Stock Units (and/or Shares of Restricted Stock, Performance Shares or Other Share-Based Awards).
- 10.2 <u>Value of Restricted Stock Units</u>. Each Restricted Stock Unit shall have an initial value equal to the Fair Market Value of a Share on the Grant Date.

- 10.3 <u>Restricted Stock Unit Agreement</u>. Each Award of Restricted Stock Units shall be evidenced by an Award Agreement that shall specify any vesting conditions, the number of Restricted Stock Units granted, and such other terms and conditions as the Committee, in its sole discretion, shall determine.
- 10.4 <u>Vesting and Other Terms</u>. The Committee, in its discretion, shall set performance objectives or other vesting criteria (subject to Section 13.12) that, depending on the extent to which they are met, will determine the number or value of Restricted Stock Units that will be paid out to the Participants. Each Award of Restricted Stock Units shall be evidenced by an Award Agreement that shall specify the Performance Period, and such other terms and conditions as the Committee, in its sole discretion, shall determine. The Committee may set performance objectives or vesting criteria based upon the achievement of Company-wide, departmental, or individual goals, applicable federal or state securities laws, or any other basis determined by the Committee in its discretion (for example, but not by way of limitation, continuous service as an Employee, Director or Consultant).
- 10.5 <u>Earning of Restricted Stock Units</u>. After the applicable vesting period has ended, the holder of Restricted Stock Units shall be entitled to receive a payout of the number of Restricted Stock Units earned by the Participant over the vesting period. After the grant of a Restricted Stock Unit, the Committee, in its sole discretion, may reduce or waive any vesting condition that must be met to receive a payout for such Restricted Stock Unit and may accelerate the time at which any restrictions will lapse or be removed (but in all cases subject to Section 13.12).
- 10.6 Form and Timing of Payment of Restricted Stock Units. Payment of vested Restricted Stock Units shall be made as soon as practicable after the date(s) set forth in the Award Agreement (subject to any deferral permitted under Section 13.1) or as otherwise provided in the applicable Award Agreement or as required by Applicable Laws. The Committee, in its sole discretion, may pay Restricted Stock Units in the form of cash, in Shares or in a combination thereof.
- 10.7 <u>Cancellation of Restricted Stock Units</u>. On the date set forth in the Award Agreement, all unearned Restricted Stock Units shall be forfeited to the Company, and except as otherwise determined by the Committee and subject to Section 4.2, again shall be available for grant under the Plan.

SECTION 11

OTHER SHARE-BASED AND CASH-BASED AWARDS

- 11.1 <u>General</u>.
- 11.1.1 <u>Grant of Awards</u>. The Committee may, in its discretion, grant Awards to such eligible persons as may be selected by the Committee, in the form of Other Share-Based Awards or Other Cash-Based Awards, as deemed by the Committee to be consistent with the purposes of the Plan and as evidenced by an Award Agreement. The Committee shall have complete discretion in determining the number of Other Share-Based Awards granted to each Participant, provided that during any Fiscal Year, no Participant shall be granted more than a total of 1,000,000 Other Share-Based Awards (and/or Restricted Stock, Performance Shares or Restricted Stock Units) or an Other Cash-Based Award having an initial value of more than \$5,000,000 (and/or Performance Units).
- 11.1.2 <u>Dividend Equivalents</u>. The Committee is authorized to grant dividend equivalents as a form of Other Share-Based Award or Other Cash-Based Award to such eligible persons as may be selected by the Committee. The dividend equivalent Award shall represent a right to receive cash, Shares or other property equal in value to dividends paid with respect to a specified number of Shares. Dividend equivalents may be awarded on a free-standing basis or in connection with another Award, and may be paid currently or on a deferred basis, subject to the provisions of Code Section 409A. The Committee may provide, at Grant Date or thereafter, that dividend equivalents shall be paid or distributed when accrued or shall be deemed to have been reinvested in additional Shares, or other investment vehicles as the Committee may specify; <u>provided</u>, <u>however</u>, that dividend equivalents (other than freestanding dividend equivalents) shall be subject to the conditions and restrictions of the underlying Awards to which they relate. Notwithstanding anything herein to the contrary, dividend equivalents on unvested Shares underlying any Award will only be paid, if at all, when and to the extent that the Shares underlying the Award vest. No dividends shall be paid in connection with any Award (except as provided under Section 7.7) and no dividend equivalents shall be paid in connection with Options or SARs.



- 11.2 <u>Value of Other Share-Based and Cash-Based Awards</u>. Each Other Share-Based Award shall have an initial value equal to the Fair Market Value of a Share on the Grant Date or such other value as determined by the Committee in its sole discretion. Each Other Cash-Based Award shall have an initial value that is established by the Committee on or before the Grant Date.
- 11.3 <u>Other-Share Based and Cash-Based Award Agreement</u>. Each Award of Other Share-Based Awards or Other Cash-Based Awards shall be evidenced by an Award Agreement that shall specify any vesting conditions, the number of Shares subject to an Other Share-Based Award, or the value of any Other Cash-Based Award, and such other terms and conditions as the Committee, in its sole discretion, shall determine.
- 11.4 <u>Vesting and Other Terms</u>. The Committee, in its discretion, shall set performance objectives or other vesting criteria (subject to Section 13.12) that, depending on the extent to which they are met, will determine the number or value of Other Share-Based Awards or Other Cash-Based Awards that will be paid out to the Participants. Each Award of Other Share-Based Awards or Other Cash-Based Awards shall be evidenced by an Award Agreement that shall specify the Performance Period, if any, and such other terms and conditions as the Committee, in its sole discretion, shall determine. The Committee may set performance objectives or vesting criteria based upon the achievement of Company-wide, departmental, or individual goals, applicable federal or state securities laws, or any other basis determined by the Committee in its discretion (for example, but not by way of limitation, continuous service as an Employee, Director or Consultant).
- 11.5 <u>Earning of Award</u>. After the applicable vesting period has ended, the holder of an Other Share-Based Award or Other Cash-Based Award shall be entitled to receive a payment based on the Award Agreement. Any dividends or dividend equivalents with respect to an Other Share-Based Award or an Other Cash-Based Award shall be subject to the same restrictions as such award. Prior to the settlement of an Other Share-Based Award in Shares, and at all times with respect to an Other Cash-Based Award, the holder of such award shall have no rights as a stockholder of the Company. After the grant of an Other Share-Based Award or Other Cash-Based Award, the Committee, in its sole discretion, may reduce or waive any vesting condition that must be met to receive a payout for such award and may accelerate the time at which any restrictions will lapse or be removed (but in all cases subject to Section 13.12).
- 11.6 Form and Timing of Payment. Payment of vested Other Share-Based Awards or Other Cash-Based Awards shall be made as soon as practicable after the date(s) set forth in the Award Agreement (subject to any deferral permitted under Section 13.1) or as otherwise provided in the applicable Award Agreement or as required by Applicable Laws. The Committee, in its sole discretion, may pay the award in the form of cash, in Shares or in a combination thereof.
- 11.7 <u>Cancellation of Restricted Stock Units</u>. On the date set forth in the Award Agreement, all unearned Other Share-Based Awards and Other Cash-Based Awards shall be forfeited, and with respect to Other Share-Based Awards, except as otherwise determined by the Committee and subject to Section 4.2, again shall be available for grant under the Plan.

SECTION 12

NON-EMPLOYEE DIRECTOR AWARDS

- 12.1 General. As determined in the discretion of the Committee, Non-employee Directors will be eligible to be granted all types of Awards under this Plan, including discretionary Awards not covered under this Section 12. All grants of CSEs to Non-employee Directors pursuant to this Section 12 will be automatic and nondiscretionary, except as otherwise provided herein, and will be made in accordance with the following provisions. Notwithstanding any contrary provision of the Plan, the sum of any cash compensation or other compensation and the value (determined as of the Grant Date in accordance with Financial Accounting Standards Board Accounting Standards Codification Topic 718 or a successor thereto) of any Awards granted to a Non-employee Director as compensation for services as a Non-employee Director during any Fiscal Year may not exceed \$1,000,000 for each Non-employee Director and \$1,500,000 for the Company's lead Non-employee Directors in exceptional circumstances, such as where any such individual Non-employee Directors is serving on a special litigation or transactions committee of the Board, as the Committee may determine in its sole discretion, provided that the Non-employee Director receiving such additional compensation may not participate in the decision to award such compensation.
- 12.2 Award of Common Stock Equivalents. On an annual basis, each Non-employee Director may elect to receive up to 50% of the director's Non-employee Director Compensation in cash and the balance in CSEs. If a Non-employee Director does not make such an election, the director's Non-employee Director Compensation shall be paid 100% in CSEs. A Non-employee Director also may elect to have CSEs delivered as Shares immediately upon grant instead of upon ceasing to be a member of the Board as set forth in Section 12.3 below. Elections under this Section 12.2 must be made no later than December 31st (or such earlier date as the Company may specify) of each calendar year with respect to Non-employee Director Compensation to be earned for services to be performed as a Non-employee Director during the following calendar year. Any such election shall remain in effect until changed or terminated by making a new election with respect to Non-employee Director Compensation to be earned in the following calendar year. On the first business day of each of Fiscal Quarter, the Company shall grant to each Non-employee Director that number of CSEs equal to that portion of the director's Non-employee Director Compensation for the immediately preceding quarter that the director has elected to receive in CSEs, divided by the Fair Market Value of a Share on such day.
- 12.2.1 <u>Book-Entry Account; Nontransferability</u>. The number of CSEs awarded to each Non-employee Director shall be credited to a book-entry account established in the name of the Non-employee Director. The Company's obligation with respect to such Common Stock Equivalents will not be funded or secured in any manner. No Common Stock Equivalent may be sold, pledged, assigned, transferred or disposed of in any manner, other than by will, the laws of descent or distribution or pursuant to a qualified domestic relations order, and may be exercised during the life of the Non-employee Director only by the Non-employee Director or a permitted transferee.
- 12.2.2 <u>Dividend Equivalents</u>. If the Company pays a cash dividend with respect to the Shares at any time while CSEs are credited to an Non-employee Director's account, additional CSEs shall be credited to the Non-employee Director's account (subject to the same vesting, transferability and forfeiture conditions as the CSEs with respect to which they are paid) equal to (a) the dollar amount of the cash dividend the Non-employee Director would have received had the Non-employee Director been the actual owner of the Shares to which the CSEs then credited to the Non-employee Director's account relate, divided by (b) the Fair Market Value of one Share on the dividend payment date.
- 12.2.3 <u>Stockholder Rights</u>. A Non-employee Director (or the director's designated beneficiary or estate) shall not be entitled to any voting or other stockholder rights as a result of the credit of CSEs to the Non-employee Director's account, until certificates representing Shares are delivered to the Non-employee Director (or the director's designated beneficiary or estate) upon conversion of the Non-employee Director's CSEs to Shares pursuant to Section 12.3.



12.3 <u>Settlement and Payment</u>. On the date on which a Non-employee Director ceases to be a member of the Board for any reason, the Company shall deliver to the Non-employee Director (or the director's designated beneficiary or estate) a number of Shares equal to the whole number of CSEs then credited to the Non-employee Director's account, or at the Non-employee Director's option, shall have the Shares credited to an account for the Director with a brokerage firm of the Non-employee Director's choosing. Notwithstanding the foregoing, if the Non-employee Director made a timely election under Section 12.2 to have any grants of CSEs delivered as Shares immediately upon grant, the Company instead shall deliver the Shares as described on the Grant Date.

SECTION 13

ADDITIONAL PROVISIONS

- 13.1 <u>Deferrals</u>. The Committee, in its sole discretion, may permit a Participant to defer receipt of the payment of cash or the delivery of Shares that would otherwise be due to such Participant under an Award. Any such deferral elections shall be subject to such rules and procedures as shall be determined by the Committee in its sole discretion and, unless otherwise expressly determined by the Committee, shall comply with the requirements of Section 409A.
- 13.2 Compliance with Section 409A. Awards will be designed and operated in such a manner that they are either exempt from the application of, or comply with, the requirements of Section 409A such that the grant, payment, settlement or deferral will not be subject to the additional tax or interest applicable under Section 409A, except as otherwise determined in the sole discretion of the Committee. The Plan and each Award Agreement under the Plan is intended to meet the requirements of Section 409A and will be construed and interpreted in accordance with such intent, including with respect to any ambiguities or ambiguous terms, except as otherwise determined in the sole discretion of the Committee. To the extent that an Award or payment, or the settlement or deferral thereof, is subject to Section 409A, the Award will be granted, paid, settled or deferred in a manner that will meet the requirements of Section 409A, such that the grant, payment, settlement or deferral will not be subject to the additional tax or interest applicable under Section 409A. Each payment or benefit under this Plan and under each Award Agreement is intended to constitute a separate payment for purposes of Section 1.409A-2(b)(2) of the Treasury Regulations. Notwithstanding anything to the contrary in the Plan, to the extent required in order to avoid accelerated taxation and/or tax penalties under Code Section 409A, amounts that would otherwise be payable and benefits that would otherwise be provided upon a "separation from service" to a Participant who is a "specified employee" shall be paid on the first business day after the date that is six (6) months following the Participant's separation from service (or upon the Participant's death, if earlier). Nothing contained in the Plan or an Award Agreement shall be construed as a guarantee of any particular tax effect with respect to an Award. The Company does not guarantee that any Awards provided under the Plan will satisfy the provisions of Code Section 409A, and in no event will the Company be liable for any or all portion of any taxes, penalties, interest or other expenses that may be incurred by a Participant on account of any non-compliance with Code Section 409A.
- 13.3 <u>No Effect on Employment or Service</u>. Nothing in the Plan or any Award shall interfere with or limit in any way the right of the Company to terminate any Participant's employment or service at any time, with or without cause. For purposes of the Plan, transfer of employment of a Participant between the Company and any one of its Affiliates (or between Affiliates) shall not be deemed a Termination of Service. Employment with the Company and its Affiliates is on an at-will basis only.
- 13.4 <u>Participation</u>. No Employee, Director or Consultant shall have the right to be selected to receive an Award under this Plan, or, having been so selected, to be selected to receive a future Award.
- 13.5 Indemnification. Each person who is or shall have been a member of the Committee, or of the Board, shall be indemnified and held harmless by the Company against and from (a) any loss, cost, liability, or expense that may be imposed upon or reasonably incurred by such person in connection with or resulting from any claim, action, suit, or proceeding to which such person may be a party or in which such person may be involved by reason of any action taken or failure to act under the Plan or any Award Agreement, and (b) from any and all amounts paid by such person in settlement thereof, with the Company's approval, or paid by such person in satisfaction of any judgment in any such claim, action, suit, or proceeding against such person, provided such person shall give the Company an opportunity, at its own expense, to handle and defend the same before such person undertakes to handle and defend it on the director's own behalf. The foregoing right of indemnification shall not be exclusive of

any other rights of indemnification to which such persons may be entitled under the Company's Certificate of Incorporation or Bylaws, by contract, as a matter of law, or otherwise, or under any power that the Company may have to indemnify them or hold them harmless.

- 13.6 <u>Successors</u>. All obligations of the Company under the Plan, with respect to Awards granted hereunder, shall be binding on any successor to the Company, whether the existence of such successor is the result of a direct or indirect purchase, merger, consolidation, or otherwise, of all or substantially all of the business or assets of the Company.
- 13.7 <u>Beneficiary Designations</u>. If permitted by the Committee, a Participant under the Plan may name a beneficiary or beneficiaries to whom any vested but unpaid Award shall be paid in the event of the Participant's death. Each such designation shall revoke all prior designations by the Participant and shall be effective only if given in a form and manner acceptable to the Committee. In the absence of any such designation, any vested benefits remaining unpaid at the Participant's death shall be paid to the Participant's estate and, subject to the terms of the Plan and of the applicable Award Agreement, any unexercised vested Award may be exercised by the administrator or executor of the Participant's estate.
- 13.8 Limited Transferability of Awards. No Award granted under the Plan may be sold, transferred, pledged, assigned, or otherwise alienated or hypothecated, other than by will, by the laws of descent and distribution, or to the limited extent provided in Section 13.7. All rights with respect to an Award granted to a Participant shall be available during the Participant's lifetime only to the Participant. Notwithstanding the foregoing, a Participant may, if the Committee (in its discretion) so permits, transfer an Award to an individual or entity other than the Company for estate planning or charitable purposes. Any such transfer shall be made as a gift (i.e., without consideration) and in accordance with such procedures as the Committee may specify from time to time.
- 13.9 <u>No Rights as Stockholder</u>. Except to the limited extent provided in Sections 7.6 and 7.7, no Participant (nor any beneficiary) shall have any of the rights or privileges of a stockholder of the Company with respect to any Shares issuable pursuant to an Award (or exercise thereof), unless and until certificates representing such Shares (which may be in book entry form) shall have been issued, recorded on the records of the Company or its transfer agents or registrars, and delivered to the Participant (or beneficiary).
- 13.10 <u>Vesting of Awards following Change of Control</u>. If, within 12 months after a Change of Control, a Participant's employment is terminated by the Company without Cause, the vesting of each outstanding Award held by such Participant that was granted prior to the Change of Control shall be accelerated and treated as described in Section 4.4.1, as if the Award was not assumed or substituted for in the Change of Control. If a Participant who is a Non-employee Director ceases to be such as of the date of a Change of Control (and does not become a member of the board of directors of the successor corporation, or a parent of the successor corporation), the vesting of each outstanding Award then held by the Participant that was granted on or after the Effective Date shall be accelerated as described in Section 4.4.1, as if the Award was not assumed or substituted for in the Change of Control. The accelerated vesting provided by this Section 13.10 shall not apply to an Award if: (a) the applicable Award Agreement specifically provides that the provisions of this Section 13.10 shall not apply to the Award, or (b) the Participant's employment or service on the Board is terminated due to the Participant's death or Disability.
- 13.11 <u>Cancellation or Forfeiture of Awards</u>. Notwithstanding any contrary provision of the Plan, the Committee, in its sole discretion, may require a Participant to forfeit, return or reimburse the Company all or any portion of the Participant's Actual Award, to the extent required by law or provided under any claw-back or similar policy adopted by the Company in the event of fraud, breach of a fiduciary duty, restatement of financial statements, or violation of material Company policies or agreements. In enforcing the preceding sentence, and without limiting the authority of the Committee, the Committee, in its sole and absolute discretion, may choose to cancel, rescind, forfeit, suspend or otherwise limit or restrict any unexpired Award and/or with respect to any Award for which vested Shares and/or cash already have been delivered or credited, rescind such delivery or credit or require the Participant pay to the Company Shares or cash having a value equal to the delivered or credited amount (including any subsequent increase in value). The Company shall be entitled to set off any such amount owed to the Company against any amount owed to the Participant by the Company, to the extent permitted by law.



13.12 <u>Minimum Vesting Period for Awards</u>. Each Award shall be granted with a vesting schedule that provides that the Award will not vest or become exercisable until at least the one (1) year anniversary of the Grant Date of such Award, except as otherwise permitted under this Plan (including, without limitation, Section 4.4, Section 4.5, Section 13.10, and the provisions of the Plan granting the Committee authority to accelerate the vesting of Awards). Notwithstanding the preceding, (a) with respect to Awards that, in the aggregate, result in the issuance of no more than five percent (5%) of the Shares authorized under Section 4.1, Awards may be granted without regard to the one (1) year minimum vesting requirement, and (b) to the extent determined by the Committee in its discretion, the one (1) year minimum vesting requirement shall not apply in the case of the Participant's death, Disability or retirement or in connection with or following a Change in Control, reduction in force, the sale or spin-off of assets or a business unit or as otherwise permitted under this Plan.

SECTION 14

AMENDMENT, TERMINATION, AND DURATION

- 14.1 Amendment, Suspension, or Termination. The Board, in its sole discretion, may amend, suspend or terminate the Plan, or any part thereof, at any time and for any reason. The Company will obtain stockholder approval of any Plan amendment to the extent necessary and desirable to comply with applicable laws. In addition, an amendment will be subject to stockholder approval if the Committee or the Board, in their sole discretion, deems such amendment to be a material amendment, except with respect to such an amendment that will impact Awards covering, in the aggregate, no more than five percent (5%) of the shares reserved for issuance under the Plan. The following amendments shall be deemed material amendments for purposes of the preceding sentence: (a) material increases to the benefits accrued to Participants under the Plan; (b) increases to the number of securities that may be issued under the Plan; (c) material modifications to the requirements for participation in the Plan, and (d) the addition of a new provision allowing the Committee to lapse or waive restrictions at its discretion. The amendment, suspension, or termination of the Plan shall not, without the consent of the Participant, alter or impair any rights or obligations under any Award theretofore granted to such Participant. No Award may be granted during any period of suspension or after termination of the Plan. Termination of the Plan will not affect the Committee's ability to exercise the powers granted to it hereunder with respect to Awards granted under the Plan prior to the date of such termination.
- 14.2 <u>Duration of the Plan</u>. The Plan shall be effective as of the Effective Date, and subject to Section 14.1 (regarding the Board's right to amend or terminate the Plan), shall remain in effect until the earlier of (a) the date for termination selected by the Board, or (b) the 10 year anniversary of the Effective Date.

SECTION 15

TAX WITHHOLDING

- 15.1 <u>Withholding Requirements</u>. Prior to the delivery of any Shares or cash pursuant to an Award (or exercise thereof), or at such earlier time as the Tax Obligations are due, the Company shall have the power and the right to deduct or withhold, or require a Participant to remit to the Company, an amount sufficient to satisfy all Tax Obligations.
- 15.2 Withholding Arrangements. The Committee, in its sole discretion and pursuant to such procedures as it may specify from time to time, may designate the method or methods by which a Participant may satisfy such Tax Obligations. As determined by the Committee in its discretion from time to time, these methods may include one or more of the following: (a) paying cash, (b) electing to have the Company withhold otherwise deliverable cash equal to the amount required to be withheld, (c) electing to have the Company withhold otherwise deliverable Shares, or delivering to the Company already-owned Shares, having a Fair Market Value equal to the minimum amount required to be withheld or remitted or such other greater amount up to the maximum statutory rate under applicable law, as applicable to such Participant, if such other greater amount would not result in any adverse accounting consequences as the Committee determines in its sole discretion (including in connection with the effectiveness of FASB Accounting Standards Update 2016-09), (d) selling a sufficient number of Shares otherwise deliverable to the Participant through such means as the Committee may determine in its sole discretion (whether through a broker or otherwise) equal to the Tax Obligations required to be withheld, (e) retaining from salary or other amounts payable to the Participant cash having a sufficient value to satisfy the Tax Obligations, or (f) any other means which the Committee, in its sole discretion, determines to both comply with Applicable Laws, and to be consistent with the purposes of the Plan. The amount of Tax Obligations will be deemed to include any amount



that the Committee agrees may be withheld at the time the election is made, not to exceed the amount determined by using the maximum federal, state or local marginal income tax rates applicable to the Participant or the Company, as applicable, with respect to the Award on the date that the amount of tax or social insurance liability to be withheld or remitted is to be determined. The Fair Market Value of the Shares to be withheld or delivered shall be determined as of the date that the Tax Obligations are required to be withheld or such other date as permitted under the Code.

SECTION 16

LEGAL CONSTRUCTION

- 16.1 <u>Gender and Number</u>. Except where otherwise indicated by the context, any masculine term used herein also shall include the feminine; the plural shall include the singular and the singular shall include the plural.
- 16.2 <u>Severability</u>. In the event any provision of the Plan shall be held illegal or invalid for any reason, the illegality or invalidity shall not affect the remaining parts of the Plan, and the Plan shall be construed and enforced as if the illegal or invalid provision had not been included.
- 16.3 <u>Requirements of Law</u>. Shares shall not be issued pursuant to the exercise or vesting of an Award unless the exercise or vesting of such Award and the issuance and delivery of such Shares shall comply with Applicable Laws and shall be further subject to the approval of counsel for the Company with respect to such compliance.
- 16.4 <u>Securities Law Compliance</u>. With respect to Section 16 Persons, transactions under this Plan are intended to qualify for the exemption provided by Rule 16b-3. To the extent any provision of the Plan, Award Agreement or action by the Committee fails to so comply, it shall be deemed null and void, to the extent permitted by law and deemed advisable or appropriate by the Committee.
- 16.5 <u>Investment Representations</u>. As a condition to the exercise of an Award, the Company may require the person exercising such Award to represent and warrant at the time of any such exercise that the Shares are being purchased only for investment and without any present intention to sell or distribute such Shares if, in the opinion of counsel for the Company, such a representation is required.
- 16.6 Inability to Obtain Authority. The Company will not be required to issue any Shares, cash or other property under the Plan unless all the following conditions are satisfied: (a) the admission of the Shares or other property to listing on all stock exchanges on which such class of stock or property then is listed; (b) the completion of any registration or other qualification or rule compliance of the Shares under any U.S. state or federal law or under the rulings or regulations of the Securities and Exchange Commission, the stock exchange on which Shares of the same class are then listed, or any other governmental regulatory body, as counsel to the Company, in its absolute discretion, deems necessary or advisable; (c) the obtaining of any approval or other clearance from any U.S. federal, state or other governmental agency, which counsel to the Company, in its absolute discretion, determines to be necessary or advisable; and (d) the lapse of such reasonable period of time following the Grant Date, vesting and/or exercise as the Company may establish from time to time for reasons of administrative convenience. If the Committee determines, in its absolute discretion, that after reasonable, good faith efforts by the Company, one or more of the preceding conditions will not be satisfied, the Company automatically will be relieved of any liability with respect to the failure to issue the Shares, cash or other property as to which such requisite authority will not have been obtained.
- 16.7 <u>Governing Law</u>. The Plan and all Award Agreements shall be construed in accordance with and governed by the laws of the State of Delaware (with the exception of its conflict of laws provisions).
- 16.8 <u>Captions</u>. Captions are provided herein for convenience only, and shall not serve as a basis for interpretation or construction of the Plan.



Gartner

2022 Annual Report

[THIS PAGE INTENTIONALLY LEFT BLANK]

UNITED STATES SECURITIES AND EXCHANGE COMMISSION WASHINGTON, D.C. 20549

FORM 10-K

ANNUAL REPORT PURSUANT TO SECTION 13 OR 15(d) OF THE SECURITIES Z EXCHANGE ACT OF 1934

For the fiscal year ended December 31, 2022

OR

TRANSITION REPORT PURSUANT TO SECTION 13 OR 15(d) OF THE SECURITIES EXCHANGE ACT OF 1934

Commission file number: 1-14443

GARTNER, INC.

(Exact name of registrant as specified in its charter)

| Delaware | 04-3099750 |
|--|--------------------------------------|
| (State or other jurisdiction of incorporation or organization) | (I.R.S. Employer Identification No.) |
| P.O. Box 10212 | |
| 56 Top Gallant Road | |
| Stamford, | |
| Connecticut | 06902-7700 |
| (Address of principal executive offices) | (Zip Code) |
| Registrant's telephone number, includir | ng area code: (203) 964-0096 |
| Securities registered pursuant to S | ection 12(b) of the Act: |
| | Name of each exchange |

| Title of each class | Trading Symbol | on which registered |
|--|-----------------------|-------------------------|
| Common Stock, \$0.0005 par value per share | IT | New York Stock Exchange |

Securities registered pursuant to Section 12(g) of the Act: None

Indicate by check mark if the registrant is a well-known seasoned issuer, as defined in Rule 405 of the Securities Act. Yes \square No \square

Indicate by check mark if the registrant is not required to file reports pursuant to Section 13 or Section 15(d) of the Act. Yes \Box No \square

Indicate by check mark whether the registrant (1) has filed all reports required to be filed by Section 13 or 15(d) of the Securities Exchange Act of 1934 during the preceding 12 months (or for such shorter period that the registrant was required to file such reports), and (2) has been subject to such filing requirements for the past 90 days. Yes \square No \square

Indicate by check mark whether the registrant has submitted electronically every Interactive Data File required to be submitted pursuant to Rule 405 of Regulation S-T (§ 232.405 of this chapter) during the preceding 12 months (or for such shorter period that the registrant was required to submit such files). Yes \square No \square

Indicate by check mark whether the registrant is a large accelerated filer, an accelerated filer, a non-accelerated filer, a smaller reporting company, or an emerging growth company. See the definitions of "large accelerated filer," "accelerated filer," "smaller reporting company," and "emerging growth company" in Rule 12b-2 of the Exchange Act.

| Large accelerated filer | \checkmark | Accelerated filer | Non-accelerated filer \Box |
|---------------------------|--------------|-------------------------|------------------------------|
| Smaller reporting company | | Emerging growth company | |

If an emerging growth company, indicate by check mark if the registrant has elected not to use the extended transition period for complying with any new or revised financial accounting standards provided pursuant to Section 13(a) of the Exchange Act. \Box

Indicate by check mark whether the registrant has filed a report on and attestation to its management's assessment of the effectiveness of its internal control over financial reporting under Section 404(b) of the Sarbanes-Oxley Act (15 U.S.C. 7262(b)) by the registered public accounting firm that prepared or issued its audit report. \square

If securities are registered pursuant to Section 12(b) of the Act, indicate by check mark whether the financial statements of the registrant included in the filing reflect the correction of an error to previously issued financial statements. \Box

Indicate by check mark whether any of those error corrections are restatements that required a recovery analysis of incentivebased compensation received by any of the registrant's executive officers during the relevant recovery period pursuant to 240.10D-1(b). \square

Indicate by check mark whether the registrant is a shell company (as defined in Rule 12b-2 of the Act). Yes \Box No \Box

As of June 30, 2022, the aggregate market value of the registrant's common stock held by non-affiliates of the registrant was \$18.6 billion, based on the closing price as reported on the New York Stock Exchange.

As of February 3, 2023, there were 79,060,595 shares of the registrant's common stock outstanding.

DOCUMENTS INCORPORATED BY REFERENCE

The definitive Proxy Statement for the Annual Meeting of Stockholders to be held on June 1, 2023 (the "2023 Proxy Statement") is incorporated by reference into Part III to the extent described therein.

GARTNER, INC. 2022 ANNUAL REPORT ON FORM 10-K TABLE OF CONTENTS

| PART I | | |
|------------|---|----|
| ITEM 1. | BUSINESS | 4 |
| ITEM 1A. | RISK FACTORS | 8 |
| ITEM 1B. | UNRESOLVED STAFF COMMENTS | 17 |
| ITEM 2. | PROPERTIES | 17 |
| ITEM 3. | LEGAL PROCEEDINGS | 17 |
| ITEM 4. | MINE SAFETY DISCLOSURES (not applicable) | 17 |
| PART II | | |
| ITEM 5. | MARKET FOR REGISTRANT'S COMMON EQUITY, RELATED STOCKHOLDER MATTERS AND ISSUER PURCHASES OF EQUITY SECURITIES | 19 |
| ITEM 6. | [RESERVED] | 19 |
| ITEM 7. | MANAGEMENT'S DISCUSSION AND ANALYSIS OF FINANCIAL CONDITION AND RESULTS OF OPERATIONS | 19 |
| ITEM 7A. | QUANTITATIVE AND QUALITATIVE DISCLOSURES ABOUT MARKET RISK | 31 |
| ITEM 8. | FINANCIAL STATEMENTS AND SUPPLEMENTARY DATA | 31 |
| ITEM 9. | CHANGES IN AND DISAGREEMENTS WITH ACCOUNTANTS ON ACCOUNTING AND FINANCIAL DISCLOSURE | 31 |
| ITEM 9A. | CONTROLS AND PROCEDURES | 31 |
| ITEM 9B. | OTHER INFORMATION | 32 |
| ITEM 9C. | DISCLOSURE REGARDING FOREIGN JURISDICTIONS THAT PREVENT INSPECTIONS | 32 |
| PART III | | |
| ITEM 10. | DIRECTORS, EXECUTIVE OFFICERS AND CORPORATE GOVERNANCE | 33 |
| ITEM 11. | EXECUTIVE COMPENSATION | 33 |
| ITEM 12. | SECURITY OWNERSHIP OF CERTAIN BENEFICIAL OWNERS AND MANAGEMENT AND RELATED STOCKHOLDER MATTERS | 33 |
| ITEM 13. | CERTAIN RELATIONSHIPS AND RELATED TRANSACTIONS AND DIRECTOR INDEPENDENCE | 33 |
| ITEM 14. | PRINCIPAL ACCOUNTANT FEES AND SERVICES | 33 |
| PART IV | | |
| ITEM 15. | EXHIBITS AND FINANCIAL STATEMENT SCHEDULES | 34 |
| INDEX TO C | CONSOLIDATED FINANCIAL STATEMENTS | 36 |
| REPORT OF | INDEPENDENT REGISTERED PUBLIC ACCOUNTING FIRM | 37 |
| REPORT OF | INDEPENDENT REGISTERED PUBLIC ACCOUNTING FIRM | 39 |
| CONSOLIDA | ATED BALANCE SHEETS | 40 |
| CONSOLIDA | ATED STATEMENTS OF OPERATIONS | 41 |
| CONSOLIDA | ATED STATEMENTS OF COMPREHENSIVE INCOME | 42 |
| CONSOLIDA | ATED STATEMENTS OF STOCKHOLDERS' EQUITY | 43 |
| | ATED STATEMENTS OF CASH FLOWS | 44 |
| NOTES TO O | CONSOLIDATED FINANCIAL STATEMENTS | 45 |
| ITEM 16. | FORM 10-K SUMMARY | 77 |
| SIGNATURI | ES | 78 |

PART I

ITEM 1. BUSINESS.

GENERAL

Gartner, Inc. (NYSE: IT) delivers actionable, objective insight to executives and their teams. Our expert guidance and tools enable faster, smarter decisions and stronger performance on an organization's mission critical priorities.

We are a trusted advisor and an objective resource for more than 15,000 enterprises in approximately 90 countries and territories— across all major functions, in every industry and enterprise size.

Gartner delivers its products and services globally through three business segments – Research, Conferences and Consulting, as described below.

Research equips executives and their teams from every function and across all industries with actionable, objective insight, guidance and tools. Our experienced experts deliver all this value informed by a combination of practitioner-sourced and data-driven research to help our clients address their mission critical priorities.

Conferences provides executives and teams across an organization the opportunity to learn, share and network. From our Gartner Symposium/Xpo series, to industry-leading conferences focused on specific business roles and topics, to peer-driven sessions, our offerings enable attendees to experience the best of Gartner insight and guidance.

Consulting serves senior executives leading technology-driven strategic initiatives leveraging the power of Gartner's actionable, objective insight. Through custom analysis and on-the-ground support we enable optimized technology investments and stronger performance on our clients' mission critical priorities.

The fiscal year of Gartner is the twelve-month period from January 1 through December 31. All references to 2022, 2021 and 2020 herein refer to the fiscal year unless otherwise indicated. When used in this Annual Report on Form 10-K, the terms "Gartner," the "Company," "we," "us" or "our" refer to Gartner, Inc. and its consolidated subsidiaries.

MARKET OVERVIEW

Enterprise leaders face enormous pressure to stay ahead and grow profitably amidst constant changes. Whether it is a digital transformation, a global health crisis, large-scale regulatory changes, or other unique challenges, business leaders today are facing significant disruptive changes. We believe that enterprises cannot be operationally effective unless they incorporate the right strategy, management and technology decisions into every part of their business. This requirement affects all business levels, functions and roles. Executives and their teams turn to Gartner for decision-making and execution guidance to achieve their mission critical priorities.

OUR SOLUTION

We believe our combination of expert-led, practitioner-sourced and data-driven research steers clients toward the right decisions and actions on the issues that matter most. Organizations are overrun with data and information. Gartner helps eliminate this information chaos and provides clarity with actionable, objective insight. We employ a diversified business model that utilizes and leverages the breadth and depth of our differentiated intellectual capital. The foundation of our business model is our ability to create and distribute our proprietary research content as broadly as possible via published reports, interactive tools, facilitated peer networking, briefings and direct communications with executives and their teams; our conferences, including the Gartner Symposium/Xpo series; and consulting and advisory services.

PRODUCTS AND SERVICES

Our diversified business model provides multiple entry points and sources of value for our clients that lead to increased client spending on our research and advisory services, conferences and consulting services. A critical part of our long-term strategy is to increase business volume and penetration with our most valuable clients, identifying relationships with the greatest sales potential and expanding those relationships by offering strategically relevant research and insight. We also seek to extend the Gartner brand name to develop new client relationships, augment our sales capacity and expand into new markets around the world. These initiatives have created additional revenue streams through more effective packaging, campaigning and cross-selling of our products and services. In addition, we seek to increase our revenue and operating cash flow through more effective pricing of our products and services.

Our principal products and services are delivered through our three business segments, as described below.

RESEARCH. Gartner delivers independent, objective advice to leaders across an enterprise through subscription services that include on-demand access to published research content, data and benchmarks, and direct access to a network of approximately 2,500 research experts located around the globe. Gartner research is the fundamental building block for all Gartner products and services. We combine our proprietary research methodologies with extensive industry and academic relationships to create Gartner products and services that address each role across an enterprise. Within the Research segment, Global Technology Sales ("GTS") sells products and services to users and providers of technology, while Global Business Sales ("GBS") sells products and services to all other functional leaders, such as human resources, supply chain, finance, and marketing.

Our research agenda is defined by clients' needs, focusing on the critical issues, opportunities and challenges they face every day. We are in steady contact with more than 15,000 distinct client enterprises worldwide. We publish tens of thousands of pages of original research annually, and our research experts had more than 460,000 direct client interactions in 2022. Our size and scale enable us to commit vast resources toward broader and deeper research coverage and to deliver insight to our clients based on what they need and where they are. The ongoing interaction of our research experts with our clients enables us to identify the most pertinent topics to them and develop relevant product and service enhancements to meet the evolving needs of users of our research. Our proprietary research content, presented in the form of reports, briefings, updates and related tools, is delivered directly to the client's computer or mobile device via our website and/or product-specific portals.

Clients normally sign subscription contracts that provide access to our research content and advisory services for individual users over a defined period. We typically have a minimum contract period of twelve months for our research and advisory subscription contracts and, at December 31, 2022, over 70% of our contracts were multi-year.

- **CONFERENCES.** Gartner conferences are designed for information technology ("IT") and business executives as well as decision makers looking to adapt and evolve their organizations through disruption and uncertainty, navigate risks and prioritize investments. Attendees experience sessions led by Gartner research experts, and the sessions include cutting-edge technology solutions, peer exchange workshops, one-on-one analyst and advisor meetings, consulting diagnostic workshops, keynotes and more. Our conferences also provide attendees with an opportunity to interact with IT and business executives from the world's leading companies. In addition to role-specific summits and workshop-style seminars, Gartner hosts the Gartner Symposium/Xpo series, including its unique, flagship IT Symposium/Xpo[®], which is held at several locations worldwide annually. During 2022, Gartner successfully held 25 in-person and 16 virtual conferences with more than 60,000 attendees, including eight Symposiums/Xpos. In addition, during 2022 we hosted 350+ peer networking meetings, and through the Evanta brand we hosted 350+ exclusive C-level meetings with close to 200 in-person.
- **CONSULTING.** Through its experienced consultants, Gartner Consulting serves chief information officers and other senior executives who are driving technology-related strategic initiatives to optimize technology investments and drive business impact. Gartner Consulting combines the power of Gartner's market-leading research with custom analysis and on-the-ground support to help clients to turn insight and advice into action and impact.

Consulting solutions capitalize on Gartner assets that are invaluable to IT decision-making, including: (1) our extensive research, which ensures that our consulting analyses and advice are based on a deep understanding of the IT environment and the business of IT; (2) our market independence, which keeps our consultants focused on our clients' success; and (3) our market-leading benchmarking capabilities, which provide relevant comparisons and best practices to assess and improve performance. Additionally, we provide actionable solutions for a range of IT-related priorities, including IT cost optimization, digital transformation and IT sourcing optimization.

COMPETITION

We believe that the principal factors that differentiate us from our competitors are as follows:

• Superior research content - We believe that we create the broadest, highest-quality and most relevant research coverage across all major functional roles in an enterprise. Our independent operating model and research analysis generates unbiased insight that we believe is timely, thought-provoking and comprehensive, and that is known for its high quality, independence and objectivity.

- Our leading brand name We have provided critical, trusted insight under the Gartner name for more than 40 years.
- Our global footprint and established customer base We have a global presence with clients in approximately 90 countries and territories on six continents. A substantial portion of our revenue is derived from sales outside of the United States.
- Insight that creates connections Our global community of experts, analysts and peers help provide the deep relationships that help clients stay ahead of the curve.
- Experienced management team Our management team is comprised of research veterans and experienced industry executives with long tenure at Gartner.
- Substantial operating leverage in our business model We can distribute our intellectual property and expertise across multiple platforms, including research and advisory subscription and membership programs, conferences and consulting engagements, to derive incremental revenue and profitability.
- Vast network of research experts and consultants As of December 31, 2022, we had approximately 2,500 research experts and 880 experienced consultants located around the world. Our research experts are located in more than 30 countries and territories, enabling us to cover vast aspects of business and technology on a global basis.

Notwithstanding these differentiating factors, we face competition from a significant number of independent providers of information products and services. We compete indirectly with consulting firms and other data and information providers, including electronic and print media companies. These indirect competitors could choose to compete directly with us in the future. In addition, we face competition from free sources of information that are available to our clients through the internet. Limited barriers to entry exist in the markets in which we do business. As a result, new competitors may emerge and existing competitors may start to provide additional or complementary services. While we believe the breadth and depth of our research positions us well versus our competition, increased competition could result in loss of market share, diminished value in our products and services, reduced pricing, and increased sales and marketing expenditures.

INTELLECTUAL PROPERTY

Our success has resulted in part from proprietary methodologies, software, reusable knowledge capital and other intellectual property rights. We rely on a combination of patent, copyright, trademark, trade secret, confidentiality, non-compete and other contractual provisions to protect our intellectual property rights. We have policies related to confidentiality, ownership, and the use and protection of Gartner's intellectual property. We also enter into agreements with our employees and third parties as appropriate that protect our intellectual property, and we enforce these agreements if necessary. We recognize the value of our intellectual property in the marketplace and vigorously identify, create and protect it. Additionally, we actively monitor and enforce contract compliance by our end users.

HUMAN CAPITAL MANAGEMENT

We believe our people are our most valuable asset, enabling our long track record of global growth. From attracting diverse talent through our recruitment process, to cultivating that talent with learning and development opportunities and rewards for strong performers, to supporting overall wellness with meaningful benefits and engagement, we strive to put our people first. At December 31, 2022, we had approximately 19,500 employees globally, approximately 9,110 of which were outside of the U.S., and the overwhelming majority of our employees were full time.

Gartner is committed to providing equal employment opportunities to all applicants and employees without regard to any legally protected status. This commitment is formalized in our global and U.S. equal employment opportunity policies. We continually renew this commitment by seeking to optimize our recruitment and professional development processes, create networking and educational opportunities, celebrate heritage and history, celebrate community service, and create safe spaces for all employees. Our human capital management strategies are developed by executive management and overseen by the Compensation Committee of our Board of Directors.

Diversity, Equity and Inclusion

Gartner is committed to creating a culture of inclusion - which is critical to the objectivity and independence we provide our clients. We celebrate diversity of thought and we welcome and encourage diverse perspectives. We embed Diversity, Equity and Inclusion ("DEI") concepts into our culture and our critical people processes. Our DEI efforts are all about building the confidence and conviction in all of our associates – but particularly in our leaders - to do the right things and building a

language of inclusion to foster this. Our DEI Executive Council, composed of our CEO, Chief Human Resources Officer, CFO, General Counsel, head of DEI, and other selected leaders, drives diversity, equity and inclusion as an imperative at all levels of the organization. In addition, the DEI Center of Excellence operationalizes strategy and establishes goals against key metrics to drive greater transparency and accountability. Our teams of employees are composed of individuals from different geographies, cultures, religions, ethnicities, races, genders, sexual orientations, abilities and generations working together to solve problems. Currently, 33% of our Board of Directors and 23% of our executive management team identifies as female, and 25% of our Board of Directors identifies as racially or ethnically diverse. As of December 31, 2022, approximately 47% of our employees worldwide identified as female and 24% of employees in the U.S. identified as racially or ethnically diverse. On a worldwide basis, our employees were represented by more than 85 self-identified nationalities working in 38 different countries and territories.

We emphasize the importance of inclusion to leaders and managers and the value of fostering a sense of belonging within their teams. We also continue to invest in learning opportunities to develop DEI at Gartner. For example, in addition to our popular Embracing Diversity & Being Inclusive training module, which covers the importance of diversity and inclusion at Gartner and the role of unconscious bias, we added a new module this year called Equity vs. Equality, which focuses on fostering a more equitable workplace.

The Company supports a number of employee-driven Employee Resource Groups ("ERGs") that bring employees together to foster a diverse, inclusive and supportive workplace. Gartner currently has six formal ERGs supporting underrepresented racial, ethnic and multicultural backgrounds, women, the LGBTQ+ community, veterans and employees with disabilities. Participation in ERGs is voluntary and open to all employees. In 2022, over 5,300 Gartner associates were members of at least one ERG.

Health, Safety and Compensation

We seek to invest in meaningful, innovative and inclusive compensation and benefit programs that support physical, financial and emotional well-being of our employees. In addition to salaries, these programs (which vary by country/region) include annual bonuses, stock awards, an employee stock purchase plan, 401(k) matching, healthcare and insurance benefits, tax savings programs, such as health and dependent care flexible spending accounts, health savings account and pretax commuter benefits, generous paid time off, paid parental leave, life and disability insurance, business travel accident insurance, charity matching, employee assistance programs, tuition assistance and on-site services, such as health centers and fitness centers, among others. We believe that our equity grants facilitate retention as well as encourage performance of key personnel.

We operate under a hybrid virtual-first working arrangement, which provides additional flexibility to employees, enabling most of our employees to work remotely a substantial portion of the time. We also provide a number of free mental and behavioral health resources, including access to the Employee Assistance Program for employees and their dependents.

Talent Development, Retention and Training

Gartner aims to foster a culture of lifelong learning, getting feedback and evolving. In addition to helping employees unlock their full potential through mechanisms like continuous feedback and performance appraisals, we have dedicated programs designed to develop effective leaders. We also offer rotational programs and an online learning experience platform for employees called GartnerYou. In 2022, GartnerYou offered more than 46,000 learning resources, with over 400,000 completions globally. Since our Sales and Research & Advisory teams make up approximately 50% of total employees worldwide, we also have formal, dedicated programs to help train and onboard new hires as well as more experienced managers and leaders within Sales and Research & Advisory. In 2021, Gartner transformed how we onboard new sales hires so they more quickly develop the core competencies tied to sales success. Rooted in learning and development best practices, the reimagined program operates in a scalable model that provides new sales hires in their first year with access to as many as 2,100 well-paced, just-in-time learning assets. In 2022, we expanded the program, and more than 3,100 sales associates participated. Through these programs, we believe our teams develop role-specific knowledge and skills, increase productivity and improve performance.

We also strive to develop an inclusive and engaging environment that makes Gartner a vibrant, exciting place to work. We believe the greatest catalyst to engagement comes from leadership — particularly their efforts to set direction, allocate resources, and build individual and organizational capability. We embed our associate survey efforts within our business units so that the insight we glean can help leaders understand the opportunities for effecting organizational growth. Business-unit-specific survey results are used for a number of leader-specific interventions, from individualized coaching to team-based skill-building to business-unit-wide initiatives targeting key areas of engagement. While we experienced a decrease in associate turnover in 2022, our average employee tenure decreased from 5.1 years in 2021 to 4.5 years in 2022, primarily due to increased new hires in 2022.

Our Communities and the Environment

Our associates have a long history of individual and team volunteering. Gartner facilitates a charity match program. In 2022, over 19% of associates made matched donations to more than 3,600 nonprofits, amounting to over \$7.1 million donated by Gartner and its associates. In 2022, Gartner associates also logged approximately 24,300 hours supporting over 580 nonprofit organizations around the world. Finally, in 2022, we announced our commitment to achieve net-zero greenhouse gas emissions by 2035 in accordance with Science Based Target initiative's (SBTi) Net-Zero Standard.

We encourage you to review our Corporate Responsibility Report located on our website at *gartner.com*, under the "Corporate Responsibilities" link in the "About" tab for more detailed information regarding our Human Capital programs and initiatives. Nothing on our website, including our Corporate Responsibility Report or sections thereof, shall be deemed incorporated by reference into this Annual Report, or any other filing we make with the SEC.

GOVERNMENT CONTRACTS

Our U.S. government contracts are subject to the approval of appropriations by the U.S. Congress to fund the agencies contracting for our products and services. Additionally, our contracts at the state and local levels, as well as foreign government contracts, are subject to various governmental authorizations and funding approvals and mechanisms. Certain of these contracts may be terminated at any time by the government entity without cause or penalty.

AVAILABLE INFORMATION

Our internet address is *gartner.com* and the Investor Relations section of our website is at *investor.gartner.com*. We make available free of charge, on or through the Investor Relations section of our website, printable copies of our annual reports on Form 10-K, quarterly reports on Form 10-Q, current reports on Form 8-K and amendments to those reports filed or furnished pursuant to Section 13(a) or 15(d) of the Securities Exchange Act of 1934, as amended (the "Exchange Act"), as soon as reasonably practicable after we electronically file such material with, or furnish it to, the Securities and Exchange Commission (the "SEC"). Unless expressly noted, the information on our website or any other website is not incorporated by reference in this Form 10-K and should not be considered part of this Form 10-K or any other filing we make with the SEC.

Also available at *investor.gartner.com*, under the "Governance" link, are printable and current copies of our: (i) CEO and CFO Code of Ethics, which applies to our Chief Executive Officer, Chief Financial Officer, Controller and other financial managers; (ii) Global Code of Conduct, which applies to all Gartner officers, directors and employees, wherever located; (iii) Principles and Practices of the Board of Directors of Gartner, Inc., the corporate governance principles that have been adopted by our Board; and (iv) charters for each of the Board's standing committees: Audit, Compensation and Governance/Nominating. We will disclose any waiver we grant to an executive officer or director under our Code of Ethics, or certain amendments to the Code of Ethics, on our website at *investor.gartner.com*, under the "Governance" link.

ITEM 1A. RISK FACTORS.

We operate in a highly competitive and rapidly changing environment that involves numerous risks and uncertainties, some of which are beyond our control. In addition, we and our clients are affected by global economic conditions and trends. The following sections address significant factors, events and uncertainties that make an investment in our securities risky. We urge you to consider carefully the factors described below and the risks that they present for our operations, as well as the risks addressed in other reports and materials that we file with the SEC and the other information, included or incorporated by reference in this Form 10-K. When the factors, events and contingencies described below or elsewhere in this Form 10-K materialize, there could be a material adverse impact on our business, prospects, results of operations, financial condition, and cash flows, and therefore have a potential negative effect on the trading price of our common stock. Additional risks not currently known to us or that we now deem immaterial may also harm us and negatively affect your investment. In addition to the effects of the global economic and geopolitical climate on our business and operations discussed in Item 7 of this Form 10-K and in the risk factors below, additional or unforeseen effects from the global economic and geopolitical climate may give rise to or amplify many of these risks discussed below. Risks in this section are grouped in the following categories: (1) strategic and operational risks; (2) macroeconomic and industry risks; (3) legal and regulatory risks; and (4) risks related to our Common Stock. Many risks affect more than one category, and the risks are not in order of significance or probability of occurrence because they have been grouped by categories.

Strategic and Operational Risks

We may not be able to maintain the quality of our existing products and services. We operate in a rapidly evolving market, and our success depends on our ability to deliver high quality and timely research and analysis to our clients. Any failure to continue to provide credible and reliable information and advice that is useful to our clients could have a material adverse effect on future business and operating results. Further, if our published data, opinions or viewpoints are considered to be wrong, lack independence, or are not substantiated by appropriate research, our reputation will suffer and demand for our products and services may decline. In addition, we must continue to improve our methods for delivering our products and services in a costeffective manner via the internet and mobile applications in an inflationary economic environment. Failure to maintain state of the art electronic delivery capabilities could materially adversely affect our future business and operating results.

We may not be able to enhance and develop our existing products and services or introduce the new products and services that are needed to remain competitive. The market for our products and services is characterized by rapidly changing needs for information and analysis. The development of new products is a complex and time-consuming process. Nonetheless, to maintain our competitive position, we must continue to anticipate the needs of our clients, develop, enhance and improve our existing products, as well as new products and services to address those needs, deliver all products and services in a timely, user-friendly and state of the art manner, and appropriately position and price new products and services relative to the marketplace and our costs of developing them. Any failure to achieve successful client acceptance of new products and services could have a material adverse effect on our business, results of operations and financial position. Additionally, significant delays in new product or service releases or significant problems in creating new products or services could materially adversely affect our business, results of operations and financial position.

Technology is rapidly evolving, and if we do not continue to develop new product and service offerings in response to these changes, our business could suffer. Disruptive technologies, including in areas of artificial intelligence and machine learning, are rapidly changing the environment in which we, our clients, and our competitors operate and could affect the nature of how we generate revenue. We will need to continue to respond to and anticipate these changes by enhancing our product and service offerings to maintain our competitive position. However, we may not be successful in responding to these forces and enhancing our product and service offerings on a timely basis, and any enhancements we develop may not adequately address the changing needs of our clients. Our future success will depend upon our ability to develop and introduce in a timely manner new or enhance existing offerings that address the changing needs of this constantly evolving marketplace. Failure to develop products that meet the needs of our clients in a timely manner could have a material adverse effect on our business, results of operations, and financial position.

In addition, some of our content is exposed to Internet search engines, which help generate website traffic. Search engines often update their proprietary algorithms, which affects the placement of links to our websites. Some search engines also provide substantive content in search results, which, if expanded to the areas in which we operate, could reduce the need to enter our websites. When a major search engine changes its algorithms in a manner that negatively affects our placement in search results or makes it less likely for our target audience to enter our websites, our business, results of operations and financial position may be harmed.

Our Research business depends on renewals of subscription-based services and sales of new subscription-based services for a significant portion of our revenue, and our failure to renew at historical rates or generate new sales of such services will lead to a decrease in our revenues. A large portion of our success depends on our ability to generate renewals of our subscription-based research products and services and new sales of such products and services, both to new clients and existing clients. These products and services constituted approximately 76% and 79% of total revenues from our on-going operations for 2022 and 2021, respectively. Generating new sales of our subscription-based products and services, both to new and existing clients, is a challenging, costly, and often time-consuming process. If we are unable to generate new sales, due to competition or other factors, our revenues will be adversely affected.

Our research subscription contracts are typically for twelve months or longer. Our ability to maintain contract renewals is subject to numerous factors, including the following:

- delivering high-quality and timely analysis and advice to our clients;
- understanding and anticipating market trends and the changing needs of our clients; and
- providing products and services of the quality and timeliness necessary to withstand competition.

Additionally, as we continue to adjust our products and service offerings to meet our clients' continuing needs, we may shift the type and pricing of our products which may impact client renewal rates. While our Research client retention rate was 86% for both 2022 and 2021, there can be no guarantee that we will continue to maintain this rate of client renewals.

The profitability and success of our conferences and other meetings are subject to external factors beyond our control. Our Conferences business constituted approximately 7% and 5% of total revenues from our on-going operations in 2022 and 2021, respectively. As a result of the COVID-19 pandemic, we cancelled in-person conferences scheduled for 2020 beginning in late February/early March 2020. We began holding virtual conferences during the second half of 2020. These virtual conferences resulted in significantly less revenue and gross contribution, but we believe aided in client retention and engagement. We had planned in-person conferences for 2021, but cancelled those conferences due to the ongoing pandemic. We re-launched inperson destination conferences during the second quarter of 2022 and expect to focus on in-person destination conferences in future periods as conditions permit. Although we have returned to offering some in-person conferences, our Conferences revenues may continue to be negatively impacted if in-person conferences are not permitted to be held in the jurisdictions of the conference venues, if client policies prohibit or restrict business travel or if there are public health concerns for attendees, exhibitors or our employees.

The market for desirable dates and locations for our activities has historically been highly competitive. If we cannot secure desirable dates and suitable venues for our conferences the profitability for these conferences will suffer, and our financial position and results of operations may be adversely affected. In addition, because our conferences are scheduled in advance and held at specific locations, the success of these activities can be affected by circumstances outside of our control, such as the occurrence of or concerns related to communicable diseases (such as COVID-19), labor strikes, transportation shutdowns and travel restrictions, economic slowdowns, reductions in government spending, geopolitical crises, terrorist attacks, war, weather, natural disasters, and other occurrences impacting the global, regional, or national economies, the occurrence of any of which could negatively impact the success of the conference or meeting. We also face the challenge of procuring venues that are sizeable enough at a reasonable cost to accommodate some of our major activities.

We also face risks related to insurance coverage for our cancelled 2020 and 2021 conferences. Our event cancellation insurance, including a two-year policy covering destination conferences during 2020 and 2021 and a policy covering Evanta conferences during 2020, provided up to \$170 million in coverage for 2020 cancellations with the right to reinstate the policy limits one time if those limits are utilized. The insurer has contested our right to reinstate the limits and to use reinstated limits to cover losses resulting from conferences cancelled due to COVID-19. Gartner's two-year event cancellation policy also covered events that were planned for 2021 but cancelled, with limits of \$150 million with the right to reinstate up to that amount one time if the initial limits are inadequate. The insurer has contested all coverage for events cancelled in 2021 due to COVID-19. We are in litigation with the insurer on these issues. In 2021, we received \$166.9 million of insurance proceeds related to 2020 event cancellation claims and recorded a gain of \$152.3 million. We received an additional \$3.1 million related to 2020 event cancellation insurance claims in February 2023.

In its lawsuit against the insurer, Gartner is seeking to reinstate and recover up to an additional \$20 million for cancelled 2020 Evanta meetings and to reinstate and recover up to an additional \$150 million in losses from cancelled 2020 destination conferences. Gartner is also seeking \$150 million in initial limits for events cancelled in 2021 and to reinstate those limits up to an additional \$150 million. In 2022, Gartner also commenced litigation against the insurance broker who negotiated and procured our event cancellation insurance. It is difficult to predict how long it will take to resolve these lawsuits and the resolution could affect our financial results.

Our insurance coverage for 2022 (and likely beyond) excludes coverage for cancellations due to communicable diseases.

Our Consulting business depends on non-recurring engagements and our failure to secure new engagements could lead to a decrease in our revenues. Consulting segment revenues constituted approximately 9% of total revenues from our on-going operations in both 2022 and 2021. Consulting engagements typically are project-based and non-recurring. In addition, revenue from our contract optimization business can fluctuate significantly from period to period and is not predictable. Our ability to replace consulting engagements is subject to numerous factors, including the following:

- delivering consistent, high-quality consulting services to our clients;
- tailoring our consulting services to the changing needs of our clients; and
- our ability to match the skills and competencies of our consulting staff to the skills required for the fulfillment of existing or potential consulting engagements.

A material decline in our ability to replace consulting engagements will have an adverse impact on our revenues and our financial condition.

We may not be able to attract and retain qualified personnel which could jeopardize the quality of our products and services and our future growth plans. Our success is based on attracting and retaining talented employees and we depend heavily upon the quality of our senior management, research analysts, consultants, sales and other key personnel. The market for highly skilled workers and leaders in our industry is extremely competitive. We face competition for qualified professionals from, among others, technology companies, market research firms, consulting firms, financial services companies and electronic and print media companies, some of which have a greater ability to attract and compensate these professionals. Moreover, increasing wage inflation may affect our profit margin as we strive to provide compensation packages that are competitive. We face risks related to global labor shortages, and competitive markets have increased attrition throughout our sector. Additionally, some of the personnel that we attempt to hire are subject to non-compete agreements that could impede our shortterm recruitment efforts. Our employee hiring and retention also depend on our brand and reputation as well as our ability to build and maintain a diverse and inclusive workplace culture that enables our employees to thrive. We may also be limited in our ability to recruit internationally by restrictive domestic immigration laws, and changes to policies that restrain the flow of technical and professional talent could inhibit our ability to adequately staff our research and development and other efforts.

An inability to retain key personnel or to hire and train additional qualified personnel could materially adversely affect the quality of our products and services, as well as our future business and operating results or stock price. In addition, effective succession planning is important to our long-term success, and failure to ensure effective transfer of knowledge and smooth transitions involving key employees could hinder our strategic planning and execution.

Additionally, as a result of the COVID-19 pandemic, the vast majority of our employees transitioned to working from home. In early 2022, we began to operate under a hybrid virtual-first working environment, meaning that most of our employees have the option to work remotely at least some of the time for the foreseeable future. The hybrid working environment may impair our ability to maintain our culture of collaboration and continuous improvement, and may cause disruptions among our employees, including lost productivity, communication challenges and, potentially, employee dissatisfaction and attrition.

If we are unable to enforce and protect our intellectual property rights, our competitive position may be harmed. We rely on a combination of copyright, trademark, trade secret, patent, confidentiality, non-compete and other contractual provisions to protect our intellectual property rights. Despite our efforts to protect our intellectual property rights, unauthorized third parties may obtain and use technology or other information that we regard as proprietary. Our intellectual property rights may not survive a legal challenge to their validity or provide significant protect our proprietary rights to the same extent as the laws of the United States. Conducting business in certain foreign jurisdictions may require accepting compromised protections or yielding of rights to technology, data or intellectual property rights in order to access those markets. Accordingly, we may not be able to protect our intellectual property against unauthorized or undesired third-party copying or use, which could adversely affect our competitive position. Additionally, there can be no assurance that another party will not assert that we have infringed its intellectual property rights.

Our employees are subject to restrictive covenant agreements (which include provisions related to employees' ability to compete and solicit customers and employees) and assignment of invention agreements, to the extent permitted under applicable law. When the period expires relating to their particular restrictions, former employees may compete against us. If a former employee violates the provisions of the restrictive covenant agreement, we seek to enforce the restrictions but there is no assurance that we will be successful in our efforts.

Privacy concerns could damage our reputation and deter current and potential clients from using our products and services or attending our conferences. Concerns relating to global data privacy have the potential to damage our reputation and deter current and prospective clients from using our products and services or attending our conferences. In the ordinary course of our business and in accordance with applicable laws, we collect personal information (i) from our employees, (ii) from the users of our products and services, including conference attendees, and (iii) from prospective clients. We collect only basic personal information from our clients and prospects. While we believe our overall data privacy procedures are adequate, the theft or loss of such data, or concerns about our practices, even if unfounded, with regard to the collection, use, disclosure, or security of this personal information or other data protection related matters could damage our reputation and materially adversely affect our operating results. Any systems failure or compromise of our security that results in the disclosure of our users' personal data could seriously limit the consumption of our products and services and the attendance at our conferences, as well as harm our reputation and brand and, therefore, our business.

We are exposed to risks related to cybersecurity. A significant portion of our business is conducted over the internet and we rely on the secure processing, storage and transmission of confidential, sensitive, proprietary and other types of information relating to our business operations and confidential and sensitive information about our customers and employees in our computer systems and networks, and in those of our third-party vendors. Individuals, groups, and state-sponsored organizations may take steps that pose threats to our operations, our computer systems, our employees, and our customers. The cybersecurity risks we face range from cyber attacks common to most industries, such as the development and deployment of malicious software to gain access to our networks and attempt to steal confidential information, launch distributed denial of service attacks, or attempt other coordinated disruptions, to more advanced threats that target us because of our prominence in the global research and advisory field.

Like many multinational corporations, we, and some third parties upon which we rely, have experienced cyber attacks on our computer systems and networks in the past and may experience them in the future, likely with more frequency and sophistication, and involving a broader range of devices and modes of attack, all of which will increase the difficulty of detecting and successfully defending against them. To date, none have resulted in any material adverse impact to our business, operations, products, services or customers. We have implemented various security controls to both meet our security obligations, while also defending against constantly evolving security threats. Our security controls help to secure our information systems, including our computer systems, intranet, proprietary websites, email and other telecommunications and data networks, and we scrutinize the security of outsourced website and service providers prior to retaining their services. However, the security measures implemented by us or by our outside service providers may not be effective and our systems (and those of our outside service providers) are vulnerable to theft, loss, damage and interruption from a number of potential sources and events, including unauthorized access or security breaches, cyber attacks, computer viruses, power loss, or other disruptive events. As a result of transitioning to a virtual-first hybrid, remote-work environment, most of our employees are working remotely, which magnifies the importance of the integrity of our remote access security measures. Additionally, the security compliance landscape continues to evolve, requiring us to stay apprised of changes in cybersecurity laws, regulations, and security requirements required by our clients, such as the European Union General Data Protection Regulation (GDPR), the California Consumer Privacy Act (CCPA) and California Privacy Rights Act (CPRA), the Brazilian General Data Protection Law (LGPD), the Chinese Cybersecurity, Data Security and Personal Information Protection laws (and other new and proposed data protection laws), International Organization for Standardization (ISO), and National Institute of Standards and Technology (NIST). Recent well-publicized security breaches at other companies have led to enhanced government and regulatory scrutiny of the measures taken by companies to protect against cyber attacks, and may in the future result in heightened cybersecurity requirements, including additional regulatory expectations for oversight of vendors and service providers.

A cyber attack, widespread internet failure or internet access limitations, or disruption of our critical information technology systems through denial of service, viruses, or other events could cause delays in initiating or completing sales, impede delivery of our products and services to our clients, disrupt other critical client-facing or business processes or dislocate our critical internal functions. Additionally, any material breaches of cybersecurity or other technology-related catastrophe, or media reports of perceived security vulnerabilities to our systems or those of our third parties, even if no breach has been attempted or occurred, could cause us to experience reputational harm, loss of customers and revenue, fines, regulatory actions and scrutiny, sanctions or other statutory penalties, litigation, liability for failure to safeguard our customers' information, or financial losses that are either not insured against or not fully covered through any insurance maintained by us.

Any of the foregoing may have a material adverse effect on our business, operating results and financial condition.

We may experience outages and disruptions of our online services if we fail to maintain an adequate operations infrastructure. Our increasing user traffic and complexity of our products and services demand more computing power. We have invested substantial amounts and expect to continue investing (as necessary) in access to data centers and equipment and in moving more of our workload into cloud services, upgrading our technology and network infrastructure to handle increased traffic on our websites, and delivering our products and services through emerging channels, such as mobile applications. However, any inefficiencies or operational failures could diminish the quality of our products, services, and user experience, resulting in damage to our reputation and loss of current and potential users, subscribers, and advertisers, potentially harming our financial condition and operating results.

We have grown, and may continue to grow, through acquisitions and strategic investments, which could involve substantial risks. We have made and may continue to make acquisitions of, or significant investments in, businesses that offer complementary products and services or otherwise support our growth objectives. The risks involved in each acquisition or investment include the possibility of paying more than the value we derive from the acquisition, dilution of the interests of our current stockholders should we issue stock in the acquisition, decreased working capital, increased indebtedness, the assumption of undisclosed liabilities and unknown and unforeseen risks, the ability to retain key personnel of the acquired company, the inability to integrate the business of the acquired company, increase revenue or fully realize anticipated synergies,

the time to train the sales force to market and sell the products of the acquired business, the potential disruption of our ongoing business and the distraction of management from our day to day business. The realization of any of these risks could adversely affect our business. Additionally, we face competition in identifying acquisition targets and consummating acquisitions.

We face risks related to leased office space. We assumed a significant amount of leased office space, in particular in Arlington, Virginia, in connection with the acquisition of CEB Inc. in 2017. In Arlington, we have consolidated all our businesses into a single building and have sublet substantially all of the excess space in our other properties. Through our real estate consolidations and other related activities, we seek to secure quality subtenants with appropriate sublease terms. However, if we fail to secure quality subtenants, or subtenants default on their sublease obligations with us or otherwise terminate their subleases with us, we may experience a loss of planned sublease rental income, which could result in a material charge against our operating results. Additionally, the long-term impact of responses to COVID-19 on leased office space availability and rental costs of leased office space is not yet known.

To accommodate our growth going forward, we have moved to a global hoteling model to better manage our footprint and operating expenses, and will secure new space when the opportunities and need arise. If the new spaces are not completed on schedule, or if the landlord defaults on its commitments and obligations pursuant to the new leases, we may incur additional expenses. In addition, unanticipated difficulties in initiating operations in a new space, including construction delays, natural disasters, IT system interruptions, or other infrastructure support problems, could result in a delay in moving into the new space, resulting in a potential loss of employee and operational productivity and a loss of revenue and/or additional expenses, which could also have an adverse, material impact on our operating results.

Our sales to governments are subject to appropriations and some may be terminated early. We derive significant revenues from research and consulting contracts with the United States government and its respective agencies, numerous state and local governments and their respective agencies, and foreign governments and their agencies. At December 31, 2022 and 2021, approximately \$932 million and \$790 million, respectively, of our outstanding revenue contracts were attributable to government entities. Our U.S. government contracts are subject to the approval of appropriations by the U.S. Congress to fund the agencies contracting for our services. Additionally, our contracts at the state and local levels, as well as foreign government contracts, are subject to various government entity without cause or penalty ("termination for convenience"). In addition, contracts with U.S. federal, state and local, and foreign governments and their respective agencies are subject to increasingly complex bidding procedures and compliance requirements, as well as intense competition. Failure to adequately abide by these procedures and compliance requirements from doing future business with a government or agency. Moreover, while terminations by governments for lack of funding have not been significant historically, should appropriations for the various governments or their agencies that contract with us be curtailed, or should our government contracts be terminated for convenience, we may experience a significant loss of revenues.

We may not be able to maintain the equity in our brand name. We believe that our "Gartner" brand, in particular our independence, is critical to our efforts to attract and retain clients and top talent, and that the importance of brand recognition will increase as competition increases. We may also discover that our brand, though recognized, is not perceived to be relevant by new market segments we have targeted. We may expand our marketing activities to promote and strengthen the Gartner brand and may need to increase our marketing budget, hire additional marketing and public relations personnel, and expend additional sums to protect our brand and otherwise increase expenditures to create and maintain client brand loyalty. If we fail to effectively promote, maintain, and protect the Gartner brand, or incur excessive expenses in doing so, our future business and operating results could be materially adversely impacted.

Our outstanding debt obligations could negatively impact our financial condition and future operating results. As of December 31, 2022, the Company had outstanding debt of \$282 million under its 2020 term loan and revolving credit facility (the "2020 Credit Agreement"), \$800 million of Senior Notes due 2028 (the "2028 Notes"), \$600 million of Senior Notes due 2029 (the "2029 Notes") and \$800 million of Senior Notes due 2030 (the "2030 Notes"). Additional information regarding the 2020 Credit Agreement, the 2028 Notes, the 2029 Notes and the 2030 Notes is included in Note 6 — Debt in the Notes to Consolidated Financial Statements.

The debt service requirements of these borrowings could impair our future financial condition and operating results. In addition, the affirmative, negative and financial covenants of the 2020 Credit Agreement, as well as the covenants related to the Senior Notes, could limit our future financial flexibility. A failure to comply with these covenants could result in acceleration of all amounts outstanding, which could materially impact our financial condition unless accommodations could be negotiated with our lenders and noteholders. No assurance can be given that we would be successful in doing so, or that any accommodations that we were able to negotiate would be on terms as favorable as those currently in place. The outstanding debt may limit the

amount of cash or additional credit available to us, which could restrain our ability to expand or enhance products and services, respond to competitive pressures or pursue future business opportunities requiring substantial investments of additional capital.

In addition, variable-rate borrowings under our 2020 Credit Agreement typically use LIBOR as a benchmark based on market participant judgments for establishing the rate of interest. We expect LIBOR to disappear entirely after June 2023 for rates applicable to the 2020 Credit Agreement and our existing derivatives contracts. The Alternative Reference Rates Committee (ARRC), which was convened by the Federal Reserve Board and the New York Fed, has identified the Secured Overnight Financing Rate (SOFR) as the recommended risk-free alternative rate for USD LIBOR. The future consequences of a transition away from LIBOR on our variable-rate borrowings, including the possible transition to rates based on observable transactions, such as SOFR, cannot be predicted at this time, but could include an increase in the cost of our variable-rate indebtedness and volatility in our earnings.

We may require additional cash resources which may not be available on favorable terms or at all. We may require additional cash resources due to changed business conditions, implementation of our strategy and stock repurchase program, to repay indebtedness or to pursue future business opportunities requiring substantial investments of additional capital, including acquisitions. If our existing financial resources are insufficient to satisfy our requirements, we may seek additional borrowings or issue debt. Prevailing credit and debt market conditions may negatively affect debt availability and cost, and, as a result, financing may not be available in amounts or on terms acceptable to us, if at all. In addition, the incurrence of additional indebtedness would result in increased debt service obligations and could require us to agree to operating and financial covenants that would further restrict our operations.

Natural disasters, pandemics, terrorist acts, war, actions by governments, and other geopolitical activities could disrupt our operations. We operate in numerous U.S. and international locations, and we have offices in a number of major cities across the globe. The occurrence of, or concerns related to, a major weather event, earthquake, hurricane, flood, drought, volcanic activity, disease or pandemic, or other natural disaster could significantly disrupt our operations. In addition, acts of civil unrest, failure of critical infrastructure, terrorism, armed conflict, war (including the war in Ukraine), and abrupt political change, as well as responses by various governments and the international community to such acts, can have a negative effect on our business. Such events could cause delays in initiating or completing sales, impede delivery of our products and services to our clients, disrupt or shut down the internal functions and personnel, and in general harm our ability to conduct normal business operations, any of which can negatively impact our financial condition and operating results. Such events could also impact the timing and budget decisions of our clients, which could materially adversely affect our business.

Macroeconomic and Industry Risks

We are subject to risks from operating globally. We have clients in approximately 90 countries and territories and a substantial amount of our revenue is earned outside of the United States. Our operating results are subject to all of the risks typically inherent in international business activities, including general political and economic conditions in each country, challenges in staffing and managing foreign operations, changes in regulatory requirements, compliance with numerous and complex foreign laws and regulations, currency restrictions and fluctuations, the difficulty of enforcing client agreements, collecting accounts receivable and protecting intellectual property rights including against economic espionage in international jurisdictions. Further, we rely on local distributors or sales agents in some international locations. If any of these arrangements are terminated by our agent or us, we may not be able to replace the arrangement on beneficial terms or on a timely basis, or clients of the local distributor or sales agent may not want to continue to do business with us or our new agent.

Additionally, tariffs, trade barriers and restrictions, and other acts by governments to protect domestic markets or to retaliate against the trade tariffs and restrictions of other nations could negatively affect our business operations. In addition, the withdrawal of nations from existing common markets or trading blocs, such as the exit of the United Kingdom (UK) from the European Union (the EU), commonly referred to as Brexit, could be disruptive and negatively impact the business of our clients. We continue to monitor Brexit and its potential impacts on our results of operations and financial condition. Depending on the application of the terms of the trade and cooperation agreement, there could be near or long-term negative impacts on our clients who have significant operations in the UK. This may cause clients in the UK to forgo new purchases, and decrease renewals of subscription-based services and to request to cancel or renegotiate current subscription-based services. The impact of any of these effects of Brexit, among others, could materially harm our business and financial results.

Our operating results could be negatively impacted by global economic conditions. Our business is impacted by general economic conditions and trends in the United States and abroad, including without limitation inflation, slowing growth, rising interest rates and recession. In its recent report, Global Economics Prospects, January 2023, the World Bank reported that

global growth is projected to decelerate sharply in 2023, to its third weakest pace in nearly three decades, overshadowed only by the 2009 and 2020 global recessions. According to the World Bank, this reflects policy tightening aimed at containing very high inflation, worsening financial conditions, and continued disruptions from Russia's invasion of Ukraine. The report also notes that further negative shocks – such as higher inflation, even tighter policy, financial stress, deeper weakness in major economies, or rising geopolitical tensions – could push the global economy into recession. The World Bank predicts that global growth is expected to decelerate sharply to 1.7% in 2023 and increase modestly to 2.7% in 2024. A downturn in growth could negatively and materially affect future demand for our products and services in general, in certain geographic regions, in particular countries, or industry sectors, or could reduce demand for our in-person conferences. In addition, U.S. federal, state and local government spending limits may reduce demand for our products and services from those governmental agencies as well as organizations that receive funding from those agencies and could negatively affect macroeconomic conditions in the United States, which could further reduce demand for our products and services. Such difficulties could negatively impact our ability to maintain or improve the various business measurements we utilize (which are defined in this Annual Report), such as contract value and consulting backlog growth, client retention, wallet retention, consulting utilization rates, and the number of attendees and exhibitors at our conferences and other meetings. Failure to achieve acceptable levels of these indicators or improve them will negatively impact our financial condition, results of operations, and cash flows.

We face significant competition and our failure to compete successfully could materially adversely affect our results of operations, financial condition, and cash flows. The markets for our products and services are characterized by intense competition and we face direct competition from a significant number of independent providers of information products and services, including information available on the internet free of charge. We also compete indirectly against consulting firms and other information providers, including electronic and print media companies, some of which have greater financial, information gathering and marketing resources than we do. These indirect competitors could also choose to compete directly with us in the future. In addition, low barriers to entry exist in the markets in which we do business. As a result, new competitors may emerge, and existing competitors may start to provide additional or complementary services. Additionally, technological advances may provide increased competition from a variety of sources.

There can be no assurance that we will be able to successfully compete against current and future competitors and our failure to do so will result in loss of market share, diminished value in our products and services, reduced pricing and increased marketing expenditures. Furthermore, we will not be successful if we cannot compete effectively on quality of research and analysis, timely delivery of information, customer service, the ability to offer products to meet changing market needs for information and analysis, or price.

The COVID-19 pandemic had a material adverse impact on our operations and financial performance, specifically our Conferences segment, and may continue to have an adverse impact on our operations. We face challenges from evolving factors related to the COVID-19 pandemic that are not within our control, remain uncertain and to which we may not effectively respond. For example, our operations span numerous locations around the world, and many local governments and countries may impose various restrictions on our employees, partners and customers' physical movement to limit the spread of COVID-19. These restrictions are constantly changing, and we cannot predict how long and to what extent they will continue. We also face increased operational hurdles as we make efforts to promote employee health and safety, including limiting travel and implementing a hybrid virtual-first work policy, meaning that most of our employees will have the option to work remotely at least some of the time, for the foreseeable future.

Additionally, for the continuing risks we face in our Conferences segment related to COVID-19, please refer above to the risk factor "*The profitability and success of our conferences and other meetings are subject to external factors beyond our control.*"

We are exposed to volatility in foreign currency exchange rates from our international operations. A significant portion of our revenues are typically derived from sales outside of the United States. Revenues earned outside the United States are typically transacted in local currencies, which may fluctuate significantly against the U.S. dollar. While we use forward exchange contracts to a limited extent to seek to mitigate foreign currency risk, our revenues and results of operations could be adversely affected by unfavorable foreign currency fluctuations.

Our business could be negatively impacted by climate change. While we seek to mitigate the business risks associated with climate change for our operations, there are inherent climate-related risks wherever business is conducted. Access to clean water and reliable energy in the communities where we conduct our business, whether for our offices, clients, vendors or other stakeholders is a priority. We have large offices in Connecticut, Florida, India, the United Kingdom, Spain and Australia, and other locations that are vulnerable to climate change effects. Changing market dynamics, global policy developments, and the increasing frequency and impact of extreme weather events on critical infrastructure in the U.S. and elsewhere have the potential to disrupt our business, the business of our vendors, and the business clients, and may cause us to experience higher attrition, losses and additional costs to maintain or resume operations.

Failure to achieve ESG commitments or meet stakeholder expectations in ESG could harm our reputation. We have committed to achieve net-zero greenhouse gas emissions by 2035 in accordance with the SBTi's Net-Zero Standard. Our ability to achieve this and other ESG goals is subject to numerous risks outside of our control. Our failure to achieve them or continue practices that meet evolving stakeholder expectations in ESG could harm our reputation, adversely affect our ability to attract and retain employees or clients and expose us to increased scrutiny from investors and regulatory authorities.

Legal and Regulatory Risks

Our failure to comply with complex U.S. and foreign laws and regulations could have a material adverse effect on our operations or financial condition. Our business and operations may be conducted in countries where corruption has historically penetrated the economy. It is our policy to comply, and to require our local partners, distributors, agents, and those with whom we do business to comply, with all applicable anti-bribery and anti-corruption laws, such as the U.S. Foreign Corrupt Practices Act, the UK Bribery Act, regulations established by the Office of Foreign Assets Control (OFAC) and with applicable local laws of the foreign countries in which we operate. There can be no assurance that all of our employees, contractors and agents will comply with the Company's policies that mandate compliance with these laws. Any determination that we have violated or are responsible for violations of these laws, even if inadvertent, could be costly and disrupt our business, which could have a material adverse effect on our business, results of operations, financial condition, liquidity and cash flows, as well as on our reputation. For example, during the second half of 2018 we fully cooperated with a South African government commission established to review a wide range of issues related to the country's revenue service, including the procurement and fulfillment of consulting agreements we entered into with the revenue service through a sales agent from late 2014 through early 2017. In parallel, we commenced an internal investigation regarding this matter. We voluntarily disclosed the matter to the SEC and Department of Justice (DOJ) in November 2018. Since that time, we have cooperated fully with their review, and we are working toward a resolution. At this time, we do not believe the ultimate outcome of these matters will have a material effect on our financial results, however, an unexpected adverse resolution of these matters could negatively impact our financial condition, results of operations, and liquidity.

In addition, continuously evolving data protection laws and regulations, such as the European Union General Data Protection Regulation (GDPR) and the decision in the *Schrems II* case, the California Consumer Privacy Act (CCPA) and California Privacy Rights Act (CPRA), the Brazilian General Data Protection Law (LGPD), the Chinese Cybersecurity, Data Security and Personal Information laws and other new and proposed data protection laws, pose increasingly complex compliance challenges. We have implemented GDPR, CCPA, CPRA and LGPD compliance programs, as well as policies and processes to comply with the applicable Chinese data protection laws. In the meantime, Gartner will continue to maintain and rely upon our comprehensive global data protection compliance program, which includes administrative, technical, and physical controls to safeguard our associates' and clients' personal data. The interpretation and application of these laws in the United States, the EU, China and elsewhere are often uncertain, inconsistent and ever changing. Complying with these various laws could cause us to incur substantial costs or require us to change our business practices in a manner adverse to our business.

We face risks related to litigation. We are, and in the future may be, subject to a variety of legal actions, such as employment, breach of contract, intellectual property-related, and business torts, including claims of unfair trade practices and misappropriation of trade secrets. Given the nature of our business, we are also subject to defamation (including libel and slander), negligence, or other claims relating to the information we publish. Regardless of the merits of any claim and despite vigorous efforts to defend any such claim, claims can affect our reputation, and responding to any such claim could be time consuming, result in costly litigation and require us to enter into settlements, royalty and licensing agreements which may not be offered or available on reasonable terms. If a claim is made against us that we cannot defend or resolve on reasonable terms, our business, brand, and financial results could be materially adversely affected.

We face risks related to taxation. We are a global company and a substantial amount of our earnings is generated outside of the United States and taxed at rates other than the U.S. statutory federal income tax rate. Our effective tax rate, financial position and results of operations could be adversely affected by earnings being higher than anticipated in jurisdictions with higher statutory tax rates and, conversely, lower than anticipated in jurisdictions that have lower statutory tax rates, by changes in the valuation of our deferred tax assets and/or by changes in tax laws or accounting principles and their interpretation by relevant authorities. Corporate tax reform, base-erosion efforts and tax transparency continue to be high priorities in many countries. Tax reform legislation is being proposed or enacted in a number of jurisdictions where we do business. The Organization for Economic Co-operation and Development ("the OECD") has issued various proposals that would change long-standing global tax principles. These proposals include a two-pillar approach to global taxation (BEPS 2.0/ Pillar Two), focusing on global profit allocation and a global minimum tax rate. On December 12, 2022, the European Union member states agreed to implement the OECD's global corporate minimum tax rate of 15%, to be effective as of January 2024. Other countries are also actively considering changes to their tax laws to adopt certain parts of the OECD's proposals. In December 2022, South Korea

enacted new global minimum tax rules to align with Pillar Two. The enactment of this and similar legislation could significantly increase our tax obligations in many countries where we do business. These actual, potential, and other changes, both individually and collectively, could materially increase our effective tax rate and negatively impact our financial position, results of operations, and cash flows. We will continue to monitor and reflect the impact of such legislative changes in future financial statements as appropriate.

In addition, our tax filings for various years are subject to examination by domestic and international taxing authorities and, during the ordinary course of business, we are under audit by various tax authorities. Recent and future actions on the part of the OECD and various governments have increased scrutiny of our tax filings. Although we believe that our tax filings and related accruals are reasonable, the final resolution of tax audits may be materially different from what is reflected in our historical tax provisions and accruals and could have a material adverse effect on our effective tax rate, financial position, results of operations, and cash flows.

Our corporate compliance program cannot guarantee that we are in compliance with all applicable laws and regulations. We operate in a number of countries, including emerging markets, and as a result we are required to comply with numerous, and in many cases, changing international and U.S. federal, state and local laws and regulations, including regulations relating to the ongoing Russia-Ukraine war. Accordingly, we have a corporate compliance program that includes the creation of appropriate policies defining employee behavior that mandate adherence to laws, employee training, annual affirmations, monitoring and enforcement. However, failure of any employee to comply with any of these laws, regulations or our policies, could result in a range of liabilities for the employee and for the Company, including, but not limited to, significant penalties and fines, sanctions and/or litigation, and the expenses associated with defending and resolving any of the foregoing, any of which could have a negative impact on our reputation and business.

Risks Related to Our Common Stock

Our anti-takeover protections may discourage or prevent a change of control, even if a change in control would be beneficial to our stockholders. Provisions of our restated certificate of incorporation and bylaws and Delaware law may make it difficult for any party to acquire control of us in a transaction not approved by our Board of Directors. These provisions include: (i) the ability of our Board of Directors to issue and determine the terms of preferred stock; (ii) advance notice requirements for inclusion of stockholder proposals at stockholder meetings; and (iii) the anti-takeover provisions of Delaware law. These provisions could discourage or prevent a change of control or change in management that might provide stockholders with a premium to the market price of their common stock.

ITEM 1B. UNRESOLVED STAFF COMMENTS.

None.

ITEM 2. PROPERTIES.

As of December 31, 2022, we leased approximately 20 domestic and 65 international office properties for our ongoing business operations. These offices, which exclude certain properties that we sublease to others, support our executive and administrative activities, research and consulting, sales, systems support, operations, and other functions. Our corporate office is based in Stamford, Connecticut. We also maintain an important presence in: Fort Myers, Florida; Arlington, Virginia; Egham, the United Kingdom; Gurgaon, India; Irving, Texas; and Barcelona, Spain. The Company does not own any real property.

Our Stamford corporate headquarters is comprised of leased office space in two buildings located on the same campus. Our lease for the Stamford headquarters facility expires in 2027 and contains three five-year renewal options at fair value.

In early 2022, we began to operate under a hybrid virtual-first working environment, meaning that most of our employees have the option to work remotely at least some of the time for the foreseeable future. As a result, we believe our current real estate footprint is sufficient to support future growth.

ITEM 3. LEGAL PROCEEDINGS.

We are involved in legal and administrative proceedings and litigation arising in the ordinary course of business. We believe that the potential liability, if any, in excess of amounts already accrued from all proceedings, claims and litigation will not have a material effect on our financial position, cash flows or results of operations when resolved in a future period.

ITEM 4. MINE SAFETY DISCLOSURES.

Not applicable.

PART II

ITEM 5. MARKET FOR REGISTRANT'S COMMON EQUITY, RELATED STOCKHOLDER MATTERS AND ISSUER PURCHASES OF EQUITY SECURITIES.

Our common stock is listed on the New York Stock Exchange under the symbol "IT". As of February 3, 2023, there were 969 holders of record of our common stock. Our 2023 Annual Meeting of Stockholders will be held virtually on June 1, 2023.

SECURITIES AUTHORIZED FOR ISSUANCE UNDER EQUITY COMPENSATION PLANS

The equity compensation plan information set forth in Part III, Item 12 of this Annual Report on Form 10-K is hereby incorporated by reference into this Part II, Item 5.

SHARE REPURCHASES

In May 2015, our Board of Directors (the "Board") authorized a share repurchase program to repurchase up to \$1.2 billion of our common stock. The Board authorized incremental share repurchases of up to an additional \$1.6 billion and \$1.0 billion of the Company's common stock during 2021 and 2022, respectively. On February 2, 2023, the Company's Board of Directors authorized incremental share repurchases of up to an additional \$400 million of Gartner's common stock. The Company may repurchase its common stock from time-to-time in amounts, at prices and in the manner that the Company deems appropriate, subject to the availability of stock, prevailing market conditions, the trading price of the stock, the Company's financial performance and other conditions. Repurchases may be made through open market purchases (which may include repurchase plans designed to comply with Rule 10b5-1 of the Securities Exchange Act of 1934, as amended), accelerated share repurchases, private transactions or other transactions and will be funded by cash on hand and borrowings. Repurchases may also be made from time-to-time in connection with the settlement of the Company's stock-based compensation awards. The table below summarizes the repurchases of our common stock during the three months ended December 31, 2022 pursuant to our share repurchase program and the settlement of stock-based compensation awards.

| Period | Total Number of Average Shares Price Paid Purchased Per Share (#) (\$) | | Total Number of Shares Purchased Under Announced Programs (#) | Approximate Dollar Value of Shares That May Yet Be Purchased Under the Plans or Programs (in thousands) | | |
|---------------------------------------|--|----|---|--|----|---------|
| October 1, 2022 to October 31, 2022 | 24,587 | \$ | 279.60 | 24,196 | \$ | 606,007 |
| November 1, 2022 to November 30, 2022 | 9,392 | | 320.65 | | | 606,007 |
| December 1, 2022 to December 31, 2022 | 4,189 | | 344.30 | | \$ | 606,007 |
| Total for the quarter (1) | 38,168 | \$ | 296.80 | 24,196 | | |

(1) The repurchased shares during the three months ended December 31, 2022 included purchases for both the settlement of stock-based compensation awards and open market purchases.

ITEM 6. [RESERVED]

ITEM 7. MANAGEMENT'S DISCUSSION AND ANALYSIS OF FINANCIAL CONDITION AND RESULTS OF OPERATIONS.

The purpose of this Management's Discussion and Analysis ("MD&A") is to facilitate an understanding of significant factors influencing the operating results, financial condition and cash flows of Gartner, Inc. Additionally, the MD&A conveys our expectations of the potential impact of known trends, events or uncertainties that may impact future results. You should read this discussion in conjunction with our consolidated financial statements and related notes included in this Annual Report on Form 10-K. Historical results and percentage relationships are not necessarily indicative of operating results for future periods. References to "Gartner," the "Company," "we," "our" and "us" in this MD&A are to Gartner, Inc. and its consolidated subsidiaries.

This MD&A provides an analysis of our consolidated financial results, segment results and cash flows for 2022 and 2021 under the headings "Results of Operations," "Segment Results" and "Liquidity and Capital Resources." For a similar detailed discussion comparing 2021 and 2020, refer to those headings under Item 7., "Management's Discussion and Analysis of Financial Condition and Results of Operations," in our Annual Report on Form 10-K for the year ended December 31, 2021. In addition to GAAP results, we provide foreign currency neutral dollar amounts and percentages for our revenues, certain expenses, contract values and other metrics. These foreign currency neutral dollar amounts and percentages eliminate the effects of exchange rate fluctuations and thus provide a more accurate and meaningful trend in the underlying data being measured. We calculate foreign currency neutral dollar amounts by converting the underlying amounts in local currency for different periods into U.S. dollars by applying the same foreign exchange rates to all periods presented.

FORWARD-LOOKING STATEMENTS

In addition to historical information, this Annual Report on Form 10-K contains certain forward-looking statements within the meaning of Section 27A of the Securities Act of 1933, as amended, and Section 21E of the Securities Exchange Act of 1934, as amended. Forward-looking statements are any statements other than statements of historical fact, including statements regarding our expectations, beliefs, hopes, intentions, projections or strategies regarding the future. In some cases, forward-looking statements can be identified by the use of words such as "may," "will," "expect," "should," "could," "believe," "plan," "anticipate," "estimate," "predict," "potential," "continue" or other words of similar meaning.

We operate in a very competitive and rapidly changing environment that involves numerous known and unknown risks and uncertainties, some of which are beyond our control. Although we believe that the expectations reflected in any of our forwardlooking statements are reasonable, actual results could differ materially from those projected or assumed in any of our forwardlooking statements. Our future quarterly and annual revenues, operating income, results of operations and cash flows, as well as any forward-looking statement, are subject to change and to inherent risks and uncertainties, such as those disclosed or incorporated by reference in our filings with the Securities and Exchange Commission. Important factors that could cause our actual results, performance and achievements, or industry results to differ materially from estimates or projections contained in our forward-looking statements include, among others, the following: the impact of general economic conditions, including inflation (and related monetary policy by governments in response to inflation), on economic activity and our operations; changes in macroeconomic and market conditions and market volatility, including interest rates and the effect on the credit markets and access to capital; the impact of global economic and geopolitical conditions, including inflation, recession and the COVID-19 pandemic; our ability to carry out our strategic initiatives and manage associated costs; our ability to recover potential claims under our event cancellation insurance; the timing of conferences and meetings, in particular our Gartner Symposium/Xpo series that normally occurs during the fourth quarter; our ability to achieve and effectively manage growth, including our ability to integrate our acquisitions and consummate and integrate future acquisitions; our ability to pay our debt obligations; our ability to maintain and expand our products and services; our ability to expand or retain our customer base; our ability to grow or sustain revenue from individual customers; our ability to attract and retain a professional staff of research analysts and consultants as well as experienced sales personnel upon whom we are dependent, especially in light of increasing labor competition; our ability to achieve continued customer renewals and achieve new contract value, backlog and deferred revenue growth in light of competitive pressures; our ability to successfully compete with existing competitors and potential new competitors; our ability to enforce and protect our intellectual property rights; additional risks associated with international operations, including foreign currency fluctuations; the impact on our business resulting from changes in international conditions, including those resulting from the war in Ukraine and current and future sanctions imposed by governments or other authorities; the impact of restructuring and other charges on our businesses and operations; cybersecurity incidents; risks associated with the creditworthiness, budget cuts, and shutdown of governments and agencies; our ability to meet ESG commitments; the impact of changes in tax policy (including the recently enacted Inflation Reduction Act of 2022) and heightened scrutiny from various taxing authorities globally; changes to laws and regulations; and other risks and uncertainties. The potential fluctuations in our operating income could cause period-to-period comparisons of operating results not to be meaningful and could provide an unreliable indication of future operating results. A description of the risk factors associated with our business is included under "Risk Factors" in Item 1A. of this Annual Report on Form 10-K, which is incorporated herein by reference.

Forward-looking statements are subject to risks, estimates and uncertainties that could cause actual results to differ materially from those discussed in, or implied by, the forward-looking statements. Factors that might cause such a difference include, but are not limited to, those listed above or described under "Risk Factors" in Item 1A of this Annual Report on Form 10-K. Readers should not place undue reliance on these forward-looking statements, which reflect management's opinion only as of the date on which they were made. Forward-looking statements in this Annual Report on Form 10-K speak only as of the date hereof, and forward-looking statements in documents attached that are incorporated by reference speak only as of the date of those documents. Except as required by law, we disclaim any obligation to review or update these forward-looking statements to reflect events or circumstances as they occur.

BUSINESS OVERVIEW

Gartner, Inc. (NYSE: IT) delivers actionable, objective insight to executives and their teams. Our expert guidance and tools enable faster, smarter decisions and stronger performance on an organization's mission critical priorities.

We are a trusted advisor and an objective resource for more than 15,000 enterprises in approximately 90 countries and territories — across all major functions, in every industry and enterprise size.

Gartner delivers its products and services globally through three business segments – Research, Conferences and Consulting, as described below.

- **Research** equips executives and their teams from every function and across all industries with actionable, objective insight, guidance and tools. Our experienced experts deliver all this value informed by a combination of practitioner-sourced and data-driven research to help our clients address their mission critical priorities.
- **Conferences** provides executives and teams across an organization the opportunity to learn, share and network. From our Gartner Symposium/Xpo series, to industry-leading conferences focused on specific business roles and topics, to peer-driven sessions, our offerings enable attendees to experience the best of Gartner insight and guidance.
- **Consulting** serves senior executives leading technology-driven strategic initiatives leveraging the power of Gartner's actionable, objective insight. Through custom analysis and on-the-ground support we enable optimized technology investments and stronger performance on our clients' mission critical priorities.

Recent Events

The invasion of Ukraine by Russia and the sanctions and other measures being imposed in response to this conflict have increased the level of economic and political uncertainty. In March 2022, we began winding down our business in Russia. Russia has not composed a material portion of our consolidated revenues, net income, net assets or workforce. We do not have a business in Ukraine. Other impacts due to this evolving situation are currently unknown and could subject our business to materially adverse consequences should the situation escalate or cause an expansion of economic disruption beyond its current scope to the rest of Europe, where a material portion of our business is carried out. A prolonged disruption may adversely affect our business operations, financial performance and results of operations.

Inflation rates, particularly in North America and Europe, have increased significantly in the past year. Inflation has not had a material effect on our business operations, financial performance and results of operations, other than its impact on the general economy. However, if our costs, in particular personnel-related costs, were to become subject to significant inflationary pressures, we may not be able to fully offset such higher costs through price increases in future periods. Our inability or failure to realize these offsets could adversely affect our business operations, financial performance and results of operations.

On August 16, 2022, the Inflation Reduction Act of 2022 was enacted into law in the United States. The statute includes a 15% corporate alternative minimum tax on U.S. corporations with adjusted financial statement income in excess of \$1.0 billion which is effective for taxable years beginning after December 31, 2022. The statute also includes a 1% excise tax on publicly traded U.S. corporations for the value of any of its stock that is repurchased by the corporation, excluding certain excepted repurchases. We do not expect it will have a material impact on our future U.S. tax expense, cash taxes and effective tax rate. We also do not expect it to have a material impact on the amount of potential future share repurchases.

In November 2022, we entered into a definitive agreement to sell our TalentNeuron business. As of December 31, 2022, the assets and liabilities of TalentNeuron were considered held for sale, resulting in \$49.0 million of assets held for sale and \$30.8 million of liabilities held for sale on the Consolidated Balance Sheet. The majority of the held for sale assets were goodwill, intangible assets, net and accounts receivable, with carrying amounts of \$16.0 million, \$9.5 million and \$15.9 million, respectively, while the majority of the held for sale liabilities was deferred revenues, with a carrying amount of \$27.1 million. TalentNeuron is included in our Research segment.

On February 2, 2023, we completed the sale of TalentNeuron for approximately \$164.0 million, prior to final working capital adjustments.

BUSINESS MEASUREMENTS

We believe that the following business measurements are important performance indicators for our business segments:

| BUSINESS SEGMENT | BUSINESS MEASUREMENT |
|-------------------------|---|
| Research | Contract value represents the dollar value attributable to all of our subscription-related contracts. It is calculated as the annualized value of all contracts in effect at a specific point in time, without regard to the duration of the contract. Contract value primarily includes Research deliverables for which revenue is recognized on a ratable basis, as well as other deliverables (primarily Conferences tickets) for which revenue is recognized when the deliverable is utilized. Comparing contract value year-over-year not only measures the short-term growth of our business, but also signals the long-term health of our Research subscription business since it measures revenue that is highly likely to recur over a multi-year period. Our contract value consists of Global Technology Sales contract value, which includes sales to all other functional leaders. |
| | Client retention rate represents a measure of client satisfaction and renewed business relationships at a specific point in time. Client retention is calculated on a percentage basis by dividing our current clients, who were also clients a year ago, by all clients from a year ago. Client retention is calculated at an enterprise level, which represents a single company or customer. |
| | Wallet retention rate represents a measure of the amount of contract value we have retained with clients over a twelve-month period. Wallet retention is calculated on a percentage basis by dividing the contract value of our current clients, who were also clients a year ago, by the contract value from a year ago, excluding the impact of foreign currency exchange. When wallet retention exceeds client retention, it is an indication of retention of higher-spending clients, or increased spending by retained clients, or both. Wallet retention is calculated at an enterprise level, which represents a single company or customer. |
| Conferences | Number of destination conferences represents the total number of hosted virtual or in-person conferences completed during the period. Single day, local meetings are excluded. |
| | Number of destination conferences attendees represents the total number of people who attend virtual or in-person conferences. Single day, local meetings are excluded. |
| Consulting | Consulting backlog represents future revenue to be derived from in-process consulting and benchmark analytics engagements. |
| | Utilization rate represents a measure of productivity of our consultants. Utilization rates are calculated for billable headcount on a percentage basis by dividing total hours billed by total hours available to bill. |
| | Billing rate represents earned billable revenue divided by total billable hours. |
| | Average annualized revenue per billable headcount represents a measure of the revenue generating ability of an average billable consultant and is calculated periodically by multiplying the average billing rate per hour times the utilization percentage times the billable hours available for one year. |

EXECUTIVE SUMMARY OF OPERATIONS AND FINANCIAL POSITION

The fundamentals of our strategy include a focus on creating actionable insights for executive leaders and their teams, delivering innovative and highly differentiated product offerings, building a strong sales capability, providing world class client service with a focus on client engagement and retention, and continuously improving our operational effectiveness.

We had total revenues of \$5.5 billion in 2022, an increase of 16% compared to 2021 on a reported basis and 20% excluding the foreign currency impact. Net income increased to \$807.8 million in 2022 from \$793.6 million in 2021 and diluted earnings per share was \$9.96 in 2022 compared to \$9.21 in 2021.

Research revenues increased to \$4.6 billion in 2022, an increase of 12% compared to 2021 on a reported basis and 16% excluding the foreign currency impact. The Research gross contribution margin was 74% in both 2022 and 2021. Contract value was \$4.7 billion at December 31, 2022, an increase of 12% compared to December 31, 2021 on a foreign currency neutral basis.

Conferences revenues increased to \$389.3 million in 2022, an increase of 82% compared to 2021 on a reported basis and 90% excluding the foreign currency impact. The Conferences gross contribution margin was 54% and 62% in 2022 and 2021, respectively. We held 25 in-person and 16 virtual conferences in 2022, and 39 virtual conferences in 2021.

Consulting revenues increased to \$481.8 million in 2022, an increase of 15% compared to 2021 on a reported basis and 22% excluding the foreign currency impact. The Consulting gross contribution margin was 39% and 38% in 2022 and 2021, respectively. Backlog was \$139.7 million at December 31, 2022.

Cash provided by operating activities was \$1.1 billion and \$1.3 billion during 2022 and 2021, respectively. As of December 31, 2022, we had \$698.0 million of cash and cash equivalents and approximately \$1.0 billion of available borrowing capacity on our revolving credit facility. During 2022, we repurchased 3.8 million shares of the Company's common stock for an aggregate purchase price of approximately \$1.0 billion.

CRITICAL ACCOUNTING POLICIES AND ESTIMATES

The preparation of our consolidated financial statements requires the application of appropriate accounting policies and the use of estimates. Our significant accounting policies are described in Note 1 — Business and Significant Accounting Policies in the Notes to Consolidated Financial Statements. Management considers the policies discussed below to be critical to an understanding of our consolidated financial statements because their application requires complex and subjective management judgments and estimates. Specific risks for these critical accounting policies are also described below.

The preparation of our consolidated financial statements requires us to make estimates and assumptions about future events. We develop our estimates using both current and historical experience, as well as other factors, including the general economic environment and actions we may take in the future. We adjust such estimates when facts and circumstances dictate. However, our estimates may involve significant uncertainties and judgments and cannot be determined with precision. In addition, these estimates are based on our best judgment at a point in time and, as such, they may ultimately differ materially from actual results. Ongoing changes in our estimates could be material and would be reflected in the Company's consolidated financial statements in future periods.

Our critical accounting policies and estimates are described below.

Revenue recognition — Our revenue by significant source is accounted for as follows:

- Research revenues are mainly derived from subscription contracts for research products. The related revenues are deferred and recognized ratably over the applicable contract term. Fees derived from assisting organizations in selecting the right business software for their needs are recognized when the leads are provided to vendors.
- Conferences revenues are deferred and recognized upon the completion of the related conference or meeting.
- Consulting revenues are principally generated from fixed fee or time and materials engagements. Revenues from fixed fee
 contracts are recognized as we work to satisfy our performance obligations. Revenues from time and materials
 engagements are recognized as work is delivered and/or services are provided. Revenues related to contract optimization
 engagements are contingent in nature and are only recognized upon satisfaction of all conditions related to their payment.

The majority of our Research contracts are billable upon signing, absent special terms granted on a limited basis from time to time. Research contracts are generally non-cancelable and non-refundable, except for government contracts that may have cancellation or fiscal funding clauses. It is our policy to record the amount of a subscription contract that is billable as a fee receivable at the time the contract is signed with a corresponding amount as deferred revenue because the contract represents a legally enforceable claim.

Note 1 — Business and Significant Accounting Policies and Note 9 — Revenue and Related Matters in the Notes to Consolidated Financial Statements provide additional information regarding our revenues.

Accounting for income taxes — The Company uses the asset and liability method of accounting for income taxes. We estimate our income taxes in each of the jurisdictions where the Company operates. This process involves estimating our current tax expense or benefit together with assessing temporary differences resulting from differing treatment of items for tax and accounting purposes. These differences result in deferred tax assets and liabilities, which are included in our consolidated balance sheets. When assessing the realizability of deferred tax assets, we consider if it is more likely than not that some or all of the deferred tax assets will not be realized. In making this assessment, we consider the availability of loss carryforwards, projected reversals of deferred tax liabilities, projected future taxable income, and ongoing prudent and feasible tax planning strategies. The Company recognizes the tax benefit from an uncertain tax position only if it is more likely than not that the tax amount of benefit with greater than a 50% likelihood of being realized. The Company uses estimates in determining the amount of unrecognized tax benefits associated with uncertain tax positions. Significant judgment is required in evaluating tax law and measuring the benefits likely to be realized. Uncertain tax positions are periodically re-evaluated and adjusted as more information about their ultimate realization becomes available.

Accounting for stock-based compensation — The Company accounts for stock-based compensation awards in accordance with FASB ASC Topics 505 and 718 and SEC Staff Accounting Bulletins No. 107 and No. 110. The Company recognizes stock-based compensation expense, which is based on the fair value of the award on the date of grant, over the related service period. Note 10 — Stock-Based Compensation. Determining the appropriate fair value model and calculating the fair value of stock-based compensation awards requires the use of certain subjective assumptions, including the expected life of a stock-based compensation award and the Company's common stock price volatility. In addition, determining the appropriate periodic stock-based compensation expense requires management to estimate the likelihood of the achievement of certain performance targets. The assumptions used in calculating the fair values of stock-based compensation of judgment. As a result, if circumstances change and the Company deems it necessary in the future to modify the assumptions it made or to use different assumptions, or if the quantity and nature of the Company's stock-based compensation awards changes, then the amount of expense may need to be adjusted and future stock-based compensation expense could be materially different from what has been recorded in the current period.

A change in any of the terms or conditions of stock-based compensation awards is accounted for as a modification of the award. Incremental compensation cost is measured as the excess, if any, of the fair value of the modified award over the fair value of the original award immediately before its terms are modified, measured based on the fair value of the awards at the modification date. For vested awards, we recognize incremental compensation cost in the period the modification occurs. For unvested awards, we recognize any incremental compensation expense at the modification date or ratably over the requisite remaining service period, as appropriate. If the fair value of the modified award is lower than the fair value of the original award immediately before modification, the minimum compensation cost we recognize is the cost of the original award.

RESULTS OF OPERATIONS

Consolidated Results

The table below presents an analysis of selected line items and year-over-year changes in our Consolidated Statements of Operations for the years indicated (in thousands).

| | ear Ended cember 31, 2022 | - | ear Ended ecember 31, 2021 | Increase Decrease) | Percentage Increase (Decrease) |
|---|---------------------------------|----|----------------------------------|-----------------------|--------------------------------------|
| Total revenues | \$ 5,475,846 | \$ | 4,733,962 | \$ 741,884 | 16 % |
| Costs and expenses: | | | | | |
| Cost of services and product development | 1,693,771 | | 1,444,093 | 249,678 | 17 |
| Selling, general and administrative | 2,480,944 | | 2,155,658 | 325,286 | 15 |
| Depreciation | 93,410 | | 102,802 | (9,392) | (9) |
| Amortization of intangibles | 98,536 | | 109,603 | (11,067) | (10) |
| Acquisition and integration charges | 9,079 | | 6,055 | 3,024 | 50 |
| Operating income | 1,100,106 | | 915,751 | 184,355 | 20 |
| Interest expense, net | (121,323) | | (116,620) | 4,703 | 4 |
| Gain on event cancellation insurance claims | | | 152,310 | (152,310) | nm |
| Other income, net | 48,412 | | 18,429 | 29,983 | 163 |
| Less: Provision for income taxes | 219,396 | | 176,310 | 43,086 | 24 |
| Net income | \$ 807,799 | \$ | 793,560 | \$ 14,239 | 2 % |
| | | | | | |

nm = not meaningful

Total revenues for 2022 were \$5.5 billion, an increase of \$741.9 million compared to 2021, or 16% on a reported basis and 20% excluding the foreign currency impact. The tables below present (i) revenues by geographic region (based on where the sale is fulfilled) and (ii) revenues by segment for the years indicated (in thousands).

| Primary Geographic Market | - | ear Ended ecember 31, 2022 | - | ear Ended ecember 31, 2021 | 1 | Increase | Percentage Increase |
|--------------------------------|----|----------------------------------|----|----------------------------------|----|----------|------------------------|
| United States and Canada | \$ | 3,619,382 | \$ | 3,048,902 | \$ | 570,480 | 19 % |
| Europe, Middle East and Africa | | 1,234,659 | | 1,130,979 | | 103,680 | 9 |
| Other International | | 621,805 | | 554,081 | | 67,724 | 12 |
| Total revenues | \$ | 5,475,846 | \$ | 4,733,962 | \$ | 741,884 | 16 % |

| Segment | Year Ended December 31, 2022 | | Year Ended December 31, 2021 | | Increase | | Percentage Increase |
|----------------|------------------------------------|-----------|------------------------------------|-----------|----------|---------|------------------------|
| Research | \$ | 4,604,791 | \$ | 4,101,392 | \$ | 503,399 | 12 % |
| Conferences | | 389,273 | | 214,449 | | 174,824 | 82 |
| Consulting | | 481,782 | | 418,121 | | 63,661 | 15 |
| Total revenues | \$ | 5,475,846 | \$ | 4,733,962 | \$ | 741,884 | 16 % |

Refer to the section of this MD&A below entitled "Segment Results" for a discussion of revenues and results by segment.

Cost of services and product development was \$1.7 billion in 2022, an increase of \$249.7 million compared to 2021, or 17% on a reported basis and 21% excluding the foreign currency impact. The increase in Cost of services and product development was primarily due to: (i) increased compensation costs as a result of higher headcount, (ii) increased conference related expenses, due to the return to in-person destination conferences and (iii) increased research program expenses. Cost of services and product development as a percent of revenues was 31% for both 2022 and 2021, respectively.

Selling, general and administrative ("SG&A") expense was \$2.5 billion in 2022, an increase of \$325.3 million compared to 2021, or 15% on a reported basis and 19% excluding the foreign currency impact. The increase in SG&A during the year ended December 31, 2022, as compared to the prior fiscal year, was primarily due to higher personnel costs in the current year, including higher salary expense due to increased headcount, as well as higher commission expense, following strong contract value growth in 2021, which is amortized as the related revenue is recognized. These increases were partially offset by a reduction in facilities expense, related to a reduction of our real estate footprint. We expect to continue to evaluate our real estate footprint globally. If we determine there is any additional excess property, there is no assurance that we will be able to sublease any such excess properties or that we will not incur costs in connection with such exit activities, which may be material. During 2022, we incurred charges associated with the impairment of right-of-use assets and other long-lived assets, related to certain office locations we no longer intend to use, of \$54.0 million, compared to \$49.5 million in 2021. The year ended December 31, 2021 also included expenses related to cancelled conferences.

The number of quota-bearing sales associates in Global Technology Sales increased by 18% to 3,630 and in Global Business Sales increased by 22% to 1,144, compared to December 31, 2021. On a combined basis, the total number of quota-bearing sales associates increased by 19% when compared to December 31, 2021. SG&A expense as a percent of revenues was 45% and 46% during 2022 and 2021, respectively.

Depreciation decreased by 9% during 2022 compared to 2021. The decrease for the year ended December 31, 2022 was primarily due to a reduction in leasehold improvements depreciation as a result of the impairment losses recorded in the fourth quarter of 2021 and the year ended December 31, 2022.

Amortization of intangibles decreased by 10% during 2022 compared to 2021 due to certain intangible assets that became fully amortized in 2021.

Acquisition and integration charges increased by \$3.0 million during the year ended December 31, 2022, compared to the same period in 2021. The increase is primarily due to expenses related to the pending divestiture of our TalentNeuron business.

Operating income was \$1.1 billion and \$915.8 million during 2022 and 2021, respectively. The increase in operating income was due to increased revenue, partially offset by an increase in cost of services and product development and selling, general and administrative expenses.

Interest expense, net increased by \$4.7 million during 2022 compared to 2021. The increase in interest expense, net was primarily due to an increase in debt as a result of the issuance of the 2029 Notes in June 2021 and higher interest rates on our term loan, partially offset by increased interest income, as well as lower interest expense due to the maturation of \$700.0 million in fixed-for-floating interest rate swap contracts in March 2022.

Gain on event cancellation insurance claims of \$152.3 million during the year ended December 31, 2021 reflected proceeds, net of expense recoveries, related to the 2020 conference cancellation insurance claims.

Other income, net for the years presented herein included the net impact of foreign currency gains and losses from our hedging activities, as well as sales of certain state tax credits and the recognition of other tax incentives. During 2022 and 2021, Other income, net included a \$52.3 million and a \$20.2 million gain on de-designated interest rate swaps, respectively.

Provision for income taxes was \$219.4 million and \$176.3 million during 2022 and 2021, respectively, with an effective income tax rate of 21.4% and 18.2% for 2022 and 2021, respectively. The 2021 effective tax rate includes a benefit of approximately \$54.1 million from intercompany sales of certain intellectual property, while no such benefit occurred in 2022. This benefit represents the value of future tax deductions for amortization of the assets in the acquiring jurisdiction, net of any tax recognized in the selling jurisdiction. The Company's intellectual property footprint continues to evolve and may result in tax rate volatility in the future. Note 12 — Income Taxes in the Notes to Consolidated Financial Statements provides additional information regarding the Company's income taxes.

Net income was \$807.8 million and \$793.6 million during 2022 and 2021, respectively. Additionally, our diluted net income per share increased by \$0.75 in 2022 compared to 2021. These year-over-year changes reflect the increase in our 2022 operating income and higher Other income, net, partially offset by the gain on event cancellation insurance claims recognized in 2021 and increased income tax expense in 2022 compared to 2021.

SEGMENT RESULTS

We evaluate reportable segment performance and allocate resources based on gross contribution margin. Gross contribution is defined as operating income or loss excluding certain Cost of services and product development expenses, SG&A expenses, Depreciation, Amortization of intangibles, and Acquisition and integration charges. Gross contribution margin is defined as gross contribution as a percent of revenues.

Reportable Segments

The sections below present the results of the Company's three reportable business segments: Research, Conferences and Consulting.

Research

| | The Year Ended December 31, 2022 | | The Year Ended December 31, 2021 | | Increase (Decrease) | | Percentage Increase (Decrease) |
|------------------------------|--|-----------|--|-----------|------------------------|------------|--------------------------------------|
| Financial Measurements: | | | | | | | |
| Revenues (1) | \$ | 4,604,791 | \$ | 4,101,392 | \$ | 503,399 | 12 % |
| Gross contribution (1) | \$ | 3,414,574 | \$ | 3,036,925 | \$ | 377,649 | 12 % |
| Gross contribution margin | | 74 % | | 74 % | | — point | |
| Business Measurements: | | | | | | | |
| Global Technology Sales (2): | | | | | | | |
| Contract value (1), (3) | \$ | 3,632,200 | \$ | 3,300,600 | \$ | 331,600 | 10 % |
| Client retention | | 86 % | | 86 % | | — point | |
| Wallet retention | | 105 % | | 106 % | | (1) point | |
| Global Business Sales (2): | | | | | | | |
| Contract value (1), (3) | \$ | 1,028,200 | \$ | 864,600 | \$ | 163,600 | 19 % |
| Client retention | | 89 % | | 87 % | | 2 points | |
| Wallet retention | | 112 % | | 115 % | | (3) points | |

(1) Dollars in thousands.

(2) Global Technology Sales includes sales to users and providers of technology. Global Business Sales includes sales to all other functional leaders.

(3) Contract values are on a foreign exchange neutral basis. Contract values as of December 31, 2021 have been calculated using the same foreign currency rates as 2022.

Research revenues increased by \$503.4 million during 2022 compared to 2021, or 12% on a reported basis and 16% excluding the foreign currency impact. The gross contribution margin was 74% in both 2022 and 2021. The increase in revenues during 2022 was primarily due to strong Research contract value growth in 2021 and 2022.

Contract value increased to \$4.7 billion at December 31, 2022, or 12% compared to December 31, 2021 on a foreign currency neutral basis. All industry sectors grew at double-digit rates, other than technology and media, which grew at high single digit rates. The fastest growth was in the transportation, retail and manufacturing sectors. Global Technology Sales ("GTS") contract value increased by 10% at December 31, 2022 when compared to December 31, 2021. The increase in GTS contract value was primarily due to new business from new and existing clients. GTS contract value increased by double-digits for the majority of sectors. Global Business Sales ("GBS") contract value increased by 19% year-over-year, also primarily driven by new business from new and existing clients. Nearly all of our GBS practices achieved double-digit growth rates, with the majority of enterprise size and sectors growing more than 15% year-over-year.

GTS client retention was 86% as of both December 31, 2022 and 2021, while wallet retention was 105% and 106%, as of December 31, 2022 and 2021, respectively. GBS client retention was 89% and 87% as of December 31, 2022 and 2021, respectively, while wallet retention was 112% and 115% as of December 31, 2022 and 2021, respectively.

Conferences

| | The Year Ended December 31, 2022 | | The Year Ended December 31, 2021 | | | Increase Decrease) | Percentage Increase (Decrease) |
|---|--|---------|--|---------|----|-----------------------|--------------------------------------|
| Financial Measurements: | | | | | | | |
| Revenues (1) | \$ | 389,273 | \$ | 214,449 | \$ | 174,824 | 82 % |
| Gross contribution (1) | \$ | 210,726 | \$ | 133,748 | \$ | 76,978 | 58 % |
| Gross contribution margin | 54 % | | | 62 % | | (8) points | |
| Business Measurements: | | | | | | | |
| Number of destination conferences (2) | | 41 | | 39 | | 2 | 5 % |
| Number of destination conferences attendees (2) | | 60,104 | | 57,145 | | 2,959 | 5 % |

(1) Dollars in thousands.

(2) Includes both virtual and in-person conferences. Single day, local meetings are excluded.

Conferences revenues increased by \$174.8 million during 2022 compared to 2021, or 82% on a reported basis and 90% excluding the foreign currency impact. We re-launched in-person destination conferences during the second quarter of 2022 and expect to hold in-person destination conferences in future periods as conditions permit. We held 25 in-person destination conferences and 16 virtual conferences during the year ended December 31, 2022. We held 39 virtual conferences during the year ended December 31, 2022 was primarily due the return to in-person destination conferences. The segment gross contribution margin was 54% and 62% in 2022 and 2021, respectively. The lower gross contribution margin during 2022 was primarily due to the return to in-person destination conferences. We expect Conferences gross contribution margin to decrease from 2021 and 2022 levels as the mix of in-person destination conferences.

Consulting

| | The | As Of And For The Year Ended December 31, 2022 | | As Of And For The Year Ended December 31, 2021 | | Increase Decrease) | Percentage Increase (Decrease) |
|----------------------------|-----|---|------|---|------|-----------------------|--------------------------------------|
| Financial Measurements: | | | | | | | |
| Revenues (1) | \$ | 481,782 | \$ | 418,121 | \$ | 63,661 | 15 % |
| Gross contribution (1) | \$ | 189,834 | \$ | 158,843 | \$ | 30,991 | 20 % |
| Gross contribution margin | | 39 % | 39 % | | 38 % | | |
| Business Measurements: | | | | | | | |
| Backlog (1), (2) | \$ | 139,700 | \$ | 113,000 | \$ | 26,700 | 24 % |
| Average billable headcount | | 827 | | 749 | | 78 | 10 % |
| Consultant utilization | | 70 % | | 68 % | | 2 points | — |

(1) Dollars in thousands.

(2) Backlog is on a foreign currency neutral basis. Backlog as of December 31, 2021 has been calculated using the same foreign currency rates as 2022. We changed our method of calculating backlog beginning in 2022 to include multi-year contracts.

Consulting revenues increased 15% during 2022 compared to 2021 on a reported basis and 22% excluding the foreign currency impact. The increase in revenues on a reported basis was due to a 13% increase in labor-based consulting, and a 25% increase in contract optimization. Contract optimization revenue may vary significantly and, as such, 2022 revenues may not be indicative of future results. The segment gross contribution margin was 39% and 38% in 2022 and 2021, respectively. The increase in gross contribution margin during 2022 was primarily due to the increase in revenue.

Backlog increased by \$26.7 million, or 24%, from December 31, 2021 to December 31, 2022. The change in our method of calculating backlog noted above contributed approximately 13 percentage points to the backlog growth rate.

LIQUIDITY AND CAPITAL RESOURCES

We finance our operations through cash generated from our operating activities and borrowings. Note 6 — Debt in the Notes to Consolidated Financial Statements provides additional information regarding the Company's outstanding debt obligations. At December 31, 2022, we had \$698.0 million of cash and cash equivalents and approximately \$1.0 billion of available borrowing capacity on the revolving credit facility under our 2020 Credit Agreement. We believe that the Company has adequate liquidity and access to capital markets to meet its currently anticipated needs for both the next twelve months and the foreseeable future.

We have historically generated significant cash flows from our operating activities. Our operating cash flow has been continuously maintained by the leverage characteristics of our subscription-based business model in our Research segment, which is our largest business segment and historically has constituted a significant portion of our total revenues. The majority of our Research customer contracts are paid in advance and, combined with a strong customer retention rate and high incremental margins, has resulted in continuously strong operating cash flow. Cash flow generation has also benefited from our ongoing efforts to improve the operating efficiencies of our businesses as well as a focus on the optimal management of our working capital as we increase sales.

Our cash and cash equivalents are held in numerous locations throughout the world with 30% held overseas at December 31, 2022. The Company intends to reinvest substantially all of its accumulated undistributed foreign earnings, except in instances where repatriation would result in minimal additional tax.

The table below summarizes the changes in the Company's cash balances for the years indicated (in thousands).

| | Year Ended December 31, | | | | _ Increase | | |
|--|-----------------------------|----|-------------|----|------------|--|--|
| | 2022 | | 2021 | | (Decrease) | | |
| Cash provided by operating activities | \$ 1,101,422 | \$ | 1,312,470 | \$ | (211,048) | | |
| Cash used in investing activities | (117,558) | | (80,467) | | (37,091) | | |
| Cash used in financing activities | (1,027,442) | | (1,157,609) | | 130,167 | | |
| Net (decrease) increase in cash and cash equivalents and restricted cash | (43,578) | | 74,394 | | (117,972) | | |
| Effects of exchange rates | (18,425) | | (26,375) | | 7,950 | | |
| Beginning cash and cash equivalents and restricted cash | 760,602 | | 712,583 | | 48,019 | | |
| Ending cash and cash equivalents and restricted cash | \$ 698,599 | \$ | 760,602 | \$ | (62,003) | | |

Operating

Cash provided by operating activities was \$1.1 billion and \$1.3 billion in 2022 and 2021, respectively. The year-over-year decrease was primarily due to \$166.9 million of insurance proceeds received in the 2021 period related to 2020 event cancellation claims, as well as higher commission and interest payments in 2022, partially offset by reduced income tax payments.

Investing

Cash used in investing activities was \$117.6 million and \$80.5 million in 2022 and 2021, respectively. The increase from 2021 to 2022 was the result of increased capital expenditures primarily due to higher capitalized software and computer equipment additions, partially offset by lower spending on acquisitions.

Financing

Cash used in financing activities was \$1.0 billion and \$1.2 billion in 2022 and 2021, respectively. During the 2022 period, we used \$1.0 billion of cash for share repurchases and paid a net \$5.9 million in debt principal repayments. During the 2021 period, we issued \$600.0 million of 3.625% Senior Notes due 2029, and repaid \$100.0 million on our term loan facility under the 2020 Credit Agreement with a portion of the proceeds from the issuance of the 2029 Notes. During 2021, we used \$1.7 billion for share repurchases. Additionally during 2021, we paid \$7.3 million in deferred financing fees related to our financing activities. See Note 6 — Debt in the Notes to Consolidated Financial Statements provides additional information regarding the Company's financing activities in 2021.

OBLIGATIONS AND COMMITMENTS

Debt

As of December 31, 2022, the Company had \$2.5 billion of principal amount of debt outstanding. Note 6 — Debt in the Notes to Consolidated Financial Statements provides additional information regarding the Company's outstanding debt obligations.

Off-Balance Sheet Arrangements

Through December 31, 2022, the Company has not entered into any material off-balance sheet arrangements or transactions with unconsolidated entities or other persons.

Contractual Cash Commitments

The table below summarizes the Company's future contractual cash commitments as of December 31, 2022 (in thousands).

| Commitment Description | Dı | ie In Less Than 1 Year | D | ue In 2-3 Years | D | ue In 4-5 Years | N | Due In Iore Than 5 Years | Total |
|---|----|------------------------------|----|--------------------|----|--------------------|----|--------------------------------|-----------------|
| Debt – principal, interest, and commitment fees (1) | \$ | 114,557 | \$ | 482,490 | \$ | 178,861 | \$ | 2,361,026 | \$ 3,136,934 |
| Operating leases (2) | | 148,675 | | 247,687 | | 218,485 | | 299,612 | 914,459 |
| Deferred compensation arrangements (3) | | 10,352 | | 13,814 | | 10,115 | | 62,360 | 96,641 |
| Other (4) | | 26,715 | | 59,813 | | 133,758 | | 45,954 | 266,240 |
| Totals | \$ | 300,299 | \$ | 803,804 | \$ | 541,219 | \$ | 2,768,952 | \$ 4,414,274 |

- (1) Principal repayments of the Company's debt obligations were classified in the above table based on the contractual repayment dates. Interest payments were based on the effective interest rates as of December 31, 2022. Commitment fees were based on unused balances and commitment rates as of December 31, 2022. Note 6 Debt in the Notes to Consolidated Financial Statements provides information regarding the Company's debt obligations and interest rate swap contracts.
- (2) The Company leases various facilities, automobiles, computer equipment and other assets under non-cancelable operating lease agreements expiring between 2023 and 2038. The total commitment excludes approximately \$252.3 million of estimated future cash receipts from the Company's subleasing arrangements. Note 1 Business and Significant Accounting Policies and Note 7 Leases in the Notes to Consolidated Financial Statements provide additional information regarding the Company's leases.
- (3) The Company has supplemental deferred compensation arrangements with certain of its employees. Amounts payable with known payment dates have been classified in the above table based on those scheduled payment dates. Amounts payable whose payment dates are unknown have been included in the Due In More Than 5 Years category because the Company cannot determine when the amounts will be paid. Note 15 Employee Benefits in the Notes to Consolidated Financial Statements provides additional information regarding the Company's supplemental deferred compensation arrangements.
- (4) Other includes: (i) contractual commitments (a) for software, telecom and other services and (b) to secure sites for our Conferences business; and (ii) projected cash contributions to the Company's defined benefit pension plans. Note 15 — Employee Benefits in the Notes to Consolidated Financial Statements provides additional information regarding the Company's defined benefit pension plans.

In addition to the contractual cash commitments included in the above table, the Company has other payables and liabilities that may be legally enforceable but are not considered contractual commitments. Information regarding the Company's payables and liabilities is included in Note 5 — Accounts Payable and Accrued and Other Liabilities in the Notes to Consolidated Financial Statements.

RECENTLY ISSUED ACCOUNTING STANDARDS

The FASB has issued accounting standards that had not yet become effective as of December 31, 2022 and may impact the Company's consolidated financial statements or its disclosures in future periods. Note 1 - Business and Significant Accounting Policies in the Notes to Consolidated Financial Statements provides information regarding those accounting standards.

ITEM 7A. QUANTITATIVE AND QUALITATIVE DISCLOSURES ABOUT MARKET RISK.

INTEREST RATE RISK

As of December 31, 2022, the Company had \$2.5 billion in total debt principal outstanding. Note 6 — Debt in the Notes to Consolidated Financial Statements provides additional information regarding the Company's outstanding debt obligations.

Approximately \$282.0 million of the Company's total debt outstanding as of December 31, 2022 was based on a floating base rate of interest, which potentially exposes the Company to increases in interest rates. However, we reduce our overall exposure to interest rate increases through our interest rate swap contract, which effectively convert the floating base interest rates on all of our variable rate borrowings to fixed rates.

FOREIGN CURRENCY RISK

A significant portion of our revenues are typically derived from sales outside of the United States. Among the major foreign currencies in which we conduct business are the Euro, the British Pound, the Japanese Yen, the Australian dollar and the Canadian dollar. The reporting currency of our Consolidated Financial Statements is the U.S. dollar. As the values of the foreign currencies in which we operate fluctuate over time relative to the U.S. dollar, the Company is exposed to both foreign currency translation and transaction risk.

Translation risk arises as our foreign currency assets and liabilities are translated into U.S. dollars because the functional currencies of our foreign operations are generally denominated in the local currency. Adjustments resulting from the translation of these assets and liabilities are deferred and recorded as a component of stockholders' equity. A measure of the potential impact of foreign currency translation can be determined through a sensitivity analysis of our cash and cash equivalents. At December 31, 2022, we had \$698.0 million of cash and cash equivalents, with a substantial portion denominated in foreign currencies. If the exchange rates of the foreign currencies we hold all changed in comparison to the U.S. dollar by 10%, the amount of cash and cash equivalents we would have reported on December 31, 2022 could have increased or decreased by approximately \$42.9 million. The translation of our foreign currency revenues and expenses historically has not had a material impact on our consolidated earnings because movements in and among the major currencies in which we operate tend to impact our revenues and expenses fairly equally. However, our earnings could be impacted during periods of significant exchange rate volatility, or when some or all of the major currencies in which we operate move in the same direction against the U.S. dollar.

Transaction risk arises when we enter into a transaction that is denominated in a currency that may differ from the local functional currency. As these transactions are translated into the local functional currency, a gain or loss may result, which is recorded in current period earnings. We typically enter into foreign currency forward exchange contracts to mitigate the effects of some of this foreign currency transaction risk. Our outstanding foreign currency forward exchange contracts as of December 31, 2022 had an immaterial net unrealized gain.

CREDIT RISK

Financial instruments that potentially subject the Company to concentration of credit risk consist primarily of short-term, highly liquid investments classified as cash equivalents, fees receivable, interest rate swap contracts and foreign currency forward exchange contracts. The majority of the Company's cash and cash equivalents, interest rate swap contracts and foreign currency forward exchange contracts are with large investment grade commercial banks. Fees receivable balances deemed to be collectible from customers have limited concentration of credit risk due to our diverse customer base and geographic dispersion.

ITEM 8. FINANCIAL STATEMENTS AND SUPPLEMENTARY DATA.

Our financial statements for 2022, 2021 and 2020, together with the reports of KPMG LLP, our independent registered public accounting firm, are included herein in this Annual Report on Form 10-K.

ITEM 9. CHANGES IN AND DISAGREEMENTS WITH ACCOUNTANTS ON ACCOUNTING AND FINANCIAL DISCLOSURE.

None.

ITEM 9A. CONTROLS AND PROCEDURES.

DISCLOSURE CONTROLS AND PROCEDURES

Management conducted an evaluation, as of December 31, 2022, of the effectiveness of the design and operation of our disclosure controls and procedures (as such term is defined in Rules 13a-15(e) and 15d-15(e) under the Securities Exchange Act of 1934, as amended (the "Exchange Act")), under the supervision and with the participation of our chief executive officer and chief financial officer. Based upon that evaluation, our chief executive officer and chief financial officer have concluded that the Company's disclosure controls and procedures are effective in alerting them in a timely manner to material Company information required to be disclosed by us in reports filed under the Exchange Act.

MANAGEMENT'S ANNUAL REPORT ON INTERNAL CONTROL OVER FINANCIAL REPORTING

Gartner management is responsible for establishing and maintaining adequate internal control over financial reporting as defined in Exchange Act Rules 13a-15(f) and 15d-15(f). Gartner's internal control over financial reporting is a process designed to provide reasonable assurance regarding the reliability of financial reporting and the preparation of financial statements for external purposes in accordance with accounting principles generally accepted in the United States.

Because of its inherent limitations, internal control over financial reporting may not prevent or detect misstatements. In addition, projections of any evaluation of effectiveness to future periods are subject to the risk that controls may become inadequate because of changes in conditions and that the degree of compliance with the policies or procedures may deteriorate. Management assessed the effectiveness of our internal control over financial reporting as of December 31, 2022. In making this assessment, management used the criteria set forth in the *Internal Control — Integrated Framework (2013)* issued by the Committee of Sponsoring Organizations of the Treadway Commission (COSO). Management's assessment was reviewed with the Audit Committee of the Board of Directors.

Based on its assessment of internal control over financial reporting, management has concluded that, as of December 31, 2022, Gartner's internal control over financial reporting was effective. The effectiveness of management's internal control over financial reporting as of December 31, 2022 has been audited by KPMG LLP, an independent registered public accounting firm, as stated in their report, which is included in this Annual Report on Form 10-K in Part IV, Item 15.

CHANGES IN INTERNAL CONTROL OVER FINANCIAL REPORTING

There have been no changes in the Company's internal control over financial reporting during the quarter ended December 31, 2022 that have materially affected, or are reasonably likely to materially affect, the Company's internal control over financial reporting.

ITEM 9B. OTHER INFORMATION.

Not applicable.

ITEM 9C. DISCLOSURE REGARDING FOREIGN JURISDICTIONS THAT PREVENT INSPECTIONS

None.

PART III

ITEM 10. DIRECTORS, EXECUTIVE OFFICERS AND CORPORATE GOVERNANCE.

The information required to be furnished pursuant to this item is incorporated by reference from the information set forth under the captions "The Board of Directors," "Proposal One: Election of Directors," "Executive Officers," "Corporate Governance," "Delinquent Section 16(a) Reports" (if necessary) and "Proxy and Voting Information — Available Information" in the Company's 2023 Proxy Statement. See also Item 1. Business — Available Information.

ITEM 11. EXECUTIVE COMPENSATION.

The information required to be furnished pursuant to this item is incorporated by reference from the information set forth under the captions "Compensation Discussion & Analysis," "Compensation Tables and Narrative Disclosures," "The Board of Directors - Compensation of Directors," "The Board of Directors - Director Compensation Table," "Corporate Governance - Risk Oversight - Risk Assessment of Compensation Policies and Practices," and "Corporate Governance - Compensation Committee" in the Company's 2023 Proxy Statement.

ITEM 12. SECURITY OWNERSHIP OF CERTAIN BENEFICIAL OWNERS AND MANAGEMENT AND RELATED STOCKHOLDER MATTERS.

The information required to be furnished pursuant to this item is incorporated by reference from the information set forth under the captions "Compensation Tables and Narrative Disclosures — Equity Compensation Plan Information" and "Security Ownership of Certain Beneficial Owners and Management" in the Company's 2023 Proxy Statement.

ITEM 13. CERTAIN RELATIONSHIPS AND RELATED TRANSACTIONS AND DIRECTOR INDEPENDENCE.

The information required to be furnished pursuant to this item is incorporated by reference from the information set forth under the captions "Transactions With Related Persons" and "Corporate Governance — Director Independence" in the Company's 2023 Proxy Statement.

ITEM 14. PRINCIPAL ACCOUNTANT FEES AND SERVICES.

The information required to be furnished pursuant to this item is incorporated by reference from the information set forth under the caption "Proposal Five: Ratification of Appointment of Independent Registered Public Accounting Firm" in the Company's 2023 Proxy Statement.

PART IV

ITEM 15. EXHIBITS AND FINANCIAL STATEMENT SCHEDULES.

(a) 1. and 2. Financial Statements and Schedules

The reports of our independent registered public accounting firm and financial statements listed in the Index to Consolidated Financial Statements herein are filed as part of this report.

All financial statement schedules not listed in the Index have been omitted because the information required is not applicable or is shown in the consolidated financial statements or notes thereto.

3. Exhibits

| EXHIBIT NUMBER | DESCRIPTION OF DOCUMENT |
|----------------|--|
| 3.1(1) | Restated Certificate of Incorporation of the Company. |
| 3.2(2) | By-laws of Gartner, Inc. (as amended through April 29, 2021). |
| 4.1(3) | Indenture (including form of Notes), dated as of June 22, 2020, among Gartner, Inc., the guarantors named therein and U.S. Bank National Association, as a trustee, relating to the \$800,000,000 aggregate principal amount of 4.500% Senior Notes due 2028. |
| 4.2(4) | Indenture (including form of Notes), dated as of September 28, 2020, among Gartner, Inc., the guarantors named therein and U.S. Bank National Association, as a trustee, relating to the \$800,000,000 aggregate principal amount of 3.750% Senior Notes due 2030. |
| 4.3(4) | Amended and Restated Credit Agreement, dated as of September 28, 2020, among Gartner, Inc., the Lenders party thereto and JPMorgan Chase Bank, N.A., as administrative agent. |
| 4.4(4) | Amended and Restated Guarantee and Collateral Agreement, dated as of September 28, 2020, among Gartner, Inc. each subsidiary guarantor party thereto and JPMorgan Chase Bank, N.A. |
| 4.5(5) | Indenture (including form of Notes), dated as of June 18, 2021, among Gartner, Inc., the guarantors named therein and U.S. Bank National Association, as a trustee, relating to the \$600,000,000 aggregate principal amount of 3.625% Senior Notes due 2029. |
| 4.6(6)+ | Description of Gartner, Inc.'s Common Stock. |
| 10.1(7)+ | 2011 Employee Stock Purchase Plan, as amended and restated, as of September 1, 2021. |
| 10.2(8)+ | Long-Term Incentive Plan, as amended and restated effective January 31, 2019. |
| 10.3(8)+ | Second Amended and Restated Employment Agreement between Eugene A. Hall and the Company dated as of February 14, 2019. |
| 10.4(2)+ | Amendment to Employment Agreement between Eugene A. Hall and the Company dated as of April 29, 2021. |
| 10.5(9)+ | Company Deferred Compensation Plan, effective January 1, 2009. |
| 10.8(10)+ | Form of 2020 Stock Appreciation Right Agreement for executive officers. |
| 10.9(10)+ | Form of 2020 Performance Stock Unit Agreement for executive officers. |
| 10.10(11)+ | Form of 2021 Stock Appreciation Right Agreement for executive officers. |
| 10.11(11)+ | Form of 2021 Performance Stock Unit Agreement for executive officers. |
| 10.12(6)+ | Form of 2022 Stock Appreciation Right Agreement for executive officers. |
| 10.13(6)+ | Form of 2022 Performance Stock Unit Agreement for executive officers. |
| 10.14+* | Form of 2023 Stock Appreciation Right Agreement for executive officers. |
| 10.15+* | Form of 2023 Performance Stock Unit Agreement for executive officers. |
| 10.16(12)+ | Form of Restricted Stock Unit Agreement for non-employee directors. |
| 10.17(10)+ | Enhanced Executive Rewards Policy. |
| | |

| 10.18(13)+ | Separation Agreement and Release of Claims, dated July 13, 2022, between the Company and Jules Kaufman |
|------------|---|
| 21.1* | Subsidiaries of Registrant. |
| 23.1* | Consent of Independent Registered Public Accounting Firm. |
| 24.1* | Power of Attorney (see Signature Page). |
| 31.1* | Certification of chief executive officer under Section 302 of the Sarbanes-Oxley Act of 2002. |
| 31.2* | Certification of chief financial officer under Section 302 of the Sarbanes-Oxley Act of 2002. |
| 32* | Certification under Section 906 of the Sarbanes-Oxley Act of 2002. |
| 101.INS* | XBRL Instance Document - the instance document does not appear in the Interactive Data File because its XBRL tags are embedded within the Inline XBRL document. |
| 101.SCH* | XBRL Taxonomy Extension Schema Document. |
| 101.CAL* | XBRL Taxonomy Extension Calculation Linkbase Document. |
| 101.LAB* | XBRL Taxonomy Extension Label Linkbase Document. |
| 101.PRE* | XBRL Taxonomy Extension Presentation Linkbase Document. |
| 101.DEF* | XBRL Taxonomy Extension Definition Linkbase Document. |
| 104* | Cover Page Interactive Data File, formatted in Inline XBRL (included as Exhibit 101). |

* Filed with this document.

- + Management compensation plan or arrangement.
- (1) Incorporated by reference from the Company's Current Report on Form 8-K filed on July 6, 2005.
- (2) Incorporated by reference from the Company's Current Report on Form 8-K filed on May 5, 2021.
- (3) Incorporated by reference from the Company's Current Report on Form 8-K filed on June 23, 2020.
- (4) Incorporated by reference from the Company's Current Report on Form 8-K filed on September 28, 2020.
- (5) Incorporated by reference from the Company's Current Report on Form 8-K filed on June 21, 2021.
- (6) Incorporated by reference from the Company's Annual Report on Form 10-K filed on February 23, 2022.
- (7) Incorporated by reference from the Company's Proxy Statement (Schedule 14A) filed on April 19, 2021.
- (8) Incorporated by reference from the Company's Annual Report on Form 10-K filed on February 22, 2019.
- (9) Incorporated by reference from the Company's Annual Report on Form 10-K filed on February 20, 2009.
- (10) Incorporated by reference from the Company's Annual Report on Form 10-K filed on February 19, 2020.
- (11) Incorporated by reference from the Company's Annual Report on Form 10-K filed on February 24, 2021.
- (12) Incorporated by reference from the Company's Quarterly Report on Form 10-Q filed on August 1, 2018.
- (13) Incorporated by reference from the Company's Quarterly Report on Form 10-Q filed on August 2, 2022.

INDEX TO CONSOLIDATED FINANCIAL STATEMENTS GARTNER, INC. AND SUBSIDIARIES CONSOLIDATED FINANCIAL STATEMENTS

| Report of Independent Registered Public Accounting Firm (KPMG LLP, New York, NY, Auditor Firm ID: 185) | 37 |
|--|----|
| Report of Independent Registered Public Accounting Firm | 39 |
| Consolidated Balance Sheets as of December 31, 2022 and 2021 | 40 |
| Consolidated Statements of Operations for the Three-Year Period Ended December 31, 2022 | 41 |
| Consolidated Statements of Comprehensive Income for the Three-Year Period Ended December 31, 2022 | 42 |
| Consolidated Statements of Stockholders' Equity for the Three-Year Period Ended December 31, 2022 | 43 |
| Consolidated Statements of Cash Flows for the Three-Year Period Ended December 31, 2022 | 44 |
| Notes to Consolidated Financial Statements | 45 |

All financial statement schedules have been omitted because the information required is not applicable or is shown in the Consolidated Financial Statements or notes thereto.

Report of Independent Registered Public Accounting Firm

To the Stockholders and Board of Directors Gartner, Inc.:

Opinion on the Consolidated Financial Statements

We have audited the accompanying consolidated balance sheets of Gartner, Inc. and subsidiaries (the Company) as of December 31, 2022 and 2021, the related consolidated statements of operations, comprehensive income, stockholders' equity, and cash flows for each of the years in the three-year period ended December 31, 2022, and the related notes (collectively, the consolidated financial statements). In our opinion, the consolidated financial statements present fairly, in all material respects, the financial position of the Company as of December 31, 2022 and 2021, and the results of its operations and its cash flows for each of the years in the three-year period ended December 31, 2022, in conformity with U.S. generally accepted accounting principles.

We also have audited, in accordance with the standards of the Public Company Accounting Oversight Board (United States) (PCAOB), the Company's internal control over financial reporting as of December 31, 2022, based on criteria established in Internal Control – Integrated Framework (2013) issued by the Committee of Sponsoring Organizations of the Treadway Commission, and our report dated February 16, 2023 expressed an unqualified opinion on the effectiveness of the Company's internal control over financial reporting.

Basis for Opinion

These consolidated financial statements are the responsibility of the Company's management. Our responsibility is to express an opinion on these consolidated financial statements based on our audits. We are a public accounting firm registered with the PCAOB and are required to be independent with respect to the Company in accordance with the U.S. federal securities laws and the applicable rules and regulations of the Securities and Exchange Commission and the PCAOB.

We conducted our audits in accordance with the standards of the PCAOB. Those standards require that we plan and perform the audit to obtain reasonable assurance about whether the consolidated financial statements are free of material misstatement, whether due to error or fraud. Our audits included performing procedures to assess the risks of material misstatement of the consolidated financial statements, whether due to error or fraud, and performing procedures that respond to those risks. Such procedures included examining, on a test basis, evidence regarding the amounts and disclosures in the consolidated financial statements. Our audits also included evaluating the accounting principles used and significant estimates made by management, as well as evaluating the overall presentation of the consolidated financial statements. We believe that our audits provide a reasonable basis for our opinion.

Critical Audit Matter

The critical audit matter communicated below is a matter arising from the current period audit of the consolidated financial statements that was communicated or required to be communicated to the audit committee and that: (1) relates to accounts or disclosures that are material to the consolidated financial statements and (2) involved our especially challenging, subjective, or complex judgments. The communication of a critical audit matter does not alter in any way our opinion on the consolidated financial statements, taken as a whole, and we are not, by communicating the critical audit matter below, providing a separate opinion on the critical audit matter or on the accounts or disclosures to which it relates.

Unrecognized tax benefits

As discussed in Note 1 to the consolidated financial statements, the Company recognizes the tax benefit from an uncertain tax position when it believes such position is more likely than not of being sustained if challenged. As of December 31, 2022, the Company has recorded gross unrecognized tax benefits of \$137.2 million. Recognized tax positions are measured at the largest amount of benefit with greater than a 50 percent likelihood of being realized. The Company uses estimates and assumptions in determining the amount of unrecognized tax benefits.

We identified the assessment of unrecognized tax benefits related to transfer pricing as a critical audit matter. Complex auditor judgment was required in evaluating the Company's interpretation of tax law and its estimate of the ultimate resolution of its tax positions.

The following are the primary procedures we performed to address this critical audit matter. We evaluated the design and tested the operating effectiveness of certain internal controls over the Company's unrecognized tax benefits process, including transfer pricing. We involved tax and transfer pricing professionals with specialized skills and knowledge, who assisted in assessing unrecognized tax benefits by:

- evaluating the Company's interpretation of tax laws and income tax consequences of intercompany transactions
- assessing transfer pricing practices for compliance with relevant tax laws and regulations
- analyzing the Company's tax positions and determination of unrecognized tax benefits, including the associated effect in other jurisdictions

In addition, we evaluated the Company's ability to estimate its unrecognized tax benefits by comparing historical unrecognized tax benefits to actual results upon conclusion of examinations by applicable taxing authorities.

/s/ KPMG LLP

We have served as the Company's auditor since 1996.

New York, New York February 16, 2023

Report of Independent Registered Public Accounting Firm

To the Stockholders and Board of Directors Gartner, Inc.:

Opinion on Internal Control Over Financial Reporting

We have audited Gartner, Inc. and subsidiaries' (the Company) internal control over financial reporting as of December 31, 2022, based on criteria established in Internal Control – Integrated Framework (2013) issued by the Committee of Sponsoring Organizations of the Treadway Commission. In our opinion, the Company maintained, in all material respects, effective internal control over financial reporting as of December 31, 2022, based on criteria established in Internal Control – Integrated Framework (2013) issued by the Control – Integrated Framework (2013) issued by the Committee of Sponsoring Organizations of the Treadway Commission.

We also have audited, in accordance with the standards of the Public Company Accounting Oversight Board (United States) (PCAOB), the consolidated balance sheets of the Company as of December 31, 2022 and 2021, the related consolidated statements of operations, comprehensive income, stockholders' equity, and cash flows for each of the years in the three-year period ended December 31, 2022, and the related notes (collectively, the consolidated financial statements), and our report dated February 16, 2023 expressed an unqualified opinion on those consolidated financial statements.

Basis for Opinion

The Company's management is responsible for maintaining effective internal control over financial reporting and for its assessment of the effectiveness of internal control over financial reporting, included in the accompanying Management's Annual Report on Internal Control over Financial Reporting. Our responsibility is to express an opinion on the Company's internal control over financial reporting based on our audit. We are a public accounting firm registered with the PCAOB and are required to be independent with respect to the Company in accordance with the U.S. federal securities laws and the applicable rules and regulations of the Securities and Exchange Commission and the PCAOB.

We conducted our audit in accordance with the standards of the PCAOB. Those standards require that we plan and perform the audit to obtain reasonable assurance about whether effective internal control over financial reporting was maintained in all material respects. Our audit of internal control over financial reporting included obtaining an understanding of internal control over financial reporting, assessing the risk that a material weakness exists, and testing and evaluating the design and operating effectiveness of internal control based on the assessed risk. Our audit also included performing such other procedures as we considered necessary in the circumstances. We believe that our audit provides a reasonable basis for our opinion.

Definition and Limitations of Internal Control Over Financial Reporting

A company's internal control over financial reporting is a process designed to provide reasonable assurance regarding the reliability of financial reporting and the preparation of financial statements for external purposes in accordance with generally accepted accounting principles. A company's internal control over financial reporting includes those policies and procedures that (1) pertain to the maintenance of records that, in reasonable detail, accurately and fairly reflect the transactions and dispositions of the assets of the company; (2) provide reasonable assurance that transactions are recorded as necessary to permit preparation of financial statements in accordance with generally accepted accounting principles, and that receipts and expenditures of the company are being made only in accordance with authorizations of management and directors of the company; and (3) provide reasonable assurance regarding prevention or timely detection of unauthorized acquisition, use, or disposition of the company's assets that could have a material effect on the financial statements.

Because of its inherent limitations, internal control over financial reporting may not prevent or detect misstatements. Also, projections of any evaluation of effectiveness to future periods are subject to the risk that controls may become inadequate because of changes in conditions, or that the degree of compliance with the policies or procedures may deteriorate.

/s/ KPMG LLP

New York, New York February 16, 2023

GARTNER, INC. AND SUBSIDIARIES CONSOLIDATED BALANCE SHEETS

(IN THOUSANDS, EXCEPT SHARE DATA)

| | Decem | ber 31, | | |
|---|--------------|--------------|--|--|
| | 2022 | 2021 | | |
| ASSETS | | | | |
| Current assets: | | | | |
| Cash and cash equivalents | \$ 697,999 | \$ 756,493 | | |
| Fees receivable, net of allowances of \$9,000 and \$6,500, respectively | 1,556,786 | 1,365,180 | | |
| Deferred commissions | 363,079 | 380,569 | | |
| Prepaid expenses and other current assets | 119,207 | 117,838 | | |
| Assets held-for-sale | 49,036 | | | |
| Total current assets | 2,786,107 | 2,620,080 | | |
| Property, equipment and leasehold improvements, net | 264,581 | 273,562 | | |
| Operating lease right-of-use assets | 436,592 | 548,258 | | |
| Goodwill | 2,930,211 | 2,951,317 | | |
| Intangible assets, net | 584,714 | 714,418 | | |
| Other assets | 297,531 | 308,689 | | |
| Total Assets | \$ 7,299,736 | \$ 7,416,324 | | |
| LIABILITIES AND STOCKHOLDERS' EQUITY | | | | |
| Current liabilities: | | | | |
| Accounts payable and accrued liabilities | \$ 1,115,198 | \$ 1,134,814 | | |
| Deferred revenues | 2,443,762 | 2,238,035 | | |
| Current portion of long-term debt | 7,800 | 5,931 | | |
| Liabilities held-for-sale | 30,840 | | | |
| Total current liabilities | 3,597,600 | 3,378,780 | | |
| Long-term debt, net of deferred financing fees | 2,453,607 | 2,456,833 | | |
| Operating lease liabilities | 597,267 | 697,766 | | |
| Other liabilities | 423,464 | 511,887 | | |
| Total Liabilities | 7,071,938 | 7,045,266 | | |
| Stockholders' Equity: | | | | |
| Preferred stock: | | | | |
| \$0.01 par value, authorized 5,000,000 shares; none issued or outstanding | | | | |
| Common stock: | | | | |
| \$0.0005 par value, 250,000,000 shares authorized; 163,602,067 shares issued for both periods | 82 | 82 | | |
| Additional paid-in capital | 2,179,604 | 2,074,896 | | |
| Accumulated other comprehensive loss, net | (101,610) | (81,431 | | |
| Accumulated earnings | 3,856,826 | 3,049,027 | | |
| Treasury stock, at cost, 84,428,513 and 81,205,504 common shares, respectively | (5,707,104) | (4,671,516 | | |
| Total Stockholders' Equity | 227,798 | 371,058 | | |
| Total Liabilities and Stockholders' Equity | \$ 7,299,736 | \$ 7,416,324 | | |

GARTNER, INC. AND SUBSIDIARIES CONSOLIDATED STATEMENTS OF OPERATIONS (IN THOUSANDS, EXCEPT PER SHARE DATA)

| | | Year Ended December 31, | | | | | | | |
|---|---------|-------------------------|----|-----------|-------|-----------|--|--|--|
| | | 2022 | | 2021 | | 2020 | | | |
| Revenues: | | | | | | | | | |
| Research | \$ | 4,604,791 | \$ | 4,101,392 | \$ | 3,602,892 | | | |
| Conferences | | 389,273 | | 214,449 | | 120,140 | | | |
| Consulting | | 481,782 | | 418,121 | | 376,371 | | | |
| Total revenues | | 5,475,846 | | 4,733,962 | | 4,099,403 | | | |
| Costs and expenses: | | | | | | | | | |
| Cost of services and product development | | 1,693,771 | | 1,444,093 | | 1,345,024 | | | |
| Selling, general and administrative | | 2,480,944 | | 2,155,658 | | 2,038,963 | | | |
| Depreciation | | 93,410 | | 102,802 | | 93,925 | | | |
| Amortization of intangibles | | 98,536 | | 109,603 | | 125,059 | | | |
| Acquisition and integration charges | | 9,079 | | 6,055 | | 6,282 | | | |
| Total costs and expenses | | 4,375,740 | | 3,818,211 | | 3,609,253 | | | |
| Operating income | | 1,100,106 | | 915,751 | | 490,150 | | | |
| Interest income | | 4,880 | | 1,893 | | 2,087 | | | |
| Interest expense | | (126,203) | | (118,513) | | (115,636) | | | |
| Gain on event cancellation insurance claims | | — | | 152,310 | | _ | | | |
| Loss on extinguishment of debt | | — | | — | | (44,814) | | | |
| Other income (expense), net | | 48,412 | | 18,429 | | (5,654) | | | |
| Income before income taxes | | 1,027,195 | | 969,870 | | 326,133 | | | |
| Provision for income taxes | | 219,396 | | 176,310 | | 59,388 | | | |
| Net income | <u></u> | 807,799 | \$ | 793,560 | \$ | 266,745 | | | |
| Net income per share: | | | | | | | | | |
| Basic | \$ | 10.08 | \$ | 9.33 | \$ | 2.99 | | | |
| Diluted | \$ | 9.96 | \$ | 9.21 | \$ | 2.96 | | | |
| Weighted average shares outstanding: | φ | 7.70 | φ | 7.21 | ф | 2.70 | | | |
| Basic | | 80,178 | | 85,026 | | 89,315 | | | |
| Diluted | | 81,067 | - | 86,177 | - | 90,017 | | | |
| | — | , | _ | , | _ | , . | | | |

GARTNER, INC. AND SUBSIDIARIES CONSOLIDATED STATEMENTS OF COMPREHENSIVE INCOME

(IN THOUSANDS)

| | Year Ended December 31, | | | | | | | | |
|---|-------------------------|----------|----|---------|----|----------|--|--|--|
| | 2022 2021 | | | | | 2020 | | | |
| Net income | \$ | 807,799 | \$ | 793,560 | \$ | 266,745 | | | |
| Other comprehensive income (loss), net of tax: | | | | | | | | | |
| Foreign currency translation adjustments | | (39,679) | | (6,621) | | 10,375 | | | |
| Interest rate swaps - net change in deferred gain or loss | | 17,075 | | 21,781 | | (30,940) | | | |
| Pension plans - net change in deferred actuarial gain or loss | | 2,425 | | 2,637 | | (725) | | | |
| Other comprehensive income (loss), net of tax | | (20,179) | | 17,797 | | (21,290) | | | |
| Comprehensive income | \$ | 787,620 | \$ | 811,357 | \$ | 245,455 | | | |

GARTNER, INC. AND SUBSIDIARIES CONSOLIDATED STATEMENTS OF STOCKHOLDERS' EQUITY (IN THOUSANDS)

| | Comr Stoc | - | Additional Paid-In Capital | Accumulated Other Comprehensive Loss, Net | Accumulated Earnings | Treasury Stock | St | Total ockholders' Equity |
|----------------------------------|--------------|----|----------------------------------|--|-------------------------|-------------------|----|--------------------------------|
| Balance at December 31, 2019 | \$ | 82 | \$1,899,273 | \$ (77,938) | \$ 1,988,722 | \$ (2,871,546) | \$ | 938,593 |
| Net income | | | _ | _ | 266,745 | | | 266,745 |
| Other comprehensive loss | | — | | (21,290) | | — | | (21,290) |
| Issuances under stock plans | | — | 7,117 | _ | | 11,026 | | 18,143 |
| Common share repurchases | | | | — | — | (174,303) | | (174,303) |
| Stock-based compensation expense | | | 62,540 | — | | | | 62,540 |
| Balance at December 31, 2020 | | 82 | 1,968,930 | (99,228) | 2,255,467 | (3,034,823) | | 1,090,428 |
| Net income | | | — | _ | 793,560 | | | 793,560 |
| Other comprehensive income | | — | — | 17,797 | | — | | 17,797 |
| Issuances under stock plans | | | 7,396 | _ | | 10,854 | | 18,250 |
| Common share repurchases | | — | — | — | | (1,647,547) | | (1,647,547) |
| Stock-based compensation expense | | | 98,570 | — | | | | 98,570 |
| Balance at December 31, 2021 | | 82 | 2,074,896 | (81,431) | 3,049,027 | (4,671,516) | | 371,058 |
| Net income | | | — | _ | 807,799 | | | 807,799 |
| Other comprehensive loss | | | | (20,179) | | | | (20,179) |
| Issuances under stock plans | | _ | 14,142 | — | | 8,154 | | 22,296 |
| Common share repurchases | | | | — | | (1,043,742) | | (1,043,742) |
| Stock-based compensation expense | | | 90,566 | | | | | 90,566 |
| Balance at December 31, 2022 | \$ | 82 | \$2,179,604 | \$ (101,610) | \$ 3,856,826 | \$ (5,707,104) | \$ | 227,798 |

GARTNER, INC. AND SUBSIDIARIES CONSOLIDATED STATEMENTS OF CASH FLOWS (IN THOUSANDS)

| Junction Junction Junction Operating activities: 191,946 212,405 216,745 Adjustments to reconcile net income to net cash provided by operating activities: 191,946 212,405 218,984 Stock-based compensation expense 90,566 98,570 62,540 Deferred taxes (30,702) (41,557) (53,190 Loss on impairment of lease related assets, net 5,370 44,517 4,814 Reduction in the carrying amount of operating lease right-of-use assets 70,086 75,125 81,851 Amotrization of deferred financing fees 4,574 4,162 8,424 Amotrization of deferred swap losses from de-designation - - 10,320 Gain on d-esignated swaps (52,308) (20,204) (2,157 Changes in assets and liabilities, net of acquisitions and divestitures: - - 10,320 Perseric forumissions 5,574 (124,874) 8,656 Propaid expenses and other current assets (3,039) (15,913) 37,895 Other assets 1,101,422 1,21,470 119,32 | | Year Ended December 31, | | | | | |
|---|--|-------------------------|------------|----|---|----|-------------|
| Net income \$ 807,79 \$ 793,560 \$ 266,745 Adjustments to reconcile net income to net cash provided by operating activities: 191,946 212,405 218,984 Stock-based compensation expense 90,566 98,570 62,540 Deferred taxes (30,702) (41,567) (53,190) Loss on impairment of lease related assets, net 53,070 49,537 — Loss on extinguishment of debt — — — 44,814 Reduction in the carrying amount of operating lease right-of-use assets 70,086 751,255 81,851 Amortization and write-off of deferred financing fees 4,574 4,162 8,424 Amortization of deferred swap losses from de-designated swaps (52,308) (20,204) (2,157 Changes in assets and liabilities, net of acquisitions and divestitures: — — — 10,320 Deferred revenues 297,124 324,059 15,998 0(16,913) 37,895 Other assets (101,912) 121,243 111,939 15,998 Accounts payable and accrued and other liabilities (101,912) 121,24 | | _ | | | | | |
| Adjustments to record in et income to net cash provided by operating activities:Depreciation and amortization191,946212,405218,984Stock-based compensation expense90,56698,57062,540Deferred taxes(30,702)(41,567)(53,190Loss on extinguishment of lease related assets, net53,97049,537Loss on extinguishment of operating lease right-of-use assets70,08675,12581,851Amortization and write-off of deferred financing fees4,5744,1628,424Amortization of deferred swap losses from de-designation10,320Gain on de-designated swaps(52,308)(20,204)(2,157Changes in assets and liabilities, net of acquisitions and divestitures:10,320Fees receivable, net(240,696)(145,346)99,409Deferred commissions5,574(124,874)8,656Other assets(3,039)(15,913)37,895Other assets8,440(18,287)(8,950Deferred revenues297,124324,05915,998Accounts payable and accrued and other liabilities(101,912)121,243111,939Cash provided by operating activities2,306Horter2,306Cash used in investing activities320,000Proceeds from employee stock purchase plan22,23118,17318,085Financing activities:320,000 | Operating activities: | | | | | | |
| Depreciation and amortization 191,946 212,405 218,984 Stock-based compensation expense 90,566 98,570 62,540 Deferred taxes (30,702) (41,567) (53,190) Loss on impairment of lease related assets, net 53,970 49,537 | | + | 807,799 | \$ | 793,560 | \$ | 266,745 |
| Stock-based compensation expense 90,566 98,570 $c2,540$ Deferred taxes (30,702) (41,567) (53,190 Loss on impairment of lease related assets, net $53,970$ $$ $-44,814$ Reduction in the carrying amount of operating lease right-of-use assets $70,086$ $75,125$ $81,851$ Amortization and write-off of deferred financing fees $4,574$ $4,162$ $8,424$ Amortization of deferred swap losses from de-designation $$ $$ $10,320$ Gain on de-designated swaps $(52,308)$ $(20,204)$ $(2,157)$ Changes in assets and liabilities, net of acquisitions and divestitures: $$ $$ $10,320$ Prepaid expenses and other current assets $(3,039)$ $(15,913)$ $37,895$ Other assets $8,440$ $(18,287)$ $(8,950)$ Deferred revenues $297,124$ $324,059$ $15,998$ Accounts payable and accrued and other liabilities $(101,912)$ $121,243$ $111,939$ Cash used in investing activities $1,01,422$ $1,312,470$ $903,278$ Investing activities: $1,01,422$ $1,312,470$ $903,278$ <td>5 1 5 1 6</td> <td></td> <td></td> <td></td> <td></td> <td></td> <td></td> | 5 1 5 1 6 | | | | | | |
| Deferred taxes (30,702) (41,567) (53,190) Loss on exinguishment of lease related assets, net 53,970 49,337 Loss on exinguishment of debt 44,814 Reduction in the carrying amount of operating lease right-of-use assets 70,086 75,125 81,851 Amortization of deferred swap losses from de-designation 10,320 Gain on de-designated swaps (52,308) (20,204) (2,157) Changes in assets and liabilities, net of acquisitions and divestitures: 0,320 Deferred recommissions 5,574 (124,874) 8,656 Prepaid expenses and other current assets (30,39) (15,913) 37,895 Other assets 2,97,124 324,059 15,998 Accounts payable and accrued and other liabilities (101,912) 121,243 111,939 Cash provided by operating activities 2,306 Investing activities: 2,306 2,306 Cash used in investing activities (117,558) (80,467) (83,888 | Depreciation and amortization | | 191,946 | | 212,405 | | 218,984 |
| Loss on impairment of lease related assets, net $53,970$ $49,537$ $49,537$ Loss on extinguishment of debt $ 44,814$ Reduction in the carrying amount of operating lease right-of-use assets $70,086$ $75,125$ $81,851$ Amortization and write-off of deferred financing fees $4,574$ $4,162$ $8,424$ Amortization of deferred swap losses from de-designation $ 10,320$ Cain on de-designated swaps $(52,308)$ $(20,204)$ $(2,157)$ Changes in assets and liabilities, net of acquisitions and divestitures: $(240,696)$ $(145,346)$ $99,400$ Prepaid expenses and other current assets $(3,039)$ $(15,913)$ $37,895$ Other assets $8,440$ $(18,287)$ $(8,956)$ Deferred crevenes $297,124$ $324,059$ $15,998$ Accounts payable and accrued and other liabilities $(101,912)$ $121,243$ $111,939$ Cash provided by operating activities $1,908$ $(22,399)$ $-$ Additions to property, equipment and leaschold improvements $(108,050)$ $(59,834)$ $(83,888)$ Acquisitions - cash paid (net of cash acquired) $ -$ Other $ -$ Proceeds from employee stock purchase plan $22,231$ $18,173$ $18,088$ Proceeds from employee stock purchase plan $ -$ Proceeds from employee stock purchase plan $ -$ Proceeds from employee | Stock-based compensation expense | | 90,566 | | 98,570 | | 62,540 |
| Loss on extinguishment of debt — — 44,814 Reduction in the carrying amount of operating lease right-of-use assets 70,086 75,125 81,851 Amorization and write-off of deferred financing fees 4,574 4,162 8,424 Amorization and write-off of deferred financing fees 4,574 4,162 8,424 Amorization and write-off of deferred financing fees (240,696) (145,346) 99,409 Changes in assets and liabilities, net of acquisitions and divestitures: [260,696) (145,346) 99,409 Deferred commissions 5,574 (124,874) 8,656 Prepaid expenses and other current assets (3,039) (15,913) 37,895 Other assets 8,440 (18,287) (8,596) Deferred revenues 297,124 324,059 15,998 Accounts payable and accrued and other liabilities (10,912) 121,243 111,939 Cash provided by operating activities (108,050) (59,834) (83,888 Acquisitions - cash paid (net of cash acquired) (9,508) (22,939) — Other — 2,306 — (2,376) Proceeds from brow | Deferred taxes | | (30,702) | | (41,567) | | (53,190 |
| Reduction in the carrying amount of operating lease right-of-use assets70,08675,125 $81,851$ Amortization and write-off of deferred financing fees $4,574$ $4,162$ $8,424$ Amortization of deferred swap losses from de-designation $ 10,320$ Gain on de-designated swaps(52,308)(20,204)(2,157)Changes in assets and liabilities, net of acquisitions and divestitures: $(240,696)$ ($145,346$) $99,409$ Deferred commissions $5,574$ ($124,874$) $8,656$ Prepaid expenses and other current assets $(3,039)$ ($15,913$) $37,895$ Other assets $8,440$ ($18,287$) $(8,950)$ Deferred revenues $297,124$ $324,059$ $15,908$ Accounts payable and accrued and other liabilities($101,912$) $121,243$ $111,939$ Cash provided by operating activities $1,101,422$ $1,312,470$ $903,278$ Investing activities:($117,558$)($80,467$)($83,888$ Acquisitions - cash paid (net of cash acquired)($9,508$)($22,939$) $-$ Cash used in investing activities($117,558$)($80,467$)($83,888$ Financing activities: $ -$ Proceeds from borrowings $-$ ($ -$ Proceeds from borrowings($ -$ Proceeds from envolving credit facility $ -$ Payments on borrowings($5,931$)($107,915$)($2,058,469$ ($17,6320$ <tr<< td=""><td>Loss on impairment of lease related assets, net</td><td></td><td>53,970</td><td></td><td>49,537</td><td></td><td></td></tr<<> | Loss on impairment of lease related assets, net | | 53,970 | | 49,537 | | |
| Amortization and write-off of deferred financing fees $4,574$ $4,162$ $8,424$ Amortization of deferred swap losses from de-designation———10,320Gain on de-designated swaps $(52,308)$ $(20,204)$ $(2,157)$ Changes in assets and liabilities, net of acquisitions and divestitures: $(240,696)$ $(145,346)$ $99,409$ Deferred commissions $5,574$ $(124,874)$ $8,656$ Prepaid expenses and other current assets $(3,039)$ $(15,913)$ $37,895$ Other assets $8,440$ $(18,287)$ $(8,950)$ Deferred revenues $8,440$ $(18,287)$ $(8,950)$ Accounts payable and accrued and other liabilities $(101,912)$ $1,312,470$ $903,278$ Investing activities: $1,101,422$ $1,312,470$ $903,278$ Investing activities: $1,101,422$ $1,312,470$ $903,278$ Investing activities: $(117,558)$ $(80,667)$ $(83,888)$ Additions to property, equipment and leaschold improvements $(108,050)$ $(59,834)$ $(83,888)$ Proceeds from employee stock purchase plan $22,231$ $18,173$ $18,085$ Proceeds from remolving credit facility—— $-332,000$ Payments on tevolving credit facility— $-332,000$ Payments on tevolving credit facility— $-600,000$ $(200,800,000)$ Payments on tevolving credit facility— $-600,000$ $(20,58,467)$ Payments on tevolving credit facility— $-600,000$ $(20,58,467)$ Paymen | Loss on extinguishment of debt | | — | | — | | 44,814 |
| Amortization of deferred swap losses from de-designation — — — 10,320 Gain on de-designated swaps (52,308) (20,204) (2,157) Changes in assets and liabilities, net of acquisitions and divestitures: [240,696) (145,346) 99,409 Deferred commissions 5,574 (124,874) 8,656 Prepaid expenses and other current assets (3,039) (15,913) 37,895 Other assets 8,440 (18,287) (8,950) Deferred revenues 297,124 324,059 15,998 Accounts payable and accrued and other liabilities (101,912) 121,243 111,935 Cash provided by operating activities (101,8050) (59,834) (83,888 Acquisitions - cash paid (net of cash acquired) (9,508) (22,939) — Other — 2,306 — | Reduction in the carrying amount of operating lease right-of-use assets | | 70,086 | | 75,125 | | 81,851 |
| Gain on de-designated swaps (52,308) (20,204) (2,157) Changes in assets and liabilities, net of acquisitions and divestitures: (240,696) (145,346) 99,409 Deferred commissions 5,574 (124,874) 8,656 Prepaid expenses and other current assets (3,039) (15,913) 37,895 Other assets 8,440 (18,287) (8,596 Deferred revenues 297,124 324,059 15,998 Accounts payable and accrued and other liabilities (101,112) 121,243 111,935 Cash provided by operating activities 1,101,422 1,312,470 903,278 Investing activities: (108,050) (59,834) (83,888 Additions to property, equipment and leasehold improvements (108,050) (59,834) (83,888 Financing activities: (117,558) (80,467) (83,888 Financing activities: (117,558) (80,467) (83,888 Proceeds from mployee stock purchase plan 22,231 18,173 18,085 Proceeds from molyoyee stock purchase plan (2,637) (2,5,786 Payments on teolving credit facility — — (30,72) | Amortization and write-off of deferred financing fees | | 4,574 | | 4,162 | | 8,424 |
| Changes in assets and liabilities, net of acquisitions and divestitures:(240,696)(145,346)99,405Deferred commissions5,574(124,874)8,656Prepaid expenses and other current assets(3,039)(15,913)37,895Other assets297,124324,05915,996Deferred revenues297,124324,05915,996Accounts payable and accrued and other liabilities(101,912)121,243111,933Cash provided by operating activities1,101,4221,312,470903,278Investing activities:(108,050)(59,834)(83,888Additions to property, equipment and leasehold improvements(108,050)(59,834)(83,888Acquisitions - cash paid (net of cash acquired)(9,508)(22,939)-Other | Amortization of deferred swap losses from de-designation | | | | | | 10,320 |
| Fees receivable, net (240,696) (145,346) 99,405 Deferred commissions 5,574 (124,874) 8,655 Prepaid expenses and other current assets (3,039) (15,913) 37,895 Other assets 8,440 (18,287) (8,955) Deferred revenues 297,124 324,059 15,998 Accounts payable and accrued and other liabilities (101,912) 121,243 111,932 Cash provided by operating activities 1,101,422 1,312,470 903,275 Investing activities: (108,050) (59,834) (83,888 Additions to property, equipment and leasehold improvements (108,050) (59,834) (83,888 Acquisitions - cash paid (net of cash acquired) (9,508) (22,939) Cash used in investing activities (117,558) (80,467) (83,888 Financing activities: - - (30,000) 2,000,000 Cash used in investing activities - - (30,752 2,736 Proceeds from borrowings - - (30,752 2,736 Proceeds from borrowings - - (32,000 | Gain on de-designated swaps | | (52,308) | | (20,204) | | (2,157 |
| Deferred commissions 5,574 $(124,874)$ 8,656 Prepaid expenses and other current assets $(3,039)$ $(15,913)$ $37,895$ Other assets $8,440$ $(18,287)$ $(8,950)$ Deferred revenues $297,124$ $324,059$ $15,998$ Accounts payable and accrued and other liabilities $(101,912)$ $121,243$ $111,932$ Cash provided by operating activities $1,101,422$ $1,312,470$ $903,278$ Investing activities: $1,01,422$ $1,312,470$ $903,278$ Additions to property, equipment and leasehold improvements $(108,050)$ $(59,834)$ $(83,888)$ Acquisitions - cash paid (net of cash acquired) $(9,508)$ $(22,939)$ $-$ Other $ 2,306$ $ -$ Proceeds from employee stock purchase plan $22,231$ $18,173$ $18,085$ Proceeds from borrowings $ 600,000$ $2,000,000$ Early redemption premium payment $ (32,000)$ $(475,000)$ $(475,000)$ Payments for deferred financing fees $ (5,931)$ $($ | Changes in assets and liabilities, net of acquisitions and divestitures: | | | | | | |
| Prepaid expenses and other current assets $(3,039)$ $(15,913)$ $37,895$ Other assets $8,440$ $(18,287)$ $(8,950)$ Deferred revenues $297,124$ $324,059$ $15,996$ Accounts payable and accrued and other liabilities $(101,912)$ $121,243$ $111,935$ Cash provided by operating activities $1,101,422$ $1,312,470$ $903,276$ Investing activities: $1,101,422$ $1,312,470$ $903,276$ Additions to property, equipment and leasehold improvements $(108,050)$ $(59,834)$ $(83,888)$ Acquisitions - cash paid (net of cash acquired) $9,508$ $(22,939)$ $-$ Other $-2,306$ $ 23,006$ $-$ Proceeds from meployee stock purchase plan $22,231$ $18,173$ $18,085$ Proceeds from borrowings $ 600,000$ $2,000,000$ Payments for deferred financing fees $ (7,320)$ $(25,786)$ Payments on revolving credit facility $ (30,000)$ $(475,000)$ Payments on borrowings $(5,931)$ $(107,915)$ $(20,88,466)$ $(16,224)$ | Fees receivable, net | | (240,696) | | (145,346) | | 99,409 |
| Other assets $8,440$ $(18,287)$ $(8,950)$ Deferred revenues $297,124$ $324,059$ $15,998$ Accounts payable and accrued and other liabilities $(101,912)$ $121,243$ $111,939$ Cash provided by operating activities $(101,912)$ $121,243$ $111,939$ Investing activities $(101,912)$ $1312,470$ $903,278$ Additions to property, equipment and leasehold improvements $(108,050)$ $(59,834)$ $(83,888)$ Acquisitions - cash paid (net of cash acquired) $(9,508)$ $(22,939)$ $-$ Other $ 2,306$ $-$ Cash used in investing activities $(117,558)$ $(80,467)$ $(83,888)$ Financing activities: $ 600,000$ $2,000,000$ Party redemption premium payment $ (30,752)$ Payments for deferred financing fees $ (7,320)$ $(25,786)$ Proceeds from revolving credit facility $ (30,752)$ Payments on revolving credit facility $ (32,000)$ Payments on torowings $(107,915)$ $(2,584,69)$ < | Deferred commissions | | 5,574 | | (124,874) | | 8,656 |
| Other assets $8,440$ $(18,287)$ $(8,950)$ Deferred revenues $297,124$ $324,059$ $15,998$ Accounts payable and accrued and other liabilities $(101,912)$ $121,243$ $111,939$ Cash provided by operating activities $(101,912)$ $121,243$ $111,939$ Investing activities $(101,912)$ $1312,470$ $903,278$ Additions to property, equipment and leasehold improvements $(108,050)$ $(59,834)$ $(83,888)$ Acquisitions - cash paid (net of cash acquired) $(9,508)$ $(22,939)$ $-$ Other $ 2,306$ $-$ Cash used in investing activities $(117,558)$ $(80,467)$ $(83,888)$ Financing activities: $ 600,000$ $2,000,000$ Party redemption premium payment $ (30,752)$ Payments for deferred financing fees $ (7,320)$ $(25,786)$ Proceeds from revolving credit facility $ (30,752)$ Payments on revolving credit facility $ (32,000)$ Payments on torowings $(107,915)$ $(2,584,69)$ < | Prepaid expenses and other current assets | | (3,039) | | (15,913) | | 37,895 |
| Accounts payable and accrued and other liabilities $(101,912)$ $121,243$ $111,939$ Cash provided by operating activities $1,101,422$ $1,312,470$ $903,278$ Investing activities: $(108,050)$ $(59,834)$ $(83,888)$ Acquisitions - cash paid (net of cash acquired) $(9,508)$ $(22,939)$ $-$ Other $ 2,306$ $-$ Cash used in investing activities $(117,558)$ $(80,467)$ $(83,888)$ Financing activities: $(117,558)$ $(80,467)$ $(83,888)$ Proceeds from employee stock purchase plan $22,231$ $18,173$ $18,085$ Proceeds from thorrowings $ 600,000$ $2,000,000$ Early redemption premium payment $ (30,752)$ Payments on fevolving credit facility $ 32,000$ Payments on revolving credit facility $ 32,000$ Payments on travely stock $(1,043,742)$ $(1,055,547)$ $(176,302)$ Cash used in financing activities $(1,027,442)$ $(1,055,547)$ $(176,302)$ Purchases of trasury stock $(1,027,442)$ $(1,157,609)$ $(440,224)$ Net (decrease) increase in cash and cash equivalents and restricted cash $(18,425)$ $(26,375)$ $28,581$ Cash and cash equivalents and restricted cash $(18,425)$ $(26,375)$ $28,581$ Cash and cash equivalents and restricted cash $(18,425)$ $(26,375)$ $28,581$ Cash and cash equivalents and restricted cash, ed of year $$698,599$ $$760,602$ $$712,58$ | Other assets | | 8,440 | | (18,287) | | (8,950 |
| Accounts payable and accrued and other liabilities $(101,912)$ $121,243$ $111,939$ Cash provided by operating activities $1,101,422$ $1,312,470$ $903,278$ Investing activities: $(108,050)$ $(59,834)$ $(83,888)$ Additions to property, equipment and leasehold improvements $(108,050)$ $(59,834)$ $(83,888)$ Acquisitions - cash paid (net of cash acquired) $(9,508)$ $(22,939)$ $-$ Other $ 2,306$ $-$ Cash used in investing activities $(117,558)$ $(80,467)$ $(83,888)$ Financing activities: $(117,558)$ $(80,467)$ $(83,888)$ Proceeds from employee stock purchase plan $22,231$ $18,173$ $18,085$ Proceeds from borrowings $ 600,000$ $2,000,000$ Early redemption premium payment $ 32,000$ Payments on fevolving credit facility $ 32,000$ Payments on revolving credit facility $ 32,000$ Payments on borrowings $(5,931)$ $(107,915)$ $(2,058,469)$ Purchases of treasury stock $(1,027,442)$ $(1,027,442)$ $(1,027,442)$ Cash used in financing activities $(10,27,442)$ $(1,157,609)$ $(416,224)$ Net (decrease) increase in cash and cash equivalents and restricted cash $(18,425)$ $(26,375)$ $28,581$ Cash and cash equivalents and restricted cash $(18,425)$ $(26,375)$ $28,581$ Cash and cash equivalents and restricted cash, heighning of year $5698,599$ $570,602$ < | Deferred revenues | | 297,124 | | 324,059 | | |
| Cash provided by operating activities $1,101,422$ $1,312,470$ $903,278$ Investing activities:Additions to property, equipment and leasehold improvements $(108,050)$ $(59,834)$ $(83,888)$ Acquisitions - cash paid (net of cash acquired) $(9,508)$ $(22,939)$ $-$ Other $ 2,306$ $-$ Cash used in investing activities $(117,558)$ $(80,467)$ $(83,888)$ Proceeds from employee stock purchase plan $22,231$ $18,173$ $18,085$ Proceeds from borrowings $ 600,000$ $2,000,000$ Early redemption premium payment $ (30,752)$ Payments for deferred financing fees $ (7,320)$ $(25,786)$ Proceeds from revolving credit facility $ 32,000$ Payments on borrowings $ (5,931)$ $(107,915)$ $(2,058,466)$ Proceeds from revolving credit facility $ 32,000$ Payments on borrowings $(5,931)$ $(107,915)$ $(2,058,476)$ Purchases of treasury stock $(1,043,742)$ $(1,655,547)$ $(176,302)$ Cash used in financing activities $(1,027,442)$ $(1,157,609)$ $(416,224)$ Net (decrease) increase in cash and cash equivalents and restricted cash $(18,425)$ $(26,375)$ $28,888$ Cash and cash equivalents and restricted cash, beginning of year $760,602$ $712,583$ $280,836$ Cash and cash equivalents and restricted cash, espisop $$760,602$ $$712,583$ $280,836$ Cash and cash equivalents | Accounts payable and accrued and other liabilities | | | | | | |
| Investing activities:(108,050)(59,834)(83,888)Acquisitions - cash paid (net of cash acquired)(9,508)(22,939)-Other-2,306-Cash used in investing activities(117,558)(80,467)(83,888)Financing activities:(117,558)(80,467)(83,888)Proceeds from employee stock purchase plan22,23118,17318,085Proceeds from borrowings-600,0002,000,000Early redemption premium payment(30,752)Payments for deferred financing fees-(7,320)(25,786)Proceeds from revolving credit facility32,000Payments on revolving credit facility32,000Payments on borrowings(5,931)(107,915)(2,058,465)Purchases of treasury stock(1,043,742)(1,157,609)(416,224)Cash used in financing activities(1,027,442)(1,157,609)(416,224)Net (decrease) increase in cash and cash equivalents and restricted cash(18,425)(26,375)28,581Cash and cash equivalents and restricted cash, beginning of year760,602712,583280,836Cash and cash equivalents and restricted cash, espape§ 698,599\$ 760,602\$ 712,583 <td></td> <td>Ţ</td> <td></td> <td>-</td> <td></td> <td>_</td> <td></td> | | Ţ | | - | | _ | |
| Additions to property, equipment and leasehold improvements $(108,050)$ $(59,834)$ $(83,888)$ Acquisitions - cash paid (net of cash acquired) $(9,508)$ $(22,939)$ $-$ Other $ 2,306$ $-$ Cash used in investing activities $(117,558)$ $(80,467)$ $(83,888)$ Financing activities: $(117,558)$ $(80,467)$ $(83,888)$ Proceeds from employee stock purchase plan $22,231$ $18,173$ $18,085$ Proceeds from borrowings $ 600,000$ $2,000,000$ Early redemption premium payment $ (30,752)$ Payments for deferred financing fees $ (32,200)$ Payments on revolving credit facility $ (32,000)$ Payments on borrowings $(5,931)$ $(107,915)$ $(2,058,469)$ Purchases of treasury stock $(1,043,742)$ $(1,655,547)$ $(176,302)$ Cash used in financing activities $(102,7,442)$ $(1,157,609)$ $(416,224)$ Net (dccrease) increase in cash and cash equivalents and restricted cash $(18,425)$ $(26,375)$ $28,084$ Cash and cash equivalents and restricted cash $(18,425)$ $(26,375)$ $28,084$ Cash and cash equivalents and restricted cash $(18,425)$ $(26,375)$ $28,084$ Cash and cash equivalents and restricted cash $(18,425)$ $(26,375)$ $28,084$ Cash and cash equivalents and restricted cash, beginning of year $760,602$ $712,583$ $280,836$ Cash and cash equivalents and restricted cash, en | | | | _ | | | , |
| Acquisitions - cash paid (net of cash acquired) $(9,508)$ $(22,939)$ $-$ Other $ 2,306$ $-$ Cash used in investing activities $(117,558)$ $(80,467)$ $(83,888)$ Financing activities: $ 600,000$ $2,000,000$ Proceeds from employee stock purchase plan $22,231$ $18,173$ $18,085$ Proceeds from borrowings $ 600,000$ $2,000,000$ Early redemption premium payment $ (30,752)$ Payments for deferred financing fees $ (7,320)$ $(25,786)$ Proceeds from revolving credit facility $ 33,2000$ Payments on revolving credit facility $ (5,931)$ $(107,915)$ $(2,058,469)$ Purchases of treasury stock $(1,043,742)$ $(1,655,547)$ $(176,302)$ Cash used in financing activities $(1,027,442)$ $(1,157,609)$ $(416,224)$ Net (decrease) increase in cash and cash equivalents and restricted cash $(18,425)$ $(26,375)$ $28,581$ Cash and cash equivalents and restricted cash $(18,425)$ $(26,375)$ $28,581$ Cash and cash equivalents and restricted cash $(18,425)$ $(26,375)$ $28,0836$ Cash and cash equivalents and restricted cash $(83,589)$ $$760,602$ $$712,583$ Supplemental disclosures of cash flow information: $$698,599$ $$760,602$ $$712,583$ Supplemental disclosures of cash flow information: $$12,825$ $$101,885$ $$112,249$ | | | (108,050) | | (59,834) | | (83,888 |
| Other $ 2,306$ $-$ Cash used in investing activities(117,558)(80,467)(83,888Financing activities:Proceeds from employee stock purchase plan $22,231$ $18,173$ $18,085$ Proceeds from borrowings $ 600,000$ $2,000,000$ Early redemption premium payment $ (30,752)$ Payments for deferred financing fees $ (7,320)$ $(25,786)$ Proceeds from revolving credit facility $ 332,000$ Payments on revolving credit facility $ 332,000$ Payments on borrowings $(5,931)$ $(107,915)$ $(2,058,469)$ Purchases of treasury stock $(1,043,742)$ $(1,55,547)$ $(176,302)$ Cash used in financing activities $(1,027,442)$ $(1,157,609)$ $(416,224)$ Net (decrease) increase in cash and cash equivalents and restricted cash $(18,425)$ $(26,375)$ $28,581$ Cash and cash equivalents and restricted cash $(18,425)$ $(26,375)$ $28,581$ Cash and cash equivalents and restricted cash $(18,425)$ $(26,375)$ $28,583$ Cash and cash equivalents and restricted cash $(18,425)$ $(26,375)$ $28,583$ Supplemental disclosures of cash flow information: $(23,499)$ $(36,602)$ $(712,583)$ $(712,583)$ Supplemental disclosures of cash flow information: $(31,815)$ $(112,825)$ $(10,885)$ $(12,249)$ | | | | | × · · / | | |
| Cash used in investing activities $(117,558)$ $(80,467)$ $(83,888)$ Financing activities:Proceeds from employee stock purchase plan $22,231$ $18,173$ $18,085$ Proceeds from borrowings $600,000$ $2,000,000$ Early redemption premium payment $(30,752)$ Payments for deferred financing fees $(7,320)$ $(25,786)$ Proceeds from revolving credit facility $332,000$ Payments on revolving credit facility $332,000$ Payments on borrowings $(5,931)$ $(107,915)$ $(2,058,469)$ Purchases of treasury stock $(1,043,742)$ $(1,655,547)$ $(176,302)$ Cash used in financing activities $(1,027,442)$ $(1,157,609)$ $(416,224)$ Net (decrease) increase in cash and cash equivalents and restricted cash $(18,425)$ $(26,375)$ $28,581$ Cash and cash equivalents and restricted cash $(18,425)$ $(26,375)$ $28,0836$ Cash and cash equivalents and restricted cash $(18,425)$ $(26,375)$ $28,0836$ Cash and cash equivalents and restricted cash $(18,425)$ $(26,375)$ $28,0836$ Cash and cash equivalents and restricted cash, end of year $760,602$ $$712,583$ $280,836$ Supplemental disclosures of cash flow information: $$112,825$ $$101,885$ $$112,249$ | | | (-)) | | | | |
| Financing activities:22,23118,17318,085Proceeds from employee stock purchase plan22,23118,17318,085Proceeds from borrowings600,0002,000,000Early redemption premium payment(30,752Payments for deferred financing fees(7,320)(25,786Proceeds from revolving credit facility332,000Payments on revolving credit facility332,000Payments on borrowings(5,931)(107,915)(2,058,469Purchases of treasury stock(1,043,742)(1,655,547)(176,302Cash used in financing activities(1,027,442)(1,157,609)(416,224Net (decrease) increase in cash and cash equivalents and restricted cash(18,425)(26,375)28,581Cash and cash equivalents and restricted cash, end of year760,602712,583280,836Supplemental disclosures of cash flow information:\$ 698,599\$ 760,602\$ 712,583Supplemental disclosures of cash flow information:\$ 112,825\$ 101,885\$ 112,249 | | | (117.558) | | | | (83.888 |
| Proceeds from employee stock purchase plan $22,231$ $18,173$ $18,085$ Proceeds from borrowings $600,000$ $2,000,000$ Early redemption premium payment $(30,752)$ Payments for deferred financing fees $(7,320)$ $(25,786)$ Proceeds from revolving credit facility $332,000$ Payments on revolving credit facility $(5,000)$ $(475,000)$ Payments on borrowings $(5,931)$ $(107,915)$ $(2,058,469)$ Purchases of treasury stock $(1,043,742)$ $(1,655,547)$ $(176,302)$ Cash used in financing activities $(1,027,442)$ $(1,157,609)$ $(416,224)$ Net (decrease) increase in cash and cash equivalents and restricted cash $(43,578)$ $74,394$ $403,166$ Effects of exchange rates on cash and cash equivalents and restricted cash $(18,425)$ $(26,375)$ $28,581$ Cash and cash equivalents and restricted cash, beginning of year $760,602$ $712,583$ $280,836$ Cash and cash equivalents and restricted cash, end of year $$698,599$ $$760,602$ $$712,583$ Supplemental disclosures of cash flow information: $$cash paid during the year for:$ $$112,825$ $$101,885$ $$112,249$ | | | ()/ | _ | () | _ | () |
| Proceeds from borrowings $ 600,000$ $2,000,000$ Early redemption premium payment $ (30,752)$ Payments for deferred financing fees $ (7,320)$ $(25,786)$ Proceeds from revolving credit facility $ 332,000$ Payments on revolving credit facility $ 332,000$ Payments on borrowings $(5,931)$ $(107,915)$ $(2,058,469)$ Purchases of treasury stock $(1,043,742)$ $(1,655,547)$ $(176,302)$ Cash used in financing activities $(1,027,442)$ $(1,157,609)$ $(416,224)$ Net (decrease) increase in cash and cash equivalents and restricted cash $(43,578)$ $74,394$ $403,166$ Effects of exchange rates on cash and cash equivalents and restricted cash $(18,425)$ $(26,375)$ $28,581$ Cash and cash equivalents and restricted cash $(18,425)$ $(26,375)$ $28,581$ Cash and cash equivalents and restricted cash, beginning of year $760,602$ $712,583$ $280,836$ Cash and cash equivalents and restricted cash, end of year $$698,599$ $$760,602$ $$712,583$ Supplemental disclosures of cash flow information: $$Cash and cash equivalents and restricted cash, end of year$698,599$760,602$712,583Supplemental disclosures of cash flow information:$112,825$101,885$112,249$ | • | | 22.231 | | 18,173 | | 18.085 |
| Early redemption premium payment(30,752Payments for deferred financing fees(7,320)(25,786Proceeds from revolving credit facility332,000Payments on revolving credit facility(5,000)(475,000)Payments on borrowings(5,931)(107,915)(2,058,469)Purchases of treasury stock(1,043,742)(1,655,547)(176,302)Cash used in financing activities(1,027,442)(1,157,609)(416,224)Net (decrease) increase in cash and cash equivalents and restricted cash(18,425)(26,375)28,581Cash and cash equivalents and restricted cash(18,425)(26,375)28,581Cash and cash equivalents and restricted cash(18,425)(26,375)28,0836Cash and cash equivalents and restricted cash $5698,599$ $$760,602$ $$712,583$ 280,836Supplemental disclosures of cash flow information: $$12,825$ $$101,885$ $$112,249$ | | | | | | | |
| Payments for deferred financing fees— $(7,320)$ $(25,786)$ Proceeds from revolving credit facility—— $332,000$ Payments on revolving credit facility—— $332,000$ Payments on borrowings $(5,931)$ $(107,915)$ $(2,058,469)$ Purchases of treasury stock $(1,043,742)$ $(1,655,547)$ $(176,302)$ Cash used in financing activities $(1,027,442)$ $(1,157,609)$ $(416,224)$ Net (decrease) increase in cash and cash equivalents and restricted cash $(18,425)$ $(26,375)$ $28,581$ Cash and cash equivalents and restricted cash, beginning of year $760,602$ $712,583$ $280,836$ Cash and cash equivalents and restricted cash, end of year $$698,599$ $$760,602$ $$712,583$ Supplemental disclosures of cash flow information: $$112,825$ $$101,885$ $$112,249$ | | | _ | | | | |
| Proceeds from revolving credit facility $ 332,000$ Payments on revolving credit facility $ (5,000)$ $(475,000)$ Payments on borrowings $(5,931)$ $(107,915)$ $(2,058,469)$ Purchases of treasury stock $(1,043,742)$ $(1,655,547)$ $(176,302)$ Cash used in financing activities $(1,027,442)$ $(1,157,609)$ $(416,224)$ Net (decrease) increase in cash and cash equivalents and restricted cash $(43,578)$ $74,394$ $403,166$ Effects of exchange rates on cash and cash equivalents and restricted cash $(18,425)$ $(26,375)$ $28,581$ Cash and cash equivalents and restricted cash, beginning of year $760,602$ $712,583$ $280,836$ Cash and cash equivalents and restricted cash, end of year $$698,599$ $$760,602$ $$712,583$ Supplemental disclosures of cash flow information: $$Cash paid during the year for:$ $$112,825$ $$101,885$ $$112,249$ | | | | | (7 320) | | |
| Payments on revolving credit facility $-$ (5,000)(475,000)Payments on borrowings(5,931)(107,915)(2,058,469)Purchases of treasury stock(1,043,742)(1,655,547)(176,302)Cash used in financing activities(1,027,442)(1,157,609)(416,224)Net (decrease) increase in cash and cash equivalents and restricted cash(43,578)74,394403,166Effects of exchange rates on cash and cash equivalents and restricted cash(18,425)(26,375)28,581Cash and cash equivalents and restricted cash, beginning of year760,602712,583280,836Cash and cash equivalents and restricted cash, end of year\$ 698,599\$ 760,602\$ 712,583Supplemental disclosures of cash flow information:\$ 112,825\$ 101,885\$ 112,249 | | | | | (,,,,,,,,,,,,,,,,,,,,,,,,,,,,,,,,,,,,,, | | |
| Payments on borrowings $(5,931)$ $(107,915)$ $(2,058,469)$ Purchases of treasury stock $(1,043,742)$ $(1,655,547)$ $(176,302)$ Cash used in financing activities $(1,027,442)$ $(1,157,609)$ $(416,224)$ Net (decrease) increase in cash and cash equivalents and restricted cash $(43,578)$ $74,394$ $403,166$ Effects of exchange rates on cash and cash equivalents and restricted cash $(18,425)$ $(26,375)$ $28,581$ Cash and cash equivalents and restricted cash, beginning of year $760,602$ $712,583$ $280,836$ Cash and cash equivalents and restricted cash, end of year $$698,599$ $$760,602$ $$712,583$ Supplemental disclosures of cash flow information: $Cash paid during the year for:$ $$112,825$ $$101,885$ $$112,249$ | • • | | | | (5,000) | | |
| Purchases of treasury stock $(1,043,742)$ $(1,655,547)$ $(176,302)$ Cash used in financing activities $(1,027,442)$ $(1,157,609)$ $(416,224)$ Net (decrease) increase in cash and cash equivalents and restricted cash $(43,578)$ $74,394$ $403,166$ Effects of exchange rates on cash and cash equivalents and restricted cash $(18,425)$ $(26,375)$ $28,581$ Cash and cash equivalents and restricted cash, beginning of year $760,602$ $712,583$ $280,836$ Cash and cash equivalents and restricted cash, end of year $$698,599$ $$760,602$ $$712,583$ Supplemental disclosures of cash flow information: Cash paid during the year for: Interest $$112,825$ $$101,885$ $$112,249$ | | | (5,931) | | | | |
| Cash used in financing activities(1,027,442)(1,157,609)(416,224)Net (decrease) increase in cash and cash equivalents and restricted cash(43,578)74,394403,166Effects of exchange rates on cash and cash equivalents and restricted cash(18,425)(26,375)28,581Cash and cash equivalents and restricted cash, beginning of year760,602712,583280,836Cash and cash equivalents and restricted cash, end of year\$ 698,599\$ 760,602\$ 712,583Supplemental disclosures of cash flow information:Cash paid during the year for:112,825\$ 101,885\$ 112,249 | | (1 | | | × / / | | · · · · · |
| Net (decrease) increase in cash and cash equivalents and restricted cash(43,578)74,394403,166Effects of exchange rates on cash and cash equivalents and restricted cash(18,425)(26,375)28,581Cash and cash equivalents and restricted cash, beginning of year760,602712,583280,836Cash and cash equivalents and restricted cash, end of year\$ 698,599\$ 760,602\$ 712,583Supplemental disclosures of cash flow information:Cash paid during the year for:\$ 112,825\$ 101,885\$ 112,249 | | <u> </u> | | _ | | | |
| Effects of exchange rates on cash and cash equivalents and restricted cash(18,425)(26,375)28,581Cash and cash equivalents and restricted cash, beginning of year760,602712,583280,836Cash and cash equivalents and restricted cash, end of year\$ 698,599\$ 760,602\$ 712,583Supplemental disclosures of cash flow information:Cash paid during the year for:112,825\$ 101,885\$ 112,249 | | | | _ | | _ | |
| Cash and cash equivalents and restricted cash, beginning of year $760,602$ $712,583$ $280,836$ Cash and cash equivalents and restricted cash, end of year $$698,599$ $$760,602$ $$712,583$ $$280,836$ Supplemental disclosures of cash flow information: Cash paid during the year for: Interest $$112,825$ $$101,885$ $$112,249$ | | | | | · · | | |
| Cash and cash equivalents and restricted cash, end of year\$ 698,599\$ 760,602\$ 712,583Supplemental disclosures of cash flow information: Cash paid during the year for: Interest\$ 112,825\$ 101,885\$ 112,249 | | | | | | | |
| Supplemental disclosures of cash flow information: Cash paid during the year for: Interest \$ 112,825 \$ 101,885 \$ 112,249 | | \$ | | \$ | , | \$ | · · · · · · |
| Cash paid during the year for: Interest \$ 112,825 \$ 101,885 \$ 112,249 | | | | - | ,,,,,,,, | - | , 12,000 |
| Cash paid during the year for: Interest \$ 112,825 \$ 101,885 \$ 112,249 | Supplemental disclosures of cash flow information: | | | | | | |
| Interest \$ 112,825 \$ 101,885 \$ 112,249 | | | | | | | |
| | | \$ | 112,825 | \$ | 101,885 | \$ | 112,249 |
| | Income taxes, net of refunds received | | 174,802 | | 253,379 | | 33,921 |

GARTNER, INC. AND SUBSIDIARIES NOTES TO CONSOLIDATED FINANCIAL STATEMENTS

Note 1 — Business and Significant Accounting Policies

Business. Gartner, Inc. (NYSE: IT) delivers actionable, objective insight to executives and their teams. Our expert guidance and tools enable faster, smarter decisions and stronger performance on an organization's mission critical priorities.

We are a trusted advisor and an objective resource for more than 15,000 enterprises in approximately 90 countries and territories — across all major functions, in every industry and enterprise size.

Segments. Gartner delivers its products and services globally through three business segments: Research, Conferences and Consulting. Note 9 — Revenue and Related Matters and Note 16 — Segment Information describe the products and services offered by each of our segments and provide additional financial information for those segments.

Basis of presentation. The accompanying Consolidated Financial Statements have been prepared in accordance with generally accepted accounting principles in the United States of America ("U.S. GAAP"), as defined in the Financial Accounting Standards Board ("FASB") Accounting Standards Codification ("ASC"), for financial information and with the applicable instructions of U.S. Securities and Exchange Commission ("SEC") Regulation S-X.

The fiscal year of Gartner is the twelve-month period from January 1 through December 31. All references to 2022, 2021 and 2020 herein refer to the fiscal year unless otherwise indicated. When used in these notes, the terms "Gartner," the "Company," "we," "us" or "our" refer to Gartner, Inc. and its consolidated subsidiaries.

Principles of consolidation. The accompanying Consolidated Financial Statements include the accounts of the Company and its wholly-owned subsidiaries. All significant intercompany transactions and balances have been eliminated.

Use of estimates. The preparation of the accompanying Consolidated Financial Statements requires management to make estimates and assumptions about future events. These estimates and the underlying assumptions affect the amounts of assets and liabilities reported, disclosures about contingent assets and liabilities, and reported amounts of revenues and expenses. Such estimates include the valuation of fees receivable, goodwill, intangible assets and other long-lived assets, as well as tax accruals and other liabilities. In addition, estimates are used in revenue recognition, income tax expense or benefit, performance-based compensation charges, depreciation and amortization. Management believes its use of estimates in the accompanying Consolidated Financial Statements to be reasonable.

Management continually evaluates and revises its estimates using historical experience and other factors, including the general economic environment and actions it may take in the future. Management adjusts these estimates when facts and circumstances dictate. However, these estimates may involve significant uncertainties and judgments and cannot be determined with precision. In addition, these estimates are based on management's best judgment at a point in time. As a result, differences between our estimates and actual results could be material and would be reflected in the Company's Consolidated Financial Statements in future periods.

Business acquisitions. The Company accounts for business acquisitions in accordance with the acquisition method of accounting as prescribed by FASB ASC Topic 805, *Business Combinations.* The acquisition method of accounting requires the Company to record the assets acquired and liabilities assumed based on their estimated fair values as of the acquisition date, with certain exceptions. Any excess of the consideration transferred over the estimated fair value of the net assets acquired, including identifiable intangible assets, is recorded as goodwill. Under the acquisition method, the operating results of acquired companies are included in the Company's Consolidated Financial Statements beginning on the date of acquisition. The Company completed business acquisitions in both 2022 and 2021. Note 2 — Acquisitions and Divestiture provides additional information regarding those business acquisitions.

The determination of the fair values of intangible and other assets acquired in an acquisition requires management judgment and the consideration of a number of factors, including the historical financial performance of acquired businesses and their projected future performance, and estimates surrounding customer turnover, as well as assumptions regarding the level of competition and the costs necessary to reproduce certain assets. Establishing the useful lives of intangible assets also requires management judgment and the evaluation of a number of factors, including the expected use of an asset, historical client retention rates, consumer awareness and trade name history, as well as any contractual provisions that could limit or extend an asset's useful life. Charges that are directly related to the Company's acquisitions and divestitures are expensed as incurred and classified as Acquisition and integration charges in the Consolidated Statements of Operations. Note 2 — Acquisitions and Divestiture provides additional information regarding the Company's Acquisition and integration charges.

Revenue recognition. The Company's revenue by significant source is accounted for as follows:

- Research revenues are mainly derived from subscription contracts for research products. The related revenues are deferred and recognized ratably over the applicable contract term. Fees derived from assisting organizations in selecting the right business software for their needs are recognized when the leads are provided to vendors.
- Conferences revenues are deferred and recognized upon the completion of the related conference or meeting.
- Consulting revenues are principally generated from fixed fee or time and materials engagements. Revenues from fixed fee
 contracts are recognized as the Company works to satisfy its performance obligations. Revenues from time and materials
 engagements are recognized as work is delivered and/or services are provided. Revenues related to contract optimization
 engagements are contingent in nature and are only recognized upon satisfaction of all conditions related to their payment.

The majority of the Company's Research contracts are billable upon signing, absent special terms granted on a limited basis from time to time. Research contracts are generally non-cancelable and non-refundable, except for government contracts that may have cancellation or fiscal funding clauses. It is the Company's policy to record the amount of a subscription contract that is billable as a fee receivable at the time the contract is signed with a corresponding amount as deferred revenue because the contract represents a legally enforceable claim.

Note 9 — Revenue and Related Matters provides additional information regarding the Company's business and revenues.

Allowance for losses. The Company estimates uncollectible amounts on its fees receivable using a historical loss rate method.

Cost of services and product development ("COS"). COS expense includes the direct costs incurred in the creation and delivery of the Company's products and services. These costs primarily relate to personnel.

Selling, general and administrative ("SG&A"). SG&A expense includes direct and indirect selling costs, general and administrative costs, facility costs and bad debt expense.

Commission expense. The Company records deferred commissions upon signing a customer contract and amortizes the deferred amount over a period that aligns with the transfer to the customer of the services to which the commissions relate. Note 9 — Revenue and Related Matters provides additional information regarding deferred commissions and the amortization of such costs.

Stock-based compensation expense. The Company accounts for stock-based compensation awards in accordance with FASB ASC Topics 505 and 718 and SEC Staff Accounting Bulletins No. 107 and No. 110. Stock-based compensation expense for equity awards is based on the fair value of the award on the date of grant. The Company recognizes stock-based compensation expense over the period that the related service is performed, which is generally the same as the vesting period of the underlying award. Forfeitures are recognized as they occur. A change in any of the terms or conditions of stock-based compensation awards is accounted for as a modification of the award. Incremental compensation cost is measured as the excess, if any, of the fair value of the modified award over the fair value of the original award immediately before its terms are modified, measured based on the fair value of the awards at the modification date. For vested awards, the Company recognizes any incremental compensation expense at the modification date or ratably over the requisite remaining service period, as appropriate. If the fair value of the modified award is lower than the fair value of the original award immediately before modification, the minimum compensation cost the Company recognizes is the cost of the original award. Note 10 — Stock-Based Compensation provides additional information regarding the Company's stock-based compensation activity.

Income taxes. The Company uses the asset and liability method of accounting for income taxes. The Company estimates its income taxes in each of the jurisdictions where it operates. This process involves estimating the Company's current tax expense or benefit together with assessing temporary differences resulting from differing treatment of items for tax and accounting purposes. These differences result in deferred tax assets and liabilities, which are included in the Consolidated Balance Sheets. When assessing the realizability of deferred tax assets, the Company considers if it is more likely than not that some or all of the deferred tax assets will not be realized. In making this assessment, the Company considers the availability of loss carryforwards, projected reversals of deferred tax liabilities, projected future taxable income, and ongoing prudent and feasible

tax planning strategies. The Company recognizes the tax benefit from an uncertain tax position only if it is more likely than not that the tax position will be sustained based on the technical merits of the position. Recognized tax positions are measured at the largest amount of benefit with greater than a 50% likelihood of being realized. The Company uses estimates in determining the amount of unrecognized tax benefits associated with uncertain tax positions. Significant judgment is required in evaluating tax law and measuring the benefits likely to be realized. Uncertain tax positions are periodically re-evaluated and adjusted as more information about their ultimate realization becomes available. Note 12 — Income Taxes provides additional information regarding the Company's income taxes.

Cash and cash equivalents and restricted cash. Cash and cash equivalents includes cash and all highly liquid investments with original maturities of three months or less, which are considered to be cash equivalents. The carrying value of cash equivalents approximates fair value due to the short-term maturity of such instruments. Investments with maturities of more than three months are classified as marketable securities. Interest earned is recorded in Interest income in the Consolidated Statements of Operations.

U.S. GAAP requires that amounts generally described as restricted cash and restricted cash equivalents be presented with cash and cash equivalents when reconciling the beginning-of-period and end-of-period total amounts presented on an entity's statement of cash flows. Below is a table presenting the beginning-of-period and end-of-period cash amounts from the Company's Consolidated Balance Sheets and the total cash amounts presented in the Consolidated Statements of Cash Flows (in thousands).

| | December 31, | | | | | | | | |
|---|--------------|-----------|-----------|-----------|--|--|--|--|--|
| | 2022 | 2021 | 2020 | 2019 | | | | | |
| Cash and cash equivalents | \$697,999 | \$756,493 | \$712,583 | \$280,836 | | | | | |
| Restricted cash classified in (1): | | | | | | | | | |
| Prepaid expenses and other current assets | | 4,109 | — | | | | | | |
| Other assets | 600 | | | | | | | | |
| Cash and cash equivalents and restricted cash per the Consolidated Statements of Cash Flows | \$698,599 | \$760,602 | \$712,583 | \$280,836 | | | | | |

 Restricted cash consists of escrow accounts established in connection with certain of the Company's business acquisitions. Generally, such cash is restricted to use due to provisions contained in the underlying stock or asset purchase agreement. The Company will disburse the restricted cash to the sellers of the businesses upon satisfaction of any contingencies described in such agreements (e.g., potential indemnification claims, etc.).

Leases. ASC 842 requires accounting for leases under a right-of-use model whereby a lessee must record a right-of-use asset and a related lease liability on its balance sheet for most of its leases. Under ASC 842, leases are classified as either operating or finance arrangements, with such classification affecting the pattern of expense recognition in an entity's income statement. For operating leases, ASC 842 requires recognition in an entity's income statement of a single lease cost, calculated so that the cost of the lease is allocated over the lease term, generally on a straight-line basis. During the years ended December 31, 2022 and 2021, as a result and in consideration of the changing nature of the Company's use of office space for its workforce and the transitioning to a virtual-first hybrid, remote-work environment, the Company evaluated its existing real estate lease portfolio. As a result of the evaluation, the Company recognized impairment losses of \$54.0 million and \$49.5 million during the years ended December 31, 2022 and 2021, respectively. Note 7 — Leases provides additional information regarding the Company's leases.

Property, equipment and leasehold improvements. Equipment, leasehold improvements and other fixed assets owned by the Company are recorded at cost less accumulated depreciation and amortization. Fixed assets, other than leasehold improvements, are depreciated using the straight-line method over the estimated useful life of the underlying asset. Leasehold improvements are amortized using the straight-line method over the shorter of the estimated useful life of the improvement or the remaining term of the related lease. Depreciation and amortization expense for fixed assets was \$93.4 million, \$102.8 million and \$93.9 million in 2022, 2021 and 2020, respectively. Property, equipment and leasehold improvements, net are presented in the table below (in thousands).

| | Useful Life | Decem | 31, | |
|---|-------------|---------------|-----|-----------|
| Category | (Years) | 2022 | | 2021 |
| Computer equipment and software | 2 - 7 | \$ 258,843 | \$ | 304,386 |
| Furniture and equipment | 3 - 8 | 89,559 | | 97,050 |
| Leasehold improvements | 2 - 15 | 220,509 | | 253,451 |
| Total cost | | 568,911 | | 654,887 |
| Less — accumulated depreciation and amortization | | (304,330) | | (381,325) |
| Property, equipment and leasehold improvements, net | | \$ 264,581 | \$ | 273,562 |

The Company incurs costs to develop internal-use software used in its operations. Certain of those costs that meet the criteria in FASB ASC Topic 350, *Intangibles - Goodwill and Other* are capitalized and amortized over future periods. Net capitalized internal-use software development costs were \$84.0 million and \$65.5 million at December 31, 2022 and 2021, respectively, and are included in Computer equipment and software in the table above. Amortization expense for capitalized internal-use software development costs, which is included with Depreciation in the Consolidated Statements of Operations, totaled \$39.6 million, \$34.6 million and \$28.9 million in 2022, 2021 and 2020, respectively.

Goodwill. Goodwill represents the excess of the purchase price of acquired businesses over the estimated fair values of the tangible and identifiable intangible net assets acquired. Evaluations of the recoverability of goodwill are performed in accordance with FASB ASC Topic 350, which requires an annual assessment of potential goodwill impairment at the reporting unit level and whenever events or changes in circumstances indicate that the carrying value of goodwill may not be recoverable.

When performing the annual assessment of the recoverability of goodwill, the Company initially performs a qualitative analysis evaluating whether any events or circumstances occurred or exist that provide evidence that it is more likely than not that the fair value of any of the Company's reporting units is less than the related carrying amount. If the Company does not believe that it is more likely than not that the fair value of any of the Company's reporting units is less than the related carrying units is less than the related carrying amount. If the Company does not believe that it is more likely than not that the fair value of any of the Company's reporting units is less than the related carrying amount, then no quantitative impairment test is performed. However, if the results of the qualitative assessment indicate that it is more likely than not that the fair value of a reporting unit is less than its respective carrying amount, then the Company performs a quantitative impairment test. Evaluating the recoverability of goodwill requires judgments and assumptions regarding future trends and events. As a result, both the precision and reliability of management estimates are subject to uncertainty.

The Company's most recent annual impairment test of goodwill was a qualitative analysis conducted during the quarter ended September 30, 2022 that indicated no impairment. Subsequent to completing the 2022 annual impairment test, no events or changes in circumstances were noted that required an interim goodwill impairment test. Note 3 — Goodwill and Intangible Assets provides additional information regarding the Company's goodwill.

Finite-lived intangible assets. The Company has finite-lived intangible assets that are amortized using the straight-line method over the expected useful life of the underlying asset. Note 3 — Goodwill and Intangible Assets provides additional information regarding the Company's finite-lived intangible assets.

Impairment of long-lived assets. The Company's long-lived assets primarily consist of intangible assets other than goodwill, right-of-use assets and property, equipment and leasehold improvements. The Company reviews its long-lived asset groups for impairment whenever events or changes in circumstances indicate that the carrying amount of an asset or an asset group may not be recoverable. Such evaluation may be based on a number of factors, including current and projected operating results and cash flows, and changes in management's strategic direction as well as external economic and market factors. The Company evaluates the recoverability of assets and asset groups by determining whether their carrying values can be recovered through undiscounted future operating cash flows. If events or circumstances indicate that the carrying values might not be recoverable based on undiscounted future operating cash flows, an impairment loss may be recognized. The amount of impairment is measured based on the difference between the projected discounted future operating cash flows, using a discount rate reflecting the Company's average cost of funds, and the carrying value of the asset group.

Debt. The Company presents amounts borrowed in the Consolidated Balance Sheets, net of deferred financing fees. Interest accrued on amounts borrowed is recorded as Interest expense in the Consolidated Statements of Operations. Note 6 — Debt provides additional information regarding the Company's debt arrangements.

Foreign currency exposure. The functional currency of the Company's foreign subsidiaries is typically the local currency. All assets and liabilities of foreign subsidiaries are translated into U.S. dollars at exchange rates in effect at the balance sheet date. Income and expense items are translated at average exchange rates throughout the year. The resulting translation adjustments are recorded as foreign currency translation adjustments, a component of Accumulated other comprehensive loss, net within Stockholders' Equity on the Consolidated Balance Sheets.

Currency transaction gains or losses arising from transactions denominated in currencies other than the functional currency of a subsidiary are recognized in results of operations as part of Other income (expense), net in the Consolidated Statements of Operations. The Company had net currency transaction gains (losses) of \$25.6 million, \$(3.7) million and \$12.5 million in 2022, 2021 and 2020, respectively. The Company enters into foreign currency forward exchange contracts to mitigate the effects of adverse fluctuations in foreign currency exchange rates on certain transactions. Those contracts generally have short durations and are recorded at fair value with both realized and unrealized gains and losses recorded in Other income (expense), net. The net loss from foreign currency forward exchange contracts was \$31.9 million, \$1.4 million and \$14.1 million in 2022, 2021 and 2020, respectively. Note 13 — Derivatives and Hedging provides additional information regarding the Company's foreign currency forward exchange contracts.

Fair value disclosures. The Company has a limited number of assets and liabilities that are adjusted to fair value at each balance sheet date. The Company's required fair value disclosures are provided at Note 14 — Fair Value Disclosures.

Concentrations of credit risk. Assets that may subject the Company to concentration of credit risk consist primarily of short-term, highly liquid investments classified as cash equivalents, fees receivable, contract assets, interest rate swaps and a pension reinsurance asset. The majority of the Company's cash equivalent investments and its interest rate swap contracts are with investment grade commercial banks. Fees receivable and contract asset balances deemed to be collectible from customers have limited concentration of credit risk due to the Company's diverse customer base and geographic dispersion. The Company's pension reinsurance asset (see Note 15 — Employee Benefits) is maintained with a large international insurance company that was rated investment grade as of December 31, 2022 and 2021.

Stock repurchase programs. The Company records the cost to repurchase shares of its own common stock as treasury stock. Shares repurchased by the Company are added to treasury shares and are not retired. Note 8 — Stockholders' Equity provides additional information regarding the Company's common stock repurchase activity.

Gain on event cancellation insurance claims. During the year ended December 31, 2021, the Company received \$166.9 million of proceeds related to 2020 event cancellation insurance claims, and recorded a pre-tax gain of \$152.3 million. The Company does not record any gain on insurance claims in excess of expenses incurred until the receipt of the insurance proceeds is deemed to be realizable.

Adoption of new accounting standards. The Company adopted the accounting standard described below during 2022.

Business Combinations — In October 2021, the FASB issued ASU No. 2021-08, *Business Combinations, Accounting for Contract Assets and Contract Liabilities from Contracts with Customers* ("ASU No. 2021-08"). ASU No. 2021-08 provides guidance for a business combination on how to recognize and measure contract assets and contract liabilities from *Contracts with apply the provisions of ASC Topic 606, Revenue from Contracts with Customers*. Specifically, the proposed amendments would require that an entity (acquirer) recognize and measure contract assets and contract liabilities acquired in a business combination in accordance with ASC Topic 606. Generally, this would result in an acquirer recognizing and measuring the acquired contract assets and contract liabilities consistent with how they were recognized and measured in the acquiree's financial statements (if the acquiree prepared financial statements in accordance with U.S. GAAP). The rule will be effective for public entities on January 1, 2023, with early adoption permitted. Gartner elected to adopt ASU No. 2021-08 effective January 1, 2022. ASU No. 2021-08 will not impact acquired contract assets or liabilities from business combinations occurring prior to January 1, 2022, and the impact in future periods will depend on the contract assets and contract liabilities acquired in future business combinations.

Government Assistance — In November 2021, the FASB issued ASU No. 2021-10, *Government Assistance (Topic 832)*, *Disclosures by Business Entities about Government Assistance* ("ASU No. 2021-10"). ASU No, 2021-10 requires business entities to annually disclose information about certain government assistance they receive. The rule will be effective for public entities for annual periods beginning after December 15, 2021. The Company adopted ASU No. 2021-10 in 2022 and the adoption did not have a material impact on the Company's financial statement disclosures.

Accounting standard issued but not yet adopted. The FASB has issued an accounting standard that has not yet become effective as of December 31, 2022 and may impact the Company's Consolidated Financial Statements or related disclosures in future periods. The standard and its potential impact are discussed below.

Reference Rate Reform — In March 2020, the FASB issued ASU No. 2020-04, *Reference Rate Reform*—*Facilitation of the Effects of Reference Rate Reform on Financial Reporting* ("ASU No. 2020-04"). ASU No. 2020-04 provides that an entity can elect not to apply certain required modification accounting in U.S. GAAP to contracts where all changes to the critical terms relate to reference rate reform (e.g., the expected discontinuance of LIBOR and the transition to an alternative reference interest rate, etc.). In addition, the rule provides optional expedients and exceptions that enable entities to continue to apply hedge accounting for hedging relationships where one or more of the critical terms change due to reference rate reform. The rule became effective for all entities as of March 12, 2020 and will generally no longer be available to apply after December 31, 2022. ASU No. 2022-06, which was issued in December 2022, extended the deadline to December 31, 2024. The Company is currently evaluating the potential impact of ASU No. 2020-04, as amended by ASU No. 2022-06, on its Consolidated Financial Statements, including the rule's potential impact on any debt modifications or other contractual changes in the future that may result from reference rate reform. However, the Company does not expect the adoption of ASU 2020-04, as amended by ASU No. 2022-06, to have a material impact on the Company's Consolidated Financial Statements.

Note 2 — Acquisitions and Divestiture

Acquisitions

Year Ended December 31, 2022

In October 2022, the Company acquired 100% of the outstanding capital stock of UpCity, Inc. ("UpCity"), a privately-held company based in Chicago, Illinois, for an aggregate purchase price of \$6.4 million. UpCity's online marketplace helps small businesses by connecting them to ratings and reviews of more than 50,000 B2B service providers.

Year Ended December 31, 2021

In June 2021, the Company acquired 100% of the outstanding capital stock of Pulse Q&A Inc. ("Pulse"), a privately-held company based in San Francisco, California, for an aggregate purchase price of \$29.9 million. Pulse is a technology-enabled community platform.

During 2021, the Company paid \$22.9 million in cash for Pulse after considering the cash acquired with the business, amounts held in escrow and certain other purchase price adjustments. During the year ended December 31, 2022, the Company paid \$4.1 million of deferred consideration held in escrow. In addition to the purchase price, the Company may also be required to pay up to \$4.5 million in cash based on the continuing employment of certain key employees. Such amounts are recognized as compensation expense over three years post-acquisition and reported in Acquisition and integration charges in the Consolidated Statements of Operations.

The Company recorded \$31.0 million of goodwill and finite-lived intangible assets and \$1.1 million of liabilities on a net basis for the Pulse acquisition.

Pending Divestiture

In November 2022, the Company entered into a definitive agreement to sell its TalentNeuron business. As of December 31, 2022, the assets and liabilities of TalentNeuron were considered held for sale, resulting in \$49.0 million of assets held for sale and \$30.8 million of liabilities held for sale on the Consolidated Balance Sheet. The majority of the held for sale assets were goodwill, intangible assets, net and accounts receivable, with carrying amounts of \$16.0 million, \$9.5 million and \$15.9 million, respectively, while the majority of the held for sale liabilities was deferred revenues, with a carrying amount of \$27.1 million. TalentNeuron is included in the Company's Research segment.

On February 2, 2023, the Company completed the sale of TalentNeuron for approximately \$164.0 million, prior to final working capital adjustments.

Acquisition and Integration Charges

The Company recognized \$9.1 million, \$6.1 million and \$6.3 million of Acquisition and integration charges during 2022, 2021 and 2020, respectively. Acquisition and integration charges reflect additional costs and expenses resulting from the Company's acquisitions and divestitures and include, among other items, professional fees, severance and stock-based compensation charges.

During 2021, the Company received \$2.3 million cash proceeds from deferred consideration related to a 2018 divestiture.

Note 3 — Goodwill and Intangible Assets

Goodwill. The table below presents changes to the carrying amount of goodwill by segment during the two-year period ended December 31, 2022 (in thousands).

| | Research | | Conferences Consulting | | Total | |
|-------------------------------------|--------------|----|------------------------|----|-----------|-----------------|
| Balance at December 31, 2020 (1) | \$ 2,664,732 | \$ | 184,091 | \$ | 96,724 | \$ 2,945,547 |
| Additions due to an acquisition (2) | 11,486 | | — | | _ | 11,486 |
| Foreign currency translation impact | (5,284) | | (70) | | (362) | (5,716) |
| Balance at December 31, 2021 (1) | 2,670,934 | | 184,021 | | 96,362 | 2,951,317 |
| Additions due to an acquisition (2) | 4,617 | | — | | — | 4,617 |
| Reclassified as held-for-sale (3) | (16,000) | | | | — | (16,000) |
| Foreign currency translation impact | (8,358) | | (70) | | (1,295) | (9,723) |
| Balance at December 31, 2022 (1) | \$ 2,651,193 | \$ | 183,951 | \$ | 95,067 | \$ 2,930,211 |

(1) The Company does not have any accumulated goodwill impairment losses.

- (2) The additions were due to the acquisition of Pulse in June 2021 and UpCity in October 2022 See Note 2 Acquisitions and Divestiture for additional information.
- (3) Represents amounts reclassified to Assets Held for Sale due to the pending divestiture of the Company's TalentNeuron business. See Note 2 Acquisitions and Divestiture for additional information. The amount of goodwill allocated to the pending divestiture was determined using a relative fair value approach.

Finite-lived intangible assets. Changes in finite-lived intangible assets during the two-year period ended December 31, 2022 are presented in the tables below (in thousands).

| December 31, 2022 | Customer Relationships | Technology- related | Other | Total |
|-------------------------------------|---------------------------|------------------------|----------|--------------|
| Gross cost at December 31, 2021 | 1,096,358 | 61,216 | 10,436 | \$ 1,168,010 |
| Reclassified as held-for-sale (2) | | (49,487) | — | (49,487) |
| Foreign currency translation impact | (35,817) | (529) | | (36,346) |
| Gross cost | 1,060,541 | 11,200 | 10,436 | 1,082,177 |
| Accumulated amortization (3) | (486,260) | (5,600) | (5,603) | (497,463) |
| Balance at December 31, 2022 | \$ 574,281 | \$ 5,600 | \$ 4,833 | \$ 584,714 |

| December 31, 2021 | Customer elationships | T | echnology- related | _0 | ontent | Other | Total |
|-------------------------------------|--------------------------|----|-----------------------|----|---------|--------------|-----------------|
| Gross cost at December 31, 2020 | \$ 1,154,210 | \$ | 110,597 | \$ | 3,965 | \$ 10,614 | \$ 1,279,386 |
| Additions due to an acquisition (1) | 7,980 | | 11,200 | | | 320 | 19,500 |
| Intangible assets fully amortized | (61,422) | | (60,685) | | (3,965) | (498) | (126,570) |
| Foreign currency translation impact | (4,410) | | 104 | | | | (4,306) |
| Gross cost | 1,096,358 | | 61,216 | | | 10,436 | 1,168,010 |
| Accumulated amortization (3) | (413,266) | | (35,727) | | | (4,599) | (453,592) |
| Balance at December 31, 2021 | \$ 683,092 | \$ | 25,489 | \$ | | \$ 5,837 | \$ 714,418 |

(1) The additions were due to the acquisition of Pulse in June 2021. See Note 2 — Acquisitions and Divestiture for additional information.

- (2) Represents amounts reclassified to Assets Held for Sale due to the pending divestiture of the Company's TalentNeuron business. See Note 2 Acquisitions and Divestiture for additional information.
- (3) Finite-lived intangible assets are amortized using the straight-line method over the following periods: Customer relationships—6 to 13 years; Technology-related—3 to 7 years; and Other —4 to 11 years.

Amortization expense related to finite-lived intangible assets was \$98.5 million, \$109.6 million and \$125.1 million in 2022, 2021 and 2020, respectively. The estimated future amortization expense by year for finite-lived intangible assets is presented in the table below (in thousands).

| 2023 | \$ 90,7 |
|---------------------|----------|
| 2024 | 88,8 |
| 2025 | 80,1 |
| 2026 | 77,5 |
| 2027 | 76,9 |
| 2028 and thereafter | 170,4 |
| | \$ 584,7 |

Note 4 — Other Assets

The Company's other assets are summarized in the table below (in thousands).

| | Decem | ber 31, | | | |
|---------------------------------|---------------|---------|---------|--|--|
| | 2022 | | 2021 | | |
| Benefit plan-related assets | \$ 99,527 | \$ | 113,553 | | |
| Non-current deferred tax assets | 138,318 | | 140,004 | | |
| Other | 59,686 | | 55,132 | | |
| Total other assets | \$ 297,531 | \$ | 308,689 | | |

Note 5 — Accounts Payable and Accrued and Other Liabilities

The Company's Accounts payable and accrued liabilities are summarized in the table below (in thousands).

| | Decer | December 31, | | | |
|--|--------------|--------------|--|--|--|
| | 2022 | 2021 | | | |
| Accounts payable | \$ 83,225 | \$ 49,277 | | | |
| Payroll and employee benefits payable | 221,242 | 233,704 | | | |
| Bonus payable | 254,675 | 243,459 | | | |
| Commissions payable | 168,042 | 201,397 | | | |
| Income tax payable | 76,383 | 18,717 | | | |
| VAT payable | 43,187 | 48,834 | | | |
| Current portion of operating lease liabilities | 99,717 | 89,754 | | | |
| Other accrued liabilities | 168,727 | 249,672 | | | |
| Total accounts payable and accrued liabilities | \$ 1,115,198 | \$ 1,134,814 | | | |
| | | | | | |

The Company's Other liabilities are summarized in the table below (in thousands).

| | December 31, | | | |
|--------------------------------------|--------------|---------|----|---------|
| | | 2022 | | 2021 |
| Non-current deferred revenues | \$ | 39,115 | \$ | 48,176 |
| Long-term taxes payable | | 92,812 | | 76,806 |
| Benefit plan-related liabilities | | 124,378 | | 139,097 |
| Non-current deferred tax liabilities | | 139,531 | | 181,789 |
| Other | | 27,628 | | 66,019 |
| Total other liabilities | \$ | 423,464 | \$ | 511,887 |

Note 6 — Debt

The Company's total outstanding borrowings are summarized in the table below (in thousands).

| | December 31, | | | | |
|--|--------------|-----------|----|-----------|--|
| Description | 2022 20 | | | | |
| 2020 Credit Agreement - Term loan facility (1) | \$ | 282,200 | \$ | 287,600 | |
| 2020 Credit Agreement - Revolving credit facility (1), (2) | | | | | |
| Senior Notes due 2028 ("2028 Notes") (3) | | 800,000 | | 800,000 | |
| Senior Notes due 2029 ("2029 Notes") (4) | | 600,000 | | 600,000 | |
| Senior Notes due 2030 ("2030 Notes") (5) | | 800,000 | | 800,000 | |
| Other (6) | | 5,000 | | 5,531 | |
| Principal amount outstanding (7) | | 2,487,200 | | 2,493,131 | |
| Less: deferred financing fees (8) | | (25,793) | | (30,367) | |
| Net balance sheet carrying amount | \$ | 2,461,407 | \$ | 2,462,764 | |

(1) The contractual annualized interest rate as of December 31, 2022 on the 2020 Credit Agreement Term loan facility and the Revolving credit facility was 5.81%, which consisted of a floating Eurodollar base rate of 4.438% plus a margin of 1.375%. However, the Company has interest rate swap contracts that effectively convert the floating Eurodollar base rates on outstanding amounts to a fixed base rate.

- (2) The Company had approximately \$1.0 billion of available borrowing capacity on the 2020 Credit Agreement revolver (not including the expansion feature) as of December 31, 2022.
- (3) Consists of \$800.0 million principal amount of 2028 Notes outstanding. The 2028 Notes bear interest at a fixed rate of 4.50% and mature on July 1, 2028.
- (4) Consists of \$600.0 million principal amount of 2029 Notes outstanding. The 2029 Notes bear interest at a fixed rate of 3.625% and mature on June 15, 2029.
- (5) Consists of \$800.0 million principal amount of 2030 Notes outstanding. The 2030 Notes bear interest at a fixed rate of 3.75% and mature on October 1, 2030.
- (6) Consists of two State of Connecticut economic development loans. One of the loans originated in 2012, has a 10-year maturity and bears interest at a fixed rate of 3.00%. This loan had an outstanding balance of \$0.5 million as of December 31, 2021 and matured as of December 31, 2022. The second loan, originated in 2019, has a 10-year maturity, bears interest at a fixed rate of 1.75% and may be repaid at any time by the Company without penalty.
- (7) The weighted average annual effective rate on the Company's outstanding debt for 2022, including the effects of its interest rate swaps discussed below, was 4.73%.
- (8) Deferred financing fees are being amortized to Interest expense over the term of the related debt obligation.

2029 Notes

On June 18, 2021, the Company issued \$600.0 million aggregate principal amount of 3.625% Senior Notes due 2029. The 2029 Notes were issued pursuant to an indenture, dated as of June 18, 2021 (the "2029 Note Indenture"), among the Company, the guarantors party thereto and U.S. Bank National Association, as trustee.

The 2029 Notes were issued at an issue price of 100.0% and bear interest at a rate of 3.625% per annum. Interest on the 2029 Notes is payable on June 15 and December 15 of each year, beginning on December 15, 2021. The 2029 Notes will mature on June 15, 2029. The Company may redeem some or all of the 2029 Notes at any time on or after June 15, 2024 for cash at the

redemption prices set forth in the 2029 Notes Indenture, plus accrued and unpaid interest to, but excluding, the redemption date. Prior to June 15, 2024, the Company may redeem up to 40% of the aggregate principal amount of the 2029 Notes in connection with certain equity offerings, or some or all of the 2029 Notes with a "make-whole" premium, in each case subject to the terms set forth in the 2029 Note Indenture.

2030 Notes

On September 28, 2020, the Company issued \$800.0 million aggregate principal amount of 3.75% Senior Notes due 2030. The 2030 Notes were issued pursuant to an indenture, dated as of September 28, 2020 (the "2030 Note Indenture"), among the Company, the guarantors party thereto and U.S. Bank National Association, as trustee.

The 2030 Notes were issued at an issue price of 100.0% and bear interest at a rate of 3.75% per annum. Interest on the 2030 Notes is payable on April 1 and October 1 of each year, beginning on April 1, 2021. The 2030 Notes will mature on October 1, 2030.

The Company may redeem some or all of the 2030 Notes at any time on or after October 1, 2025 for cash at the redemption prices set forth in the 2030 Note Indenture, plus accrued and unpaid interest to, but excluding, the redemption date. Prior to October 1, 2025, the Company may redeem up to 40% of the aggregate principal amount of the 2030 Notes in connection with certain equity offerings, or some or all of the 2030 Notes with a "make-whole" premium, in each case subject to the terms set forth in the 2030 Note Indenture.

2028 Notes

On June 22, 2020, the Company issued \$800.0 million aggregate principal amount of 4.50% Senior Notes due 2028. The 2028 Notes were issued pursuant to an indenture, dated as of June 22, 2020 (the "2028 Note Indenture"), among the Company, the guarantors party thereto and U.S. Bank National Association, as trustee.

The 2028 Notes were issued at an issue price of 100.0% and bear interest at a rate of 4.50% per annum. Interest on the 2028 Notes is payable on January 1 and July 1 of each year, beginning on January 1, 2021. The 2028 Notes will mature on July 1, 2028.

The Company may redeem some or all of the 2028 Notes at any time on or after July 1, 2023 for cash at the redemption prices set forth in the 2028 Note Indenture, plus accrued and unpaid interest to, but excluding, the redemption date. Prior to July 1, 2023, the Company may redeem up to 40% of the aggregate principal amount of the 2028 Notes in connection with certain equity offerings, or some or all of the 2028 Notes with a "make-whole" premium, in each case subject to the terms set forth in the 2028 Note Indenture.

2020 Credit Agreement

The Company has a credit facility that currently provides for a \$400.0 million Term loan facility and a \$1.0 billion Revolving credit facility (the "2020 Credit Agreement"). The 2020 Credit Agreement contains certain customary restrictive loan covenants, including, among others, financial covenants that apply a maximum consolidated leverage ratio and a minimum consolidated interest expense coverage ratio. The Company was in compliance with all financial covenants as of December 31, 2022.

The Term loan is being repaid in consecutive quarterly installments that commenced on December 31, 2020, plus a final payment to be made on September 28, 2025. The Company used a portion of the net proceeds from the issuance of the 2029 Notes to repay \$100.0 million of the outstanding borrowings under the term loan facility in June 2021. The Revolving credit facility may be borrowed, repaid and re-borrowed through September 28, 2025, at which all then-outstanding amounts must be repaid.

Interest Rate Swaps

As of December 31, 2022, the Company had one fixed-for-floating interest rate swap contract with a total notional value of \$350.0 million that matures in 2025. The Company pays a base fixed rate of 3.04% and in return receives a floating Eurodollar base rate on 30-day notional borrowings. In June 2022, the Company terminated a fixed-for-floating interest rate swap contract with a notional value of \$350.0 million, and received proceeds of \$0.5 million. The Company had two other fixed-for-floating interest rate swap contracts with a total notional value of \$700.0 million that matured during the three months ended March 31, 2022.

Effective June 30, 2020, the Company de-designated all of its interest rate swaps and discontinued hedge accounting. Accordingly, subsequent changes to the fair value of the interest rate swaps are recorded in Other income (expense), net. The amounts previously recorded in Accumulated other comprehensive loss are amortized into Interest expense over the terms of the hedged forecasted interest payments. As of December 31, 2022, \$52.3 million is remaining in Accumulated other comprehensive loss, net. The interest rate swaps had unrealized fair values of \$10.3 million and negative unrealized fair values (liabilities) of \$53.7 million as of December 31, 2022 and December 31, 2021, respectively, of which \$39.2 million and \$56.3 million were recorded in Accumulated other comprehensive loss, net of tax effect, as of December 31, 2022 and December 31, 2021, respectively. See Note 14 — Fair Value Disclosures for the determination of the fair values of Company's interest rate swaps.

Note 7 — Leases

The Company's leasing activities are primarily for facilities under cancelable and non-cancelable lease agreements expiring during 2023 and through 2038. These facilities support the Company's executive and administrative activities, research and consulting, sales, systems support, operations, and other functions. The Company also has leases for office equipment and other assets, which are not significant. Certain of the Company's lease agreements include (i) renewal options to extend the lease term for up to ten years and/or (ii) options to terminate the agreement within one year. Additionally, certain of the Company's lease agreements for, among other things, increases in a lessor's maintenance costs and taxes. Under some lease agreements, the Company may be entitled to allowances, free rent, lessor-financed tenant improvements and other incentives. The Company's lease agreements do not contain any material residual value guarantees or material restrictive covenants.

The Company subleases certain office space that it does not intend to occupy. Such sublease arrangements expire during 2023 and through 2032 and primarily relate to facilities in Arlington, Virginia. Certain of the Company's sublease agreements: (i) include renewal and termination options; (ii) provide for customary escalations of lease payments in the normal course of business; and (iii) grant the subtenant certain allowances, free rent, Gartner-financed tenant improvements and other incentives.

Lease Accounting under ASC 842

Under ASC 842, a lease is a contract or an agreement, or a part of another arrangement, between two or more parties that, at its inception, creates enforceable rights and obligations that conveys the right to control the use of identified property, plant or equipment for a period of time in exchange for consideration.

Right-of-use assets represent a right to use an underlying asset for the lease term and the related lease liability represents an obligation to make lease payments pursuant to the contractual terms of the lease agreement. Right-of-use assets and lease liabilities are initially recognized on the lease commencement date based on the present value of the lease payments over the lease term. For all of the Company's facilities leases, the Company accounts for both lease components and nonlease components (e.g., common area maintenance charges, etc.) as a single lease component when determining the present value of the Company's lease payments. Variable lease payments that are not dependent on an index or a rate are excluded from the determination of right-of-use assets and lease liabilities and such payments are recognized as expense in the period when the related obligation is incurred.

The Company's lease agreements do not provide implicit interest rates. Instead, the Company uses an incremental borrowing rate determined on the lease commencement date to calculate the present value of future lease payments. The incremental borrowing rate is calculated for each individual lease and represents the rate of interest that the Company would have to pay to borrow on a collateralized basis (in the currency that the lease is denominated) over a similar term an amount equal to the lease payments in a similar economic environment. Right-of-use assets also include any initial direct costs incurred by the Company and lease payments made to a lessor on or before the related lease commencement date, less any lease incentives received directly from the lessor.

Certain of the Company's facility lease agreements include options to extend or terminate the lease. When it is reasonably certain that the Company will exercise a renewal or termination option, the present value of the lease payments for the affected lease is adjusted accordingly. Leases with a term of twelve months or less are accounted for in the same manner as long-term lease arrangements, including any related disclosures. Lease expense for operating leases is generally recognized on a straight-line basis over the lease term, unless the related right-of-use asset was previously impaired.

All of the Company's existing sublease arrangements have been classified as operating leases with sublease income recognized on a straight-line basis over the term of the sublease arrangement. To measure the Company's periodic sublease income, the

Company elected to use a practical expedient under ASC 842 to aggregate nonlease components with the related lease components when (i) the timing and pattern of transfer for the nonlease components and the related lease components are the same and (ii) the lease components, if accounted for separately, would be classified as an operating lease. This practical expedient applies to all of the Company's existing sublease arrangements.

When the projected lease cost for the term of a sublease exceeds the anticipated sublease income for that same period, the Company treats that circumstance as an indicator that the carrying amount of the related right-of-use asset may not be fully recoverable. In those situations, the Company performs an impairment analysis and, if indicated, the Company records a charge against earnings to reduce the right-of-use asset to the amount deemed to be recoverable in the future.

On the Consolidated Balance Sheet, right-of-use assets are classified and reported in Operating lease right-of-use assets, and the related lease liabilities are included in Accounts payable and accrued liabilities (current) and Operating lease liabilities (long-term). On the Consolidated Statement of Cash Flows, the reduction in the carrying amount of right-of-use assets is presented separately and the change in operating lease liabilities is included under Accounts payable and accrued and other liabilities in the reconciliation of net income to cash provided by operating activities.

All of the Company's leasing and subleasing activities are recognized in Selling, general and administrative expense in the Consolidated Statements of Operations. The table below presents the Company's net lease cost and certain other information related to the Company's leasing activities as of and for the years ended December 31, 2022, 2021 and 2020 (dollars in thousands).

| | Year Ended December 31, | | | | | |
|--|-------------------------|----------|----|----------|----|----------|
| Description | | 2022 | | 2021 | _ | 2020 |
| Operating lease cost (1) | \$ | 117,750 | \$ | 130,383 | \$ | 140,829 |
| Variable lease cost (2) | | 15,209 | | 17,940 | | 17,463 |
| Sublease income | | (46,698) | | (42,801) | | (38,925) |
| Total lease cost, net (3) (4) | \$ | 86,261 | \$ | 105,522 | \$ | 119,367 |
| | | | | | | |
| Cash paid for amounts included in the measurement of operating lease liabilities | \$ | 137,399 | \$ | 140,571 | \$ | 137,790 |
| Cash receipts from sublease arrangements | \$ | 46,159 | \$ | 42,374 | \$ | 38,565 |
| Right-of-use assets obtained in exchange for new operating lease liabilities | \$ | 20,597 | \$ | 33,113 | \$ | 27,258 |
| | | | | | | |
| As of December 31, | | 2022 | | 2021 | | 2020 |
| Weighted average remaining lease term for operating leases (in years) | _ | 7.9 | | 8.7 | | 9.6 |
| Weighted average discount rate for operating leases | | 6.6 % | | 6.5 % | | 6.6 % |

(1) Included in operating lease cost was \$41.9 million, \$42.3 million and \$42.2 million of costs for subleasing activities during 2022, 2021, and 2020 respectively.

(2) These amounts are primarily variable lease and nonlease costs that were not fixed at the lease commencement date or are dependent on something other than an index or a rate.

(3) The Company did not capitalize any initial direct costs for operating leases during 2022, 2021, or 2020.

(4) Amount excludes impairment charges of \$54.0 million and \$49.5 million, for the years ended December 31, 2022 and 2021, respectively, as discussed below.

As of December 31, 2022, the (i) maturities of operating lease liabilities under non-cancelable arrangements and (ii) estimated future sublease cash receipts from non-cancelable arrangements were as follows (in thousands):

| | Operating Lease | | | Sublease Cash |
|--|--------------------|-----------|----|------------------|
| Period ending December 31, | P | ayments | | Receipts |
| 2023 | \$ | 142,251 | \$ | 52,286 |
| 2024 | | 130,395 | | 42,906 |
| 2025 | | 114,233 | | 43,226 |
| 2026 | | 111,257 | | 44,008 |
| 2027 | | 107,228 | | 44,889 |
| Thereafter | | 299,612 | | 25,022 |
| Total future minimum operating lease payments and estimated sublease cash receipts (1) | | 904,976 | \$ | 252,337 |
| Imputed interest | | (207,992) | | |
| Total operating lease liabilities per the Consolidated Balance Sheet | \$ | 696,984 | | |

(1) Approximately 80% of the operating lease payments pertain to properties in the United States.

The table below indicates where the discounted operating lease payments from the above table are classified in the Consolidated Balance Sheet (in thousands).

| | December 31, | | | | |
|--|--------------|---------|----|---------|--|
| Description | | 2022 | | 2021 | |
| Accounts payable and accrued liabilities | \$ | 99,717 | \$ | 89,754 | |
| Operating lease liabilities | | 597,267 | | 697,766 | |
| Total operating lease liabilities per the Consolidated Balance Sheet | \$ | 696,984 | \$ | 787,520 | |

During the years ended December 31, 2022 and 2021, as a result and in consideration of the changing nature of the Company's use of office space for its workforce and the transitioning to a virtual-first hybrid, remote-work environment, the Company evaluated its existing real estate lease portfolio. This evaluation included the decision to abandon certain leased office spaces and the cease-use of certain other leased office spaces that the Company intends to sublease. In connection with this evaluation, the Company reviewed certain of its right-of-use assets and related other long-lived assets for impairment under ASC 360.

As a result of the evaluation, the Company recognized an impairment loss of \$54.0 million and \$49.5 million during the years ended December 31, 2022 and December 31, 2021, respectively, which is included as a component of Selling, general and administrative expenses in the accompanying Consolidated Statements of Operations. The impairment loss for the year ended December 31, 2022 includes \$40.7 million related to right-of-use assets, and \$13.3 million related to other long-lived assets, primarily leasehold improvements. The impairment loss for the fourth quarter of the year ended December 31, 2021 includes \$50.9 million related to right-of-use assets, \$17.9 million related to other long-lived assets, primarily leasehold improvements and a \$19.3 million reduction in lease liabilities.

The fair values for the asset groups relating to the impaired long-lived assets were estimated primarily using discounted cash flow models (income approach) with Level 3 inputs. The significant assumptions used in estimating fair value include the expected downtime prior to the commencement of future subleases, projected sublease income over the remaining lease periods and discount rates that reflect the level of risk associated with receiving future cash flows.

Note 8 — Stockholders' Equity

Common stock. Holders of Gartner's common stock, par value \$0.0005 per share, are entitled to one vote per share on all matters to be voted by stockholders. The Company does not currently pay cash dividends on its common stock. Also, the 2020 Credit Agreement contains a negative covenant that may limit the Company's ability to pay dividends. The table below summarizes transactions relating to the Company's common stock for the three years ended December 31, 2022.

| | Issued Shares | Treasury Stock Shares |
|---------------------------------|------------------|-----------------------------|
| Balance at December 31, 2019 | 163,602,067 | 74,444,288 |
| Issuances under stock plans | — | (820,065) |
| Purchases for treasury (1), (2) | | 1,135,762 |
| Balance at December 31, 2020 | 163,602,067 | 74,759,985 |
| Issuances under stock plans | — | (807,320) |
| Purchases for treasury (1) | | 7,252,839 |
| Balance at December 31, 2021 | 163,602,067 | 81,205,504 |
| Issuances under stock plans | | (599,081) |
| Purchases for treasury (1) | | 3,822,090 |
| Balance at December 31, 2022 | 163,602,067 | 84,428,513 |

(1) The Company used a total of \$1.0 billion, \$1.7 billion and \$0.2 billion in cash for share repurchases during 2022, 2021 and 2020, respectively.

(2) The number of shares repurchased in 2020 includes shares repurchased in December 2020 that settled in January 2021.

Share repurchase authorization. In 2015, the Company's Board of Directors (the "Board") authorized a share repurchase program to repurchase up to \$1.2 billion of the Company's common stock. The Board authorized incremental share repurchases of up to an additional \$1.6 billion, and \$1.0 billion of the Company's common stock during 2021 and 2022, respectively. \$606 million remained available as of December 31, 2022. The Company may repurchase its common stock from time-to-time in amounts, at prices and in the manner that the Company deems appropriate, subject to the availability of stock, prevailing market conditions, the trading price of the stock, the Company's financial performance and other conditions. Repurchases may be made through open market purchases (which may include repurchase plans designed to comply with Rule 10b5-1 of the Securities Exchange Act of 1934, as amended), accelerated share repurchases, private transactions or other transactions and will be funded by cash on hand and borrowings. Repurchases may also be made from time-to-time in connection with the settlement of the Company's stock-based compensation awards. See Note 19 — Subsequent Event for information regarding an increase in the Company's share repurchase authorization.

Accumulated Other Comprehensive Income (Loss), net ("AOCI/L")

The tables below provide information about the changes in AOCI/L by component and the related amounts reclassified out of AOCI/L to income during the years indicated (net of tax, in thousands) (1).

Year Ended December 31, 2022

| | Defined Benefit Interest Pension Rate Swaps Plans | | Foreign Currency Translation Adjustments | Total | | |
|---|--|----------|---|------------|----------------|-----------------|
| Balance - December 31, 2021 | \$ | (56,323) | 9 | 6,672) | \$ (18,436) | \$ (81,431) |
| Other comprehensive income (loss) activity during the year: | | | | | | |
| Change in AOCI/L before reclassifications to income | | | | 2,244 | (39,679) | (37,435) |
| Reclassifications from AOCI/L to income (2), (3) | | 17,075 | | 181 | | 17,256 |
| Other comprehensive income (loss), net for the year | | 17,075 | | 2,425 | (39,679) | (20,179) |
| Balance - December 31, 2022 | \$ | (39,248) | 5 | \$ (4,247) | \$ (58,115) | \$ (101,610) |

Year Ended December 31, 2021

| | - | Interest ite Swaps_ | Defined Benefit Pension Plans | C Tr | Foreign Currency ranslation ljustments | Total |
|---|----|------------------------|--|---------|---|----------------|
| Balance - December 31, 2020 | \$ | (78,104) | \$ (9,309) | \$ | (11,815) | \$ (99,228) |
| Other comprehensive income (loss) activity during the year: | | | | | | |
| Change in AOCI/L before reclassifications to income | | | 2,232 | | (6,621) | (4,389) |
| Reclassifications from AOCI/L to income (2), (3) | | 21,781 | 405 | | | 22,186 |
| Other comprehensive income (loss), net for the year | | 21,781 | 2,637 | | (6,621) | 17,797 |
| Balance - December 31, 2021 | \$ | (56,323) | \$ (6,672) | \$ | (18,436) | \$ (81,431) |

(1) Amounts in parentheses represent debits (deferred losses).

(2) \$22.6 million and \$29.1 million of the reclassifications related to interest rate swaps (cash flow hedges) were recorded in Interest expense for the year ended December 31, 2022 and 2021, respectively. See Note 6 — Debt and Note 13 — Derivatives and Hedging for information regarding the cash flow hedges.

(3) The reclassifications related to defined benefit pension plans were primarily recorded in Selling, general and administrative expense, net of tax effect. See Note 15 — Employee Benefits for information regarding the Company's defined benefit pension plans.

The estimated net amount of the existing losses on the Company's interest rate swaps that are reported in Accumulated other comprehensive loss, net at December 31, 2022 that is expected to be reclassified into earnings within the next 12 months is \$20.1 million.

Note 9 — Revenue and Related Matters

Our Business and Revenues

Gartner delivers its products and services globally through three business segments: Research, Conferences and Consulting. Revenues from those business segments are discussed below.

Research

Research equips executives and their teams from every function and across all industries with actionable, objective insight, guidance and tools. Our experienced experts deliver all this value informed by a combination of practitioner-sourced and datadriven research to help our clients address their mission critical priorities.

Research revenues are mainly derived from subscription contracts for research products, representing approximately 91% of the segment's revenue. The related revenues are deferred and recognized ratably over the applicable contract term (i.e., as services are provided over the contract period). Fees derived from assisting organizations in selecting the right business software for their needs are recognized at a point in time (i.e., when the lead is provided to the vendor).

The Company enters into subscription contracts for research products that generally are for twelve-month periods or longer. Approximately 80% to 85% of the Company's annual and multi-year Research subscription contracts provide for billing of the first full service period upon signing. In subsequent years, multi-year subscription contracts are normally billed prior to the contract's anniversary date. Other Research subscription contracts are usually invoiced in advance, commencing with the contract signing, on (i) a quarterly, monthly or other recurring basis or (ii) in accordance with a customized invoicing schedule. Research contracts are generally non-cancelable and non-refundable, except for government contracts that may have cancellation or fiscal funding clauses, which have not historically resulted in material cancellations. It is the Company's policy to record the amount of a subscription contract that is billable as a fee receivable at the time the contract is signed with a corresponding amount as deferred revenue because the contract represents a legally enforceable claim.

Conferences

Conferences provides executives and teams across an organization the opportunity to learn, share and network. From our Gartner Symposium/Xpo series, to industry-leading conferences focused on specific business roles and topics, to peer-driven sessions, our offerings enable attendees to experience the best of Gartner insight and guidance.

The Company earns revenues from both the attendees and exhibitors at Gartner conferences and meetings. Attendees are generally invoiced for the full attendance fee upon their completion of an online registration form or their signing of a contract, while exhibitors typically make several individual payments commencing with the signing of a contract. Almost all of the invoiced amounts are collected in advance of the related activity, resulting in the recording of deferred revenue. Both the attendee and exhibitor revenues are recognized as the related performance obligations are satisfied (i.e., when the related activity is held).

The Company defers certain costs directly related to specific conferences and meetings and expenses those costs in the period during which the related activity occurs. The Company's policy is to defer only those costs that are incremental and directly attributable to a specific activity, primarily prepaid site and production services costs. Other costs of organizing and producing conference activities, primarily Company personnel and non-conference specific expenses, are expensed in the period incurred.

Consulting

Consulting serves senior executives leading technology-driven strategic initiatives leveraging the power of Gartner's actionable, objective insight. Through custom analysis and on-the-ground support we enable optimized technology investments and stronger performance on our clients' mission critical priorities.

Consulting revenues, primarily derived from custom consulting and measurement services, are principally generated from fixed fee or time and materials engagements. Revenues from fixed fee engagements are recognized as the Company works to satisfy its performance obligations, while revenues from time and materials engagements are recognized as work is delivered and/or services are provided. In both of these circumstances, performance obligations are satisfied and control of the services are passed to customers over time (i.e., during the duration of the contract or consulting engagement). On a contract-by-contract basis, the Company typically uses actual labor hours incurred compared to total expected labor hours to measure the Company's performance in respect of fixed fee engagements. If labor and other costs on an individual contract are expected to exceed the total contract value or the contract's funded ceiling amount, the Company reflects an adjustment to the contract's overall profitability in the period determined. Revenues related to contract optimization engagements are contingent in nature and are only recognized at the point in time when all of the conditions related to their payment have been satisfied.

Consulting customers are invoiced based on the specific terms and conditions in their underlying contracts. They are typically invoiced after the Company has satisfied some or all of the related performance obligations and the related revenue has been recognized. The Company records fees receivable for amounts that are billed or billable. Contract assets are also recorded representing amounts for which the Company has recognized revenue but lacks the unconditional right to payment as of the balance sheet date due to the required continued performance under the relevant contract, progress billing milestones or other billing-related restrictions.

Disaggregated Revenue

Disaggregated revenue by reportable segment is presented in the tables below for the years indicated (in thousands).

<u>By Primary Geographic Market (1)</u>

Year Ended December 31, 2022

| Primary Geographic Market | Research | Conferences | Consulting | Total |
|--------------------------------|-------------|-------------|------------|--------------|
| United States and Canada | \$3,056,096 | \$ 263,165 | \$ 300,121 | \$ 3,619,382 |
| Europe, Middle East and Africa | 1,017,860 | 88,979 | 127,820 | 1,234,659 |
| Other International | 530,835 | 37,129 | 53,841 | 621,805 |
| Total revenues | \$4,604,791 | \$ 389,273 | \$ 481,782 | \$ 5,475,846 |

Year Ended December 31, 2021

| Primary Geographic Market | Research | Conferences | Consulting | Total |
|--------------------------------|--------------|-------------|------------|--------------|
| United States and Canada | \$ 2,655,534 | \$ 146,707 | \$ 246,661 | \$ 3,048,902 |
| Europe, Middle East and Africa | 958,339 | 47,883 | 124,757 | 1,130,979 |
| Other International | 487,519 | 19,859 | 46,703 | 554,081 |
| Total revenues | \$ 4,101,392 | \$ 214,449 | \$ 418,121 | \$ 4,733,962 |

Year Ended December 31, 2020

| Primary Geographic Market | Research | Conferences | Consulting | Total |
|--------------------------------|--------------|-------------|------------|--------------|
| United States and Canada | \$ 2,339,482 | \$ 75,024 | \$ 223,318 | \$ 2,637,824 |
| Europe, Middle East and Africa | 826,752 | 28,108 | 111,413 | 966,273 |
| Other International | 436,658 | 17,008 | 41,640 | 495,306 |
| Total revenues | \$ 3,602,892 | \$ 120,140 | \$ 376,371 | \$ 4,099,403 |

(1) Revenue is reported based on where the sale is fulfilled.

The Company's revenue is generated primarily through direct sales to clients by domestic and international sales forces and a network of independent international sales agents. Most of the Company's products and services are provided on an integrated worldwide basis and, because of this integrated delivery approach, it is not practical to precisely separate Company's revenue by geographic location. Accordingly, revenue information presented in the above tables is based on internal allocations, which involve certain management estimates and judgments.

By Timing of Revenue Recognition

Year Ended December 31, 2022

| Timing of Revenue Recognition | Research | С | onferences | С | onsulting | Total |
|------------------------------------|-----------------|----|------------|----|-----------|-----------------|
| Transferred over time (1) | \$ 4,182,747 | \$ | — | \$ | 378,062 | \$ 4,560,809 |
| Transferred at a point in time (2) | 422,044 | | 389,273 | | 103,720 | 915,037 |
| Total revenues | \$ 4,604,791 | \$ | 389,273 | \$ | 481,782 | \$ 5,475,846 |

Year Ended December 31, 2021

| Timing of Revenue Recognition | Research | Co | onferences | Co | nsulting | Total |
|------------------------------------|-----------------|----|------------|----|----------|--------------|
| Transferred over time (1) | \$ 3,740,694 | \$ | — | \$ | 334,945 | \$ 4,075,639 |
| Transferred at a point in time (2) | 360,698 | | 214,449 | | 83,176 | 658,323 |
| Total revenues | \$ 4,101,392 | \$ | 214,449 | \$ | 418,121 | \$ 4,733,962 |

Year Ended December 31, 2020

| Timing of Revenue Recognition | Research | Conferences | Consulting | Total |
|------------------------------------|--------------|-------------|------------|--------------|
| Transferred over time (1) | \$ 3,313,111 | \$ — | \$ 296,546 | \$ 3,609,657 |
| Transferred at a point in time (2) | 289,781 | 120,140 | 79,825 | 489,746 |
| Total revenues | \$ 3,602,892 | \$ 120,140 | \$ 376,371 | \$ 4,099,403 |

 Research revenues were recognized in connection with performance obligations that were satisfied over time using a timeelapsed output method to measure progress. Consulting revenues were recognized over time using labor hours as an input measurement basis.

(2) The revenues in this category were recognized in connection with performance obligations that were satisfied at the point in time that the contractual deliverables were provided to the customer.

Determining a measure of progress for performance obligations that are satisfied over time and when control transfers for performance obligations that are satisfied at a point in time requires management to make judgments that affect the timing of revenue recognition. A key factor in this determination is when the customer can direct the use of, and can obtain substantially all of the benefits from, the deliverable.

For performance obligations recognized in accordance with a time-elapsed output method, the Company's efforts are expended consistently throughout the contractual period and the Company transfers control evenly by providing stand-ready services. For performance obligations satisfied under Consulting fixed fee or time and materials engagements, the Company believes that

labor hours are the best measure of depicting the Company's progress because labor output corresponds directly to the value of the Company's performance to date as control is transferred.

For customer contracts that are greater than one year in duration, the aggregate amount of the transaction price allocated to performance obligations that are unsatisfied (or partially unsatisfied) as of December 31, 2022 was approximately \$5.2 billion. The Company expects to recognize \$3.0 billion, \$1.7 billion and \$0.5 billion of this revenue (most of which pertains to Research) during the year ending December 31, 2023, the year ending December 31, 2024 and thereafter, respectively. The Company applies a practical expedient allowed in ASC 606 and, accordingly, it does not disclose such performance obligations for contracts that have original durations of one year or less. The Company's performance obligations for contracts meeting this ASC 606 disclosure exclusion primarily include: (i) stand-ready services under Research subscription contracts; (ii) holding conferences and meetings where attendees and exhibitors can participate; and (iii) providing customized Consulting solutions for clients under fixed fee or time and materials engagements. The remaining duration of these performance obligations is generally less than one year, which aligns with the period that the parties have enforceable rights and obligations under the affected contracts.

Customer Contract Assets and Liabilities

The payment terms and conditions in the Company's customer contracts vary. In some cases, customers prepay and, in other cases, after the Company conducts a credit evaluation, payment may be due in arrears. Because the timing of the Company's service delivery typically differs from the timing of customer payments, the Company recognizes either a contract asset (the Company performs either fully or partially under the contract but a contingency remains) or a contract liability (upfront customer payments precede the Company's performance, resulting in deferred revenue). Amounts recorded as contract assets are reclassified to fees receivable when all of the outstanding conditions have been resolved and the Company's right to payment becomes unconditional. Contracts with payments due in arrears are also recognized as fees receivable. As contractual performance obligations are satisfied, the Company correspondingly relieves its contract liabilities and records the associated revenue.

The table below provides information regarding certain of the Company's balance sheet accounts that pertain to its contracts with customers (in thousands).

| | December 31, | | | | |
|---|------------------|----|-----------|--|--|
| | 2022 | | 2021 | | |
| Assets: | | | | | |
| Fees receivable, gross (1) | \$ 1,565,786 | \$ | 1,371,680 | | |
| Contract assets recorded in Prepaid expenses and other current assets (2) | \$ 21,183 | \$ | 20,054 | | |
| Contract liabilities: | | | | | |
| Deferred revenues (current liability) (3) | \$ 2,443,762 | \$ | 2,238,035 | | |
| Non-current deferred revenues recorded in Other liabilities (3) | 39,115 | | 48,176 | | |
| Total contract liabilities | \$ 2,482,877 | \$ | 2,286,211 | | |

(1) Fees receivable represent an unconditional right of payment from the Company's customers and include both billed and unbilled amounts.

(2) Contract assets represent recognized revenue for which the Company does not have an unconditional right to payment as of the balance sheet date because the project may be subject to a progress billing milestone or some other billing restriction.

(3) Deferred revenues represent amounts (i) for which the Company has received an upfront customer payment or (ii) that pertain to recognized fees receivable. Both situations occur before the completion of the Company's performance obligation(s).

The Company recognized revenue of \$1.9 billion, \$1.6 billion and \$1.5 billion during 2022, 2021 and 2020 respectively, which was attributable to deferred revenues that were recorded at the beginning of each such year. Those amounts primarily consisted of (i) Research revenues and (ii) Conferences revenues pertaining to conferences and meetings that occurred during the reporting periods. During 2022, 2021 and 2020, the Company did not record any material impairments related to its contract assets.

Costs of Obtaining and Fulfilling a Customer Contract

When the Company concludes that a liability should be recognized for the costs of obtaining a customer contract and determines how such liability should be measured, certain commissions are capitalized as a recoverable direct incremental cost of obtaining the underlying contract. No other amounts are capitalized as a cost of obtaining or fulfilling a customer contract because no expenditures have been identified that meet the requisite capitalization criteria. For Research and Consulting, the Company amortizes deferred commissions on a systematic basis that aligns with the transfer to customers of the services to which the commissions relate. For Conferences, deferred commissions are expensed during the period when the related conference or meeting occurs.

During 2022, 2021 and 2020, deferred commission amortization expense was \$562.1 million, \$472.5 million and \$440.5 million, respectively, and was included in Selling, general and administrative expense in the Consolidated Statements of Operations. The Company classifies Deferred commissions as a current asset on the Consolidated Balance Sheets at both December 31, 2022 and 2021 because those costs were, or will be, amortized over the twelve months following the respective balance sheet dates.

Note 10 — Stock-Based Compensation

The Company grants stock-based compensation awards as an incentive for employees and directors to contribute to the Company's long-term success. The Company currently awards stock-settled stock appreciation rights, service-based and performance-based restricted stock units, and common stock equivalents. As of December 31, 2022, the Company had 4.0 million shares of its common stock, par value \$0.0005 per share, (the "Common Stock") available for stock-based compensation awards under its 2014 Long-Term Incentive Plan (the "Plan"). Currently, the Company issues treasury shares upon the exercise, release or settlement of stock-based compensation awards.

Determining the appropriate fair value model and calculating the fair value of stock-based compensation awards requires the use of certain subjective assumptions, including the expected life of a stock-based compensation award and Common Stock price volatility. In addition, determining the appropriate periodic stock-based compensation expense requires management to estimate the likelihood of the achievement of certain performance targets. The assumptions used in calculating the fair values of stock-based compensation awards and the related periodic expense represent management's best estimates, which involve inherent uncertainties and the application of judgment. As a result, if circumstances change and the Company deems it necessary in the future to modify the assumptions it made or to use different assumptions, or if the quantity and nature of the Company's stock-based compensation awards changes, then the amount of expense may need to be adjusted and future stock-based compensation expense could be materially different from what has been recorded in the current year.

Stock-Based Compensation Expense

The tables below summarize the Company's stock-based compensation expense by award type and expense category line item during the years ended December 31 (in millions).

| Award type | 2022 | 2021 | 2020 |
|--|------------|------------|------------|
| Stock appreciation rights | \$ 8.8 | \$ 8.2 | \$ 7.8 |
| Restricted stock units (1) | 81.0 | 89.6 | 54.1 |
| Common stock equivalents | 0.8 | 0.8 | 0.7 |
| Total (2) | \$ 90.6 | \$ 98.6 | \$ 62.6 |
| Expense category line item | 2022 | 2021 | 2020 |
| F | 2022 | 2021 | 2020 |
| Cost of services and product development | \$ 32.7 | \$ 35.0 | \$ 29.7 |
| | \$ | \$ | \$ |

(1) On February 5, 2020, prior to the COVID-19 related shutdown in the U.S., the Compensation Committee ("Committee") of the Board of Directors of the Company established performance measures for the performance-based restricted stock units (the "PSUs") awarded to the Company's executive officers in 2020 under the Plan. Based on preliminary corporate performance results for the 2020 performance measures, the 2020 PSUs would have been earned at 50% of target. However, on February 3, 2021, the Committee determined to use its discretion under the Plan to approve a payout at 95% of target. In deciding to exercise this discretion to adjust the performance-based RSU payout, the Committee considered the Company's strong overall performance in 2020 despite the significant negative impact of the COVID-19 pandemic. As a result of the modification, the Company recognized \$6.5 million of incremental compensation cost during the year ended December 31, 2021.

(2) Includes charges of \$32.2 million, \$41.2 million and \$17.9 million during 2022, 2021 and 2020, respectively, for awards to retirement-eligible employees. Those awards vest on an accelerated basis.

As of December 31, 2022, the Company had \$118.4 million of total unrecognized stock-based compensation cost, which is expected to be expensed over the remaining weighted average service period of approximately 2.4 years.

Stock-Based Compensation Awards

The disclosures presented below provide information regarding the Company's stock-based compensation awards, all of which have been classified as equity awards in accordance with FASB ASC Topic 505.

Stock Appreciation Rights

Stock-settled stock appreciation rights ("SARs") permit the holder to participate in the appreciation of the value of the Common Stock. After the applicable vesting criteria have been satisfied, SARs are settled in shares of Common Stock upon exercise by the employee. SARs vest ratably over a four-year service period and expire seven years from the date of grant. The fair value of a SARs award is recognized as compensation expense on a straight-line basis over four years. SARs have only been awarded to the Company's executive officers.

When SARs are exercised, the number of shares of Common Stock issued is calculated as follows: (1) the total proceeds from the exercise of the SARs award (calculated as the closing price of the Common Stock as reported on the New York Stock Exchange on the date of exercise less the exercise price of the SARs award, multiplied by the number of SARs exercised) is divided by (2) the closing price of the Common Stock on the date of exercise, the Company withholds a portion of the shares of the Common Stock to satisfy statutory tax withholding requirements. SARs recipients do not have any stockholder rights until the shares of Common Stock are issued in respect of the award, which is subject to the prior satisfaction of the vesting and other criteria relating to such grants.

| | Units of SARs (in millions) | Per Share Weighted Average Exercise Price | C | Per Share Weighted Average Grant Date Fair Value | Weighted Average Remaining Contractual Term (Years) |
|---|--------------------------------|--|----|--|---|
| Outstanding at December 31, 2021 | 0.8 | \$ 145.36 | \$ | 34.72 | 4.45 |
| Granted | 0.1 | 302.90 | | 92.56 | 6.11 |
| Exercised | (0.1) | 124.20 | | 28.26 | n/a |
| Outstanding at December 31, 2022 (1) (2) | 0.8 | \$ 168.16 | \$ | 42.99 | 3.89 |
| Vested and exercisable at December 31, 2022 (2) | 0.4 | \$ 135.43 | \$ | 31.36 | 2.97 |

The table below summarizes changes in SARs outstanding during the year ended December 31, 2022.

n/a = not applicable

(1) As of December 31, 2022, 0.4 million of the total SARs outstanding were unvested. The Company expects that substantially all of those unvested awards will vest in future periods.

(2) As of December 31, 2022, the total SARs outstanding had an intrinsic value of \$140.5 million. On such date, SARs vested and exercisable had an intrinsic value of \$86.4 million.

The fair value of a SARs award is determined on the date of grant using the Black-Scholes-Merton valuation model with the following weighted average assumptions for the years ended December 31:

| | 2022 | 2021 | 2020 |
|-------------------------------------|--------------------|----------|-------|
| Expected dividend yield (1) | <u> %</u> | <u> </u> | — % |
| Expected stock price volatility (2) | 33 % | 31 % | 23 % |
| Risk-free interest rate (3) | 1.8 % | 0.4 % | 1.5 % |
| Expected life in years (4) | 4.59 | 4.74 | 4.68 |

- (1) The expected dividend yield assumption was based on both the Company's historical and anticipated dividend payouts. Historically, the Company has not paid cash dividends on its Common Stock.
- (2) The determination of expected stock price volatility was based on both historical Common Stock prices and implied volatility from publicly traded options in the Common Stock.
- (3) The risk-free interest rate was based on the yield of a U.S. Treasury security with a maturity similar to the expected life of the award.
- (4) The expected life represents the Company's estimate of the weighted average period of time the SARs are expected to be outstanding (that is, the period between the service inception date and the expected exercise date).

Restricted Stock Units

Restricted stock units ("RSUs") give the awardee the right to receive shares of Common Stock when the vesting conditions are met and certain restrictions lapse. Each RSU that vests entitles the awardee to one share of Common Stock. RSU awardees do not have any of the rights of a Gartner stockholder, including voting rights and the right to receive dividends and distributions, until the shares are released. The fair value of an RSU award is determined on the date of grant based on the closing price of the Common Stock as reported on the New York Stock Exchange on that date. Service-based RSUs vest ratably over four years and are expensed on a straight-line basis over the vesting period. Performance-based RSUs are subject to the satisfaction of both performance and service conditions, vest ratably over four years and are expensed on an accelerated basis over the vesting period.

The table below summarizes the changes in RSUs outstanding during the year ended December 31, 2022.

| | Units of RSUs (in millions) | Per Share Weighted Average Grant Date Fair Value |
|--|--------------------------------|--|
| Outstanding at December 31, 2021 | 1.1 | \$ 160.04 |
| Granted (1) | 0.5 | 301.38 |
| Vested and released | (0.5) | 152.13 |
| Forfeited | (0.1) | 195.86 |
| Outstanding at December 31, 2022 (2) (3) | 1.0 | \$ 211.25 |

- (1) The 0.5 million of RSUs granted during 2022 consisted of 0.2 million of performance-based RSUs awarded to executives and 0.3 million of service-based RSUs awarded to non-executive employees and non-management board members. The performance-based awards include RSUs in final adjustments of 2021 grants and approximately 0.1 million of RSUs representing the target amount of the grant for 2022 that is tied to an increase in Gartner's contract value for such year. The number of performance-based RSUs for 2022 that holders could receive ranges from 0% to 200% of the target amount based on the extent to which the corresponding performance goals have been achieved and subject to certain other conditions. Any adjustments in the number of performance-based RSUs under the 2022 grant will be made in 2023.
- (2) The Company expects that substantially all of the RSUs outstanding will vest in future periods.
- (3) As of December 31, 2022, the weighted average remaining contractual term of the RSUs outstanding was approximately 1.1 years.

Common Stock Equivalents

Common stock equivalents ("CSEs") are convertible into Common Stock. Each CSE entitles the holder to one share of Common Stock. Members of the Company's Board of Directors receive their directors' fees in CSEs unless they opt to receive up to 50% of those fees in cash. Generally, CSEs have no defined term and are converted into shares of Common Stock when service as a director terminates unless the director has elected an accelerated release. The fair value of a CSE award is determined on the date of grant based on the closing price of the Common Stock as reported on the New York Stock Exchange on that date. CSEs vest immediately and, as a result, they are recorded as expense on the date of grant.

The table below summarizes the changes in CSEs outstanding during the year ended December 31, 2022.

| | Units of CSEs | W | Per Share Veighted Average Grant Date Fair Value |
|--|---------------|----|---|
| Outstanding at December 31, 2021 | 114,318 | \$ | 31.15 |
| Granted | 2,641 | | 287.83 |
| Converted to shares of Common Stock upon grant | (1,680) | | 283.58 |
| Outstanding at December 31, 2022 | 115,279 | \$ | 33.35 |

Employee Stock Purchase Plan

The Company has an employee stock purchase plan (the "ESP Plan") wherein eligible employees are permitted to purchase shares of Common Stock through payroll deductions, which may not exceed 10% of an employee's compensation, or \$23,750 in any calendar year, at a price equal to 95% of the closing price of the Common Stock as reported on the New York Stock Exchange at the end of each offering period. As of December 31, 2022, the Company had 3.3 million shares available for purchase under the ESP Plan. The ESP Plan is considered non-compensatory under FASB ASC Topic 718 and, as a result, the Company does not record stock-based compensation expense for employee share purchases. The Company received \$22.2 million, \$18.2 million and \$18.1 million in cash from employee share purchases under the ESP Plan during 2022, 2021 and 2020, respectively.

Note 11 — Computation of Earnings Per Share

Basic earnings per share ("EPS") is computed by dividing net income by the weighted average number of shares of Common Stock outstanding during the period. Diluted EPS reflects the potential dilution of securities that could share in earnings. Potential shares of common stock are excluded from the computation of diluted earnings per share when their effect would be anti-dilutive.

The table below sets forth the calculation of basic and diluted income per share for the years ended December 31 (in thousands, except per share data).

| | 2022 | 2021 | 2020 |
|--|---------------|---------------|---------------|
| Numerator: | | | |
| Net income used for calculating basic and diluted income per share | \$ 807,799 | \$ 793,560 | \$ 266,745 |
| Denominator: | | | |
| Weighted average common shares used in the calculation of basic income per share | 80,178 | 85,026 | 89,315 |
| Dilutive effect of outstanding awards associated with stock-based compensation plans | 889 | 1,151 | 702 |
| Shares used in the calculation of diluted income per share | 81,067 | 86,177 | 90,017 |
| Income per share (1): | | | |
| Basic | \$ 10.08 | \$ 9.33 | \$ 2.99 |
| Diluted | \$ 9.96 | \$ 9.21 | \$ 2.96 |

(1) Both basic and diluted income per share for 2021 and 2020 included a tax benefit of approximately \$0.63 and \$0.31 per share, respectively, related to intercompany sales of certain intellectual property (see Note 12 — Income Taxes).

The table below presents the number of outstanding awards associated with stock-based compensation plans that were not included in the computations of diluted income per share in the above table because the effect would have been anti-dilutive. During years with net income, the outstanding awards were anti-dilutive because their exercise prices were greater than the average market price per share of Common Stock during such year.

| | Year Ended December 31, | | | | | | |
|---|-------------------------|--------|----|--------|----|--------|--|
| | | 2022 | | 2021 | | 2020 | |
| Anti-dilutive outstanding awards associated with stock-based compensation plans (in millions) (1) | | 0.1 | | | | 0.5 | |
| Average market price per share of Common Stock during the year | \$ | 289.73 | \$ | 252.07 | \$ | 130.95 | |

(1) The number of anti-dilutive common stock equivalents for 2021 was de minimis.

Note 12 — Income Taxes

Below is a summary of the components of the Company's income before income taxes for the years ended December 31 (in thousands).

| | 2022 | 2021 | | | 2020 |
|----------------------------|-----------------|------|---------|----|---------|
| U.S. | \$ 560,193 | \$ | 485,472 | \$ | 111,880 |
| Non-U.S. | 467,002 | | 484,398 | | 214,253 |
| Income before income taxes | \$ 1,027,195 | \$ | 969,870 | \$ | 326,133 |

The components of the expense (benefit) for income taxes on the above income are summarized in the table below (in thousands).

| | 2022 2021 | | 2020 | |
|---|-----------|----------|---------------|--------------|
| Current tax expense: | | | | |
| U.S. federal | \$ | 122,191 | \$ 117,024 | \$ 14,480 |
| State and local | | 48,482 | 36,266 | 16,360 |
| Foreign | | 91,596 | 64,835 | 62,993 |
| Total current | | 262,269 | 218,125 | 93,833 |
| Deferred tax (benefit) expense: | | | | |
| U.S. federal | | (21,337) | (4,640) | (7,206) |
| State and local | | (10,108) | 3,156 | (13,121) |
| Foreign | | (4,232) | (33,389) | (22,673) |
| Total deferred | | (35,677) | (34,873) | (43,000) |
| Total current and deferred | | 226,592 | 183,252 | 50,833 |
| (Expense) benefit relating to interest rate swaps used to increase equity | | (5,569) | (7,281) | 8,257 |
| Benefit from stock transactions with employees used to increase equity | | 66 | 78 | 56 |
| Benefit relating to defined-benefit pension adjustments used to increase equity | | (1,693) | 261 | 242 |
| Total tax expense | \$ | 219,396 | \$ 176,310 | \$ 59,388 |

The components of long-term deferred tax assets (liabilities) are summarized in the table below (in thousands).

| | Decem | 1ber 31, |
|--|------------|-------------|
| | 2022 | 2021 |
| Accrued liabilities | \$ 72,610 | \$ 90,384 |
| Operating leases | 63,289 | 60,226 |
| Intangible assets | 35,803 | |
| Loss and credit carryforwards | 37,978 | 31,662 |
| Assets relating to equity compensation | 19,299 | 15,863 |
| Other assets | 16,638 | 12,195 |
| Gross deferred tax assets | 245,617 | 210,330 |
| Valuation allowance | (152,808) | (23,331) |
| Net deferred tax assets | 92,809 | 186,999 |
| Property, equipment and leasehold improvements | (1,856) | (14,576) |
| Intangible assets | — | (123,523) |
| Prepaid expenses | (69,230) | (70,149) |
| Other liabilities | (22,936) | (20,536) |
| Gross deferred tax liabilities | (94,022) | (228,784) |
| Net deferred tax liabilities | \$ (1,213) | \$ (41,785) |

Net deferred tax assets and net deferred tax liabilities were \$138.3 million and \$139.5 million as of December 31, 2022, respectively, and \$140.0 million and \$181.8 million as of December 31, 2021, respectively. These amounts are reported in Other assets and Other liabilities in the Consolidated Balance Sheets. Management has concluded it is more likely than not that the reversal of deferred tax liabilities and results of future operations will generate sufficient taxable income to realize the deferred tax assets, net of the valuation allowance at December 31, 2022.

In 2022, the Company recorded a deferred tax asset of approximately \$122.9 million for tax basis in intangible assets along with an offsetting valuation allowance of the same amount consistent with changes in the Company's expectations for recovering amortizable tax basis in certain intellectual property during the period.

The valuation allowances of \$152.8 million and \$23.3 million as of December 31, 2022 and 2021, respectively, primarily related to tax basis in certain intangible assets and loss and credit carryovers that are not likely to be realized.

As of December 31, 2022, the Company had state and local tax net operating loss carryforwards of \$17.6 million, of which \$7.4 million expires within six to fifteen years and \$10.2 million expires within sixteen to twenty years. The Company also had state tax credits of \$8.0 million, a majority of which will expire in five to six years. As of December 31, 2022, the Company had non-U.S. net operating loss carryforwards of \$2.1 million, of which \$0.1 million expires over the next 20 years and \$2.0 million can be carried forward indefinitely. In addition, the Company also had foreign tax credit carryforwards of \$19.7 million, all of which will expire between 2028 and 2032. These amounts have been reduced for associated unrecognized tax benefits, consistent with ASU No. 2013-11, *"Income Taxes—Presentation of an Unrecognized Tax Benefit When a Net Operating Loss Carryforward, a Similar Tax Loss, or a Tax Credit Carryforward Exists."*

The items comprising the differences between the U.S. federal statutory income tax rate and the Company's effective tax rate on income before income taxes for the years ended December 31 are summarized in the table below.

| | 2022 | 2021 | 2020 |
|--|--------|--------|--------|
| Statutory tax rate | 21.0 % | 21.0 % | 21.0 % |
| State income taxes, net of federal benefit | 2.4 | 2.8 | 1.7 |
| Effect of non-U.S. operations | (2.0) | (3.4) | (1.8) |
| Intercompany sale of intellectual property | _ | (5.6) | (8.7) |
| Net activity in recognized tax benefits | (1.1) | 1.3 | 6.4 |
| Law changes | _ | 1.3 | 1.8 |
| Stock-based compensation expense | (2.0) | (2.0) | (2.8) |
| Limitation on executive compensation | 1.4 | 1.7 | 1.3 |
| Global intangible low-taxed income, net of foreign tax credits | 1.9 | 1.7 | 1.4 |
| Foreign-derived intangible income | (0.4) | (0.3) | (0.8) |
| Other items, net | 0.2 | (0.3) | (1.3) |
| Effective tax rate | 21.4 % | 18.2 % | 18.2 % |

The Company completed intercompany sales of certain intellectual property in 2021 and 2020. As a result, the Company recorded net tax benefits of approximately \$54.1 million and \$28.3 million during 2021 and 2020, respectively. These benefits represent the value of future tax deductions for amortization of the assets in the acquiring jurisdiction, net of any tax recognized in the selling jurisdiction. The Company's intellectual property footprint continues to evolve and may result in tax rate volatility in the future.

As of December 31, 2022 and 2021, the Company had gross unrecognized tax benefits of \$137.2 million and \$150.0 million, respectively. The decrease is primarily due to releases for expiration of statutes. The gross unrecognized tax benefits at December 31, 2022 related primarily to transfer pricing on intercompany transactions, the exclusion of stock-based compensation expense from the Company's cost sharing agreement, and the ability to realize certain refund claims. It is reasonably possible that gross unrecognized tax benefits will decrease by approximately \$11.7 million within the next twelve months due to the anticipated closure of audits and the expiration of certain statutes of limitation.

Included in the balance of gross unrecognized tax benefits at December 31, 2022 are potential benefits of \$125.8 million that, if recognized, would reduce our effective tax rate on income from continuing operations. Also included in the balance of gross

unrecognized tax benefits at December 31, 2022 are potential benefits of \$11.4 million that, if recognized, would result in adjustments to other tax accounts, primarily deferred taxes.

The table below is a reconciliation of the beginning and ending amounts of gross unrecognized tax benefits, excluding interest and penalties, for the years ended December 31 (in thousands).

| | 2022 | 2021 |
|--|---------------|---------------|
| Beginning balance | \$ 150,024 | \$ 127,080 |
| Additions based on tax positions related to the current year | 10,989 | 29,636 |
| Additions for tax positions of prior years | 12,153 | 2,756 |
| Reductions for tax positions of prior years | (485) | (4,592) |
| Reductions for expiration of statutes | (30,817) | (3,240) |
| Settlements | (2,177) | (147) |
| Change in foreign currency exchange rates | (2,460) | (1,469) |
| Ending balance | \$ 137,227 | \$ 150,024 |

The Company accrues interest and penalties related to gross unrecognized tax benefits in its income tax provision. As of December 31, 2022 and 2021, the Company had \$16.3 million and \$14.3 million, respectively, of accrued interest and penalties related to gross unrecognized tax benefits. These amounts are in addition to the gross unrecognized tax benefits disclosed above. The total amount of interest and penalties recognized in the income tax provision during 2022 and 2021 was \$2.4 million and \$4.2 million, respectively.

The number of years with open statutes of limitation varies depending on the tax jurisdiction. The Company's statutes are open with respect to the U.S. federal jurisdiction for 2019 and forward, India for 2005 and forward, and Ireland for 2018 and forward. For other major taxing jurisdictions, including U.S. states, the United Kingdom, Canada, Japan, Cyprus, and France, the Company's statutes vary and are open as far back as 2012.

The Organization for Economic Co-operation and Development (the "OECD") has issued various proposals that would change long-standing global tax principles. These proposals include a two-pillar approach to global taxation (BEPS 2.0/ Pillar Two), focusing on global profit allocation and a global minimum tax rate. On December 12, 2022, the European Union member states agreed to implement the OECD's global corporate minimum tax rate of 15%, to be effective as of January 2024. Other countries are also actively considering changes to their tax laws to adopt certain parts of the OECD's proposals. In December 2022, South Korea enacted new global minimum tax rules to align with Pillar Two. The enactment of Pillar Two legislation could have a material adverse effect on the Company's effective tax rate, financial position, results of operations, and cash flows. The Company will continue to monitor and reflect the impact of such legislative changes in future financial statements as appropriate.

Under U.S. GAAP, no provision for income taxes that may result from the remittance of earnings held overseas is required if the Company has the ability and intent to indefinitely reinvest such funds overseas. The Company continues to assert its intention to reinvest all accumulated undistributed foreign earnings in its non-U.S. operations, except in instances where the repatriation of those earnings would result in minimal additional tax. Consequently, the Company has not recognized income tax expense that would result from the remittance of those earnings. The accumulated undistributed earnings of non-U.S. subsidiaries were approximately \$120.3 million as of December 31, 2022.

Note 13 — Derivatives and Hedging

The Company enters into a limited number of derivative contracts to mitigate the cash flow risk associated with changes in interest rates on variable-rate debt and changes in foreign exchange rates on forecasted foreign currency transactions. The Company accounts for its outstanding derivative contracts in accordance with FASB ASC Topic 815, which requires all derivatives, including derivatives designated as accounting hedges, to be recorded on the balance sheet at fair value. The tables below provide information regarding the Company's outstanding derivative contracts as of the dates indicated (in thousands, except for number of contracts).

December 31, 2022

| Derivative Contract Type | Number of Contracts | (| | Balance Sheet Line Item | Los | Jnrealized ss Recorded n AOCI/L | |
|-------------------------------|------------------------|----|-----------|----------------------------|----------------------|---------------------------------------|----------|
| Interest rate swap (1) | 1 | \$ | 350,000 | \$ 3,952 | Other assets | \$ | (39,248) |
| | | | | 6,346 | Other current assets | | |
| Foreign currency forwards (2) | 138 | | 687,763 | 625 | Other current assets | | |
| Total | 139 | \$ | 1,037,763 | \$ 10,923 | | \$ | (39,248) |

December 31, 2021

| Derivative Contract Type | Number of Contracts | Notional Amounts | Fair Value Asset (Liability), Net (3) | Balance Sheet Line Item | Unrealized Loss Recorded in AOCI/L |
|-------------------------------|------------------------|---------------------|--|----------------------------|--|
| Interest rate swaps (1) | 4 | \$ 1,400,000 | \$ (31,942) | Other liabilities | \$ (56,323) |
| | | | (21,795) | Accrued liabilities | |
| Foreign currency forwards (2) | 138 | 533,506 | (91) | Accrued liabilities | |
| Total | 142 | \$ 1,933,506 | \$ (53,828) | | \$ (56,323) |

- (1) As a result of the payment under the then outstanding 2016 Credit Agreement term loan and revolving credit facility, the Company de-designated all of its interest rate swaps effective June 30, 2020. Accordingly, hedge accounting is not applicable, and subsequent changes to fair value of the interest rate swaps are recorded in Other income (expense), net. The amounts previously recorded in Accumulated other comprehensive loss are amortized into Interest expense over the terms of the hedged forecasted interest payments. Note 6 Debt provides additional information regarding the Company's interest rate swap contracts.
- (2) The Company has foreign exchange transaction risk because it typically enters into transactions in the normal course of business that are denominated in foreign currencies that differ from the local functional currency. The Company enters into short-term foreign currency forward exchange contracts to mitigate the cash flow risk associated with changes in foreign currency rates on forecasted foreign currency transactions. These contracts are accounted for at fair value with realized and unrealized gains and losses recognized in Other income (expense), net because the Company does not designate these contracts as hedges for accounting purposes. All of the outstanding foreign currency forward exchange contracts at December 31, 2022 matured before January 31, 2023.
- (3) See Note 14 Fair Value Disclosures for the determination of the fair values of these instruments.

At December 31, 2022, all of the Company's derivative counterparties were investment grade financial institutions. The Company did not have any collateral arrangements with its derivative counterparties and none of the derivative contracts contained credit-risk related contingent features. The table below provides information regarding amounts recognized in the Consolidated Statements of Operations for derivative contracts for the years ended December 31 (in thousands).

| Amount Recorded In | 2022 | 2021 | 2020 |
|---------------------------------|--------------|--------------|--------------|
| Interest expense, net (1) | \$ 22,643 | \$ 29,061 | \$ 24,880 |
| Other (income) expense, net (2) | (20,397) | (18,844) | 22,300 |
| Total expense, net | \$ 2,246 | \$ 10,217 | \$ 47,180 |

(1) Consists of interest expense from interest rate swap contracts.

(2) Consists of net realized and unrealized gains and losses on foreign currency forward contracts, gains and losses on dedesignated interest rate swaps. For the year ended December 31, 2020, Other (income) expense, net included \$10.3 million expense on interest rate swap contracts due to forecasted interest payments no longer being probable as a result of the payment under the then outstanding 2016 Credit Agreement term loan and revolving credit facility on June 30, 2020.

Note 14 — Fair Value Disclosures

The Company's financial instruments include cash equivalents, fees receivable from customers, accounts payable and accrued liabilities, all of which are normally short-term in nature. The Company believes that the carrying amounts of these financial instruments reasonably approximate their fair values due to their short-term nature. The Company's financial instruments also include its outstanding variable-rate borrowings under the 2020 Credit Agreement. The Company believes that the carrying amounts of its variable-rate borrowings reasonably approximate their fair values because the rates of interest on those borrowings reflect current market rates of interest for similar instruments with comparable maturities.

The Company enters into a limited number of derivatives transactions but does not enter into repurchase agreements, securities lending transactions or master netting arrangements. Receivables or payables that result from derivatives transactions are recorded gross in the Consolidated Balance Sheets.

FASB ASC Topic 820 provides a framework for the measurement of fair value and a valuation hierarchy based on the transparency of inputs used in the valuation of assets and liabilities. Classification within the valuation hierarchy is based on the lowest level of input that is significant to the resulting fair value measurement. The valuation hierarchy contains three levels. Level 1 measurements consist of quoted prices in active markets for identical assets or liabilities. Level 2 measurements include significant other observable inputs such as quoted prices for similar assets or liabilities in active markets; identical assets or liabilities in active markets; observable inputs such as interest rates and yield curves; and other market-corroborated inputs. Level 3 measurements include significant unobservable inputs such as internally-created valuation models. Generally, the Company does not utilize Level 3 valuation inputs to remeasure any of its assets or liabilities. However, Level 3 inputs may be used by the Company when certain long-lived assets, including identifiable intangible assets, goodwill, and right-of-use assets are measured at fair value on a nonrecurring basis when there are indicators of impairment. Additionally, Level 3 inputs may be used by the Company in its required annual impairment review of goodwill. Information regarding the periodic assessment of the Company's goodwill is included in Note 1 — Business and Significant Accounting Policies. The Company does not typically transfer assets or liabilities between different levels of the valuation hierarchy.

The table below presents the fair value of certain financial assets and liabilities that are recorded at fair value and measured on a recurring basis in the Company's Consolidated Balance Sheets (in thousands).

| | | December 31, | | | | | | | |
|--|----|--------------|---------|--|--|--|--|--|--|
| Description | 2 | 2022 | 2021 | | | | | | |
| Assets: | | | | | | | | | |
| Values based on Level 1 inputs: | | | | | | | | | |
| Deferred compensation plan assets (1) | \$ | 6,065 \$ | 7,428 | | | | | | |
| Total Level 1 inputs | | 6,065 | 7,428 | | | | | | |
| Values based on Level 2 inputs: | | | | | | | | | |
| Deferred compensation plan assets (1) | | 84,318 | 96,627 | | | | | | |
| Foreign currency forward contracts (2) | | 3,236 | 1,122 | | | | | | |
| Interest rate swap contract (3) | | 10,298 | _ | | | | | | |
| Total Level 2 inputs | | 97,852 | 97,749 | | | | | | |
| Total Assets | \$ | 103,917 \$ | 105,177 | | | | | | |
| Liabilities: | | | | | | | | | |
| Values based on Level 2 inputs: | | | | | | | | | |
| Deferred compensation plan liabilities (1) | \$ | 96,641 \$ | 110,861 | | | | | | |
| Foreign currency forward contracts (2) | | 2,611 | 1,213 | | | | | | |
| Interest rate swap contracts (3) | | | 53,737 | | | | | | |
| Total Level 2 inputs | | 99,252 | 165,811 | | | | | | |
| Total Liabilities | \$ | 99,252 \$ | 165,811 | | | | | | |
| | | | | | | | | | |

⁽¹⁾ The Company has a deferred compensation plan for the benefit of certain highly compensated officers, managers and other key employees (see Note 15 — Employee Benefits). The assets consist of investments in money market funds, mutual funds and company-owned life insurance contracts. The money market funds consist of cash equivalents while the mutual fund investments consist of publicly-traded and quoted equity shares. The Company considers the fair values of these assets to be based on Level 1 inputs, and such assets had fair values of \$6.1 million and \$7.4 million as of December 31, 2022 and 2021, respectively. The carrying amounts of the life insurance contracts equal their cash surrender values. Cash

surrender value represents the estimated amount that the Company would receive upon termination of a contract, which approximates fair value. The Company considers life insurance contracts to be valued based on Level 2 inputs, and such assets had fair values of \$84.3 million and \$96.6 million at December 31, 2022 and 2021, respectively. The related deferred compensation plan liabilities are recorded at fair value, or the estimated amount needed to settle the liability, which the Company considers to be a Level 2 input.

- (2) The Company enters into foreign currency forward exchange contracts to hedge the effects of adverse fluctuations in foreign currency exchange rates (see Note 13 Derivatives and Hedging). Valuation of these contracts is based on observable foreign currency exchange rates in active markets, which the Company considers to be a Level 2 input.
- (3) The Company has interest rate swap contracts that hedge the risk of variability from interest payments on its borrowings (see Note 6 — Debt). The fair values of interest rate swaps are based on mark-to-market valuations prepared by a thirdparty broker. Those valuations are based on observable interest rates from recently executed market transactions and other observable market data, which the Company considers to be Level 2 inputs. The Company independently corroborates the reasonableness of the valuations prepared by the third-party broker by using an electronic quotation service.

The table below presents the carrying amounts (net of deferred financing costs) and fair values of financial instruments that are not recorded at fair value in the Company's Consolidated Balance Sheets (in thousands). The estimated fair value of the financial instruments was derived from quoted market prices provided by an independent dealer, which the Company considers to be a Level 2 input.

| | Carrying Amount | | | Fair Value | | | | |
|-------------|------------------------|-----------|----|------------|--------------|-----------|----|-----------|
| | December 31, | | | | December 31, | | | 31, |
| Description | | 2022 | | 2021 | | 2022 | | 2021 |
| 2028 Notes | \$ | 792,934 | \$ | 791,833 | \$ | 740,864 | \$ | 836,632 |
| 2029 Notes | | 593,951 | | 593,139 | | 523,842 | | 608,346 |
| 2030 Notes | | 792,324 | | 791,491 | | 688,856 | | 816,208 |
| Total | \$ | 2,179,209 | \$ | 2,176,463 | \$ | 1,953,562 | \$ | 2,261,186 |

Assets Measured at Fair Value on a Nonrecurring Basis

The Company's certain long-lived assets, including identifiable intangible assets, goodwill, and right-of-use assets assets are measured at fair value on a nonrecurring basis when there are indicators of impairment. During the years ended December 31, 2022 and December 31, 2021, the Company recorded impairment charges of \$54.0 million and \$49.5 million, respectively, on right-of-use assets and other long-lived assets primarily related to certain office leases that the Company determined will no longer be used, net of a reduction in the related lease liabilities. The impairment was derived by comparing the fair value of the impacted assets to the carrying value of those assets as of the impairment measurement date, as required under ASC Topic 360 using Level 3 inputs. See Note 7 — Leases for additional discussion related to these impairment charges. There were no impairment charges recognized during the year ended December 31, 2020.

Additionally, see Note 2 — Acquisitions and Divestiture for fair value measurements of certain assets and liabilities acquired in business combinations that are recorded at fair value on a nonrecurring basis.

Note 15 — Employee Benefits

Defined contribution plans. The Company has savings and investment plans (the "401(k) Plans") covering substantially all U.S. employees. Company contributions are based on the level of employee contributions, up to a maximum of 4% of an employee's eligible salary, subject to an annual maximum. For 2022, the maximum Company match was \$7,200. Amounts expensed in connection with the 401(k) Plans totaled \$50.4 million, \$44.1 million and \$43.9 million in 2022, 2021 and 2020, respectively.

Deferred compensation plans. The Company has supplemental deferred compensation plans for the benefit of certain highly compensated officers, managers and other key employees. The plans' investment assets are recorded at fair value in Other assets on the Consolidated Balance Sheets. The value of those assets was \$90.4 million and \$104.1 million at December 31, 2022 and 2021, respectively (see Note 14 — Fair Value Disclosures for fair value information). The related deferred compensation plan liabilities, which were \$96.6 million and \$110.9 million at December 31, 2022 and 2021, respectively, are carried at fair value and are adjusted with a corresponding charge or credit to compensation expense to reflect the fair value of the amount owed to the employees. Deferred compensation plan liabilities are recorded in Other liabilities on the Consolidated

Balance Sheets. Compensation expense recognized for all of the Company's deferred compensation plans was \$0.4 million, \$1.3 million and \$1.9 million in 2022, 2021 and 2020, respectively.

Defined benefit pension plans. The Company has defined benefit pension plans at several of its international locations. Benefits earned and paid under those plans are generally based on years of service and level of employee compensation. The Company's vested benefit obligation is the actuarial present value of the vested benefits to which an employee is entitled based on the employee's expected date of separation or retirement. The Company's defined benefit pension plans are accounted for in accordance with FASB ASC Topics 715 and 960. The table below presents the components of the Company's defined benefit pension plan expense for the years ended December 31 (in thousands). The components of pension expense, other than service cost, are recorded in Other income (expense), net in the Consolidated Statements of Operations.

| | 2022 | 2021 | 2020 |
|--|-------------|-------------|-------------|
| Service cost | \$ 4,173 | \$ 4,511 | \$ 4,421 |
| Interest cost | 709 | 605 | 718 |
| Expected return on plan assets | (459) | (350) | (493) |
| Recognition of actuarial loss | 264 | 576 | 474 |
| Recognition of loss due to settlements | — | 286 | — |
| Other | 501 | — | _ |
| Total defined benefit pension plan expense | \$ 5,188 | \$ 5,628 | \$ 5,120 |

The table below presents the key assumptions used in the computation of pension expense for the years ended December 31.

| | 2022 | 2021 | 2020 |
|------------------------------------|--------|--------|--------|
| Weighted average discount rate (1) | 1.24 % | 0.94 % | 1.28 % |
| Expected return on plan assets | 1.58 % | 1.19 % | 2.04 % |
| Average compensation increase | 2.57 % | 2.58 % | 2.58 % |
| Cash balance interest credit rate | 1.20 % | 0.80 % | 1.20 % |

(1) Discount rates are typically determined by using the yields on long-term corporate or government bonds in the relevant country with a duration consistent with the expected term of the underlying pension obligations.

The table below provides information regarding changes in the projected benefit obligation of the Company's defined benefit pension plans for the years ended December 31 (in thousands).

| | 2022 | 2021 | 2020 |
|---|--------------|--------------|--------------|
| Projected benefit obligation at beginning of year | \$ 57,973 | \$ 62,297 | \$ 52,503 |
| Service cost | 4,173 | 4,511 | 4,421 |
| Interest cost | 709 | 605 | 718 |
| Actuarial (gain) loss due to assumption changes and plan experience (1) | (7,318) | (2,230) | 1,516 |
| Benefits payments (2) | (1,225) | (1,198) | (1,438) |
| Plan amendments | — | 269 | _ |
| Settlements | | (1,606) | |
| Other | 5,685 | | |
| Foreign currency impact | (4,686) | (4,675) | 4,577 |
| Projected benefit obligation at end of year (3) | \$ 55,311 | \$ 57,973 | \$ 62,297 |

The table below presents the key assumptions used in determining the projected benefit obligations at December 31.

| | 2022 | 2021 | 2020 |
|------------------------------------|--------|--------|--------|
| Weighted average discount rate (4) | 3.67 % | 1.24 % | 0.94 % |
| Average compensation increase | 3.37 % | 2.57 % | 2.58 % |
| Cash balance interest credit rate | 3.60 % | 1.20 % | 0.80 % |

- (1) The actuarial (gain) losses were primarily due to changes in the weighted average discount rate assumption.
- (2) The Company projects benefit payments will be made in future years directly to plan participants as follows: \$2.4 million in 2023; \$2.6 million in 2024; \$3.0 million in 2025; \$3.3 million in 2026; \$3.9 million in 2027; and \$25.5 million in total in the five years thereafter.
- (3) Measured as of December 31.
- (4) Discount rates are typically determined by using the yields on long-term corporate or government bonds in the relevant country with a duration consistent with the expected term of the underlying pension obligations.

The tables below provide information regarding the funded status of the Company's defined benefit pension plans and the related amounts recorded in the Consolidated Balance Sheets as of December 31 (in thousands).

| 2022 | | 2021 | | 2020 |
|----------------|------------------------------------|---|---|---|
| \$ 55,311 | \$ | 57,973 | \$ | 62,297 |
| (27,798) | | (29,737) | | (28,636) |
| \$ 27,513 | \$ | 28,236 | \$ | 33,661 |
| | | | | |
| \$ 50,335 | \$ | 54,701 | \$ | 58,963 |
| \$ \$ \$ | \$ 55,311 (27,798) \$ 27,513 | \$ 55,311 \$ (27,798) | \$ 55,311 \$ 57,973 (27,798) (29,737) \$ 27,513 \$ 28,236 | \$ 55,311 \$ 57,973 \$ (27,798) (29,737) \$ 27,513 \$ 28,236 \$ |

Amounts recorded in the Consolidated Balance Sheets for the plans

| Other liabilities – accrued pension obligation (2) | _ | \$ 27,513 | \$ 28,236 | \$ 33,661 |
|--|---|---------------|---------------|---------------|
| Stockholders' equity – deferred actuarial loss (3) | | \$ (4,247) | \$ (6,672) | \$ (9,309) |

- (1) The pension plan assets are held by third-party trustees and are invested in a diversified portfolio of equities, high-quality government and corporate bonds, and other investments. The assets are primarily valued based on Level 1 and Level 2 inputs under the fair value hierarchy in FASB ASC Topic 820, with the majority of the invested assets considered to be of low-to-medium investment risk. The Company projects a future long-term rate of return on these plan assets of 3.90%, which it believes is reasonable based on the composition of the assets and both current and projected market conditions. Additional information regarding pension plan asset activity is provided below.
- (2) Funded status shortfall represents the amount of the projected benefit obligation that the Company has not funded with a third-party trustee. These liabilities of the Company are recorded in Other liabilities on the Consolidated Balance Sheets. The level of future contributions by the Company will vary and is dependent on a number of factors including investment returns, interest rate fluctuations, plan demographics, funding regulations and the results of the final actuarial valuation.
- (3) The deferred actuarial loss as of December 31, 2022 is recorded in AOCI/L and will be reclassified out of AOCI/L and recognized as pension expense over approximately 12 years, subject to certain limitations set forth in FASB ASC Topic 715.

The table below provides a rollforward of the Company's defined benefit pension plans assets for the years ended December 31 (in thousands).

| | 2022 | 2021 | 2020 |
|--|--------------|--------------|--------------|
| Pension plan assets at the beginning of the year | \$ 29,737 | \$ 28,636 | \$ 23,444 |
| Company contributions | 4,450 | 4,865 | 3,924 |
| Benefit payments | (1,225) | (1,198) | (1,438) |
| Actual return on plan assets | (3,072) | 1,066 | 684 |
| Settlements | _ | (1,606) | |
| Foreign currency impact | (2,092) | (2,026) | 2,022 |
| Pension plan assets at the end of the year | \$ 27,798 | \$ 29,737 | \$ 28,636 |

The Company also has a reinsurance asset arrangement with a large international insurance company that is intended to fund benefit payments for one of its plans. The reinsurance asset is not a pension plan asset but is an asset of the Company. At December 31, 2022 and 2021, the reinsurance asset was recorded at its cash surrender value of \$9.1 million and \$9.5 million, respectively, and recorded in Other assets on the Consolidated Balance Sheets. The Company believes that cash surrender value approximates fair value and is equivalent to a Level 2 input under the FASB's fair value hierarchy in FASB ASC Topic 820.

Note 16 — Segment Information

The Company's products and services are delivered through three segments - Research, Conferences and Consulting, as described below.

- **Research** equips executives and their teams from every function and across all industries with actionable, objective insight, guidance and tools. Our experienced experts deliver all this value informed by a combination of practitioner-sourced and data-driven research to help our clients address their mission critical priorities.
- **Conferences** provides executives and teams across an organization the opportunity to learn, share and network. From our Gartner Symposium/Xpo series, to industry-leading conferences focused on specific business roles and topics, to peer-driven sessions, our offerings enable attendees to experience the best of Gartner insight and guidance.
- **Consulting** serves senior executives leading technology-driven strategic initiatives leveraging the power of Gartner's actionable, objective insight. Through custom analysis and on-the-ground support we enable optimized technology investments and stronger performance on our clients' mission critical priorities.

The Company evaluates segment performance and allocates resources based on gross contribution margin. Gross contribution, as presented in the table below, is defined as operating income or loss excluding certain Cost of services and product development expenses, Selling, general and administrative expenses, Depreciation, Amortization of intangibles, and Acquisition and integration charges. Certain bonus and fringe benefit costs included in consolidated Cost of services and product development are not allocated to segment expense. The accounting policies used by the reportable segments are the same as those used by the Company. There are no intersegment revenues. The Company does not identify or allocate tangible assets, including capital expenditures, by reportable segment. Accordingly, tangible assets are not reported by segment because the information is not available by segment and is not reviewed in the evaluation of segment performance or in making decisions regarding the allocation of resources.

The Company earns revenue from clients in many countries. Other than the United States, there is no individual country where revenues from external clients represent 10% or more of the Company's consolidated revenues. Additionally, no single client accounted for 10% or more of the Company's consolidated revenues and the loss of a single client, in management's opinion, would not have a material adverse effect on revenues.

The tables below present information about the Company's reportable segments for the years ended December 31 (in thousands).

| | Research | Co | onferences | Consulting | | С | onsolidated |
|------------------------------|-----------------|----|------------|------------|---------|----|-------------|
| 2022 | | | | | | | |
| Revenues | \$ 4,604,791 | \$ | 389,273 | \$ | 481,782 | \$ | 5,475,846 |
| Gross contribution | 3,414,574 | | 210,726 | | 189,834 | | 3,815,134 |
| Corporate and other expenses | | | | | | | (2,715,028) |
| Operating income | | | | | | \$ | 1,100,106 |
| | | | | | | | |
| 2021 | | | | | | | |
| Revenues | \$ 4,101,392 | \$ | 214,449 | \$ | 418,121 | \$ | 4,733,962 |
| Gross contribution | 3,036,925 | | 133,748 | | 158,843 | | 3,329,516 |
| Corporate and other expenses | | | | | | | (2,413,765) |
| Operating income | | | | | | \$ | 915,751 |
| | | | | | | | |
| 2020 | | | | | | | |
| Revenues | \$ 3,602,892 | \$ | 120,140 | \$ | 376,371 | \$ | 4,099,403 |
| Gross contribution | 2,597,852 | | 57,302 | | 115,744 | | 2,770,898 |
| Corporate and other expenses | | | | | | | (2,280,748) |
| Operating income | | | | | | \$ | 490,150 |
| - | | | | | | | |

The table below provides a reconciliation of total segment gross contribution to net income for the years ended December 31 (in thousands).

| | 2022 | 2021 | 2020 |
|--|-----------------|-----------------|-------------|
| Total segment gross contribution | \$ 3,815,134 | \$ 3,329,516 | \$2,770,898 |
| Costs and expenses: | | | |
| Cost of services and product development - unallocated (1) | 33,059 | 39,647 | 16,519 |
| Selling, general and administrative | 2,480,944 | 2,155,658 | 2,038,963 |
| Depreciation and amortization | 191,946 | 212,405 | 218,984 |
| Acquisition and integration charges | 9,079 | 6,055 | 6,282 |
| Operating income | 1,100,106 | 915,751 | 490,150 |
| Interest expense and other, net | (72,911) | (98,191) | (119,203) |
| Gain on event cancellation insurance claims | | 152,310 | |
| Loss on extinguishment of debt | | | (44,814) |
| Less: Provision for income taxes | 219,396 | 176,310 | 59,388 |
| Net income | \$ 807,799 | \$ 793,560 | \$ 266,745 |

(1) The unallocated amounts consist of certain bonus and fringe costs recorded in consolidated Cost of services and product development that are not allocated to segment expense. The Company's policy is to allocate bonuses to segments at 100% of a segment employee's target bonus. Amounts above or below 100% are absorbed by corporate.

Disaggregated revenue information by reportable segment for the three years ended December 31, 2022 is presented in Note 9 — Revenue and Related Matters. Long-lived asset information by geographic location as of December 31 is summarized in the table below (in thousands).

| | 2022 | 2021 |
|--------------------------------|---------------|-----------------|
| Long-lived assets (1): | | |
| United States and Canada | \$ 622,993 | \$ 706,854 |
| Europe, Middle East and Africa | 252,573 | 298,083 |
| Other International | 123,138 | 125,572 |
| Total long-lived assets | \$ 998,704 | \$ 1,130,509 |

(1) Excludes goodwill and intangible assets for all dates.

Note 17 — Contingencies

Legal Matters. The Company is involved in legal proceedings and litigation arising in the ordinary course of business. The Company records a provision for pending litigation in its consolidated financial statements when it is determined that an unfavorable outcome is probable and the amount of the loss can be reasonably estimated. The Company believes that the potential liability, if any, in excess of amounts already accrued from all proceedings, claims and litigation will not have a material effect on its financial position, cash flows or results of operations when resolved in a future period.

Indemnifications. The Company has various agreements that may obligate it to indemnify the other party with respect to certain matters. Generally, these indemnification clauses are included in contracts arising in the normal course of business under which the Company customarily agrees to hold the other party harmless against losses arising from a breach of representations related to matters such as title to assets sold and licensed or certain intellectual property rights. It is not possible to predict the maximum potential amount of future payments under these indemnification agreements due to the conditional nature of the Company's obligations and the unique facts of each particular agreement. Historically, payments made by the Company under these agreements have not been material. As of December 31, 2022, the Company did not have any material payment obligations under any such indemnification agreements.

Note 18 — Valuation and Qualifying Accounts

The Company maintains an allowance for bad debt. The table below summarizes the activity in the Company's allowance for losses for the years ended December 31 (in thousands).

| | Balance at Beginning of Year | | Beginning | | C | Additions harged to Expense | I | Deductions from the Reserve |] | Balance at End of Year |
|------|------------------------------------|--------|-----------|--------|----|-----------------------------------|----|-----------------------------------|---|------------------------------|
| 2022 | \$ | 6,500 | \$ | 7,800 | \$ | (5,300) | \$ | 9,000 | | |
| 2021 | \$ | 10,000 | \$ | 2,800 | \$ | (6,300) | \$ | 6,500 | | |
| 2020 | \$ | 8,000 | \$ | 16,000 | \$ | (14,000) | \$ | 10,000 | | |

Note 19 — Subsequent Event

On February 2, 2023, the Company's Board of Directors authorized incremental share repurchases of up to an additional \$400.0 million of Gartner's common stock. This authorization is in addition to the previously authorized repurchases of up to \$3.8 billion, which as of the end of January 2023 had approximately \$606.0 million remaining.

ITEM 16. FORM 10-K SUMMARY.

None.

Pursuant to the requirements of Section 13 or 15(d) of the Securities Exchange Act of 1934, the registrant has duly caused this Report to be signed on its behalf by the undersigned, thereunto duly authorized.

Gartner, Inc.

Date: February 16, 2023

| By: | /s/ Eugene A. Hall |
|------|----------------------|
| Euge | ene A. Hall |
| Chie | ef Executive Officer |

POWER OF ATTORNEY

Each person whose signature appears below appoints Eugene A. Hall and Craig W. Safian and each of them, acting individually, as his or her attorney-in-fact, each with full power of substitution, for him or her in all capacities, to sign all amendments to this Report on Form 10-K, and to file the same, with appropriate exhibits and other related documents, with the Securities and Exchange Commission. Each of the undersigned ratifies and confirms his or her signatures as they may be signed by his or her attorney-in-fact to any amendments to this report. Pursuant to the requirements of the Securities Exchange Act of 1934, this report has been signed by the following persons on behalf of the registrant and in the capacities and on the dates indicated:

| Name | Title | Date |
|---------------------------|--|-------------------|
| /s/ Eugene A. Hall | Director and Chief Executive Officer | February 16, 2023 |
| Eugene A. Hall | (Principal Executive Officer) | |
| /s/ Craig W. Safian | Executive Vice President and Chief Financial Officer | February 16, 2023 |
| Craig W. Safian | (Principal Financial and Accounting Officer) | |
| /s/ Peter E. Bisson | Director | February 16, 2023 |
| Peter E. Bisson | | |
| /s/ Richard J. Bressler | Director | February 16, 2023 |
| Richard J. Bressler | | |
| /s/ Raul E. Cesan | Director | February 16, 2023 |
| Raul E. Cesan | | |
| /s/ Karen E. Dykstra | Director | February 16, 2023 |
| Karen E. Dykstra | | |
| /s/ Diana S. Ferguson | Director | February 16, 2023 |
| Diana S. Ferguson | | |
| /s/ Anne Sutherland Fuchs | Director | February 16, 2023 |
| Anne Sutherland Fuchs | | |
| /s/ William O. Grabe | Director | February 16, 2023 |
| William O. Grabe | | |
| /s/ Stephen G. Pagliuca | Director | February 16, 2023 |
| Stephen G. Pagliuca | | |
| /s/ Eileen M. Serra | Director | February 16, 2023 |
| Eileen M. Serra | | |
| /s/ James C. Smith | Director | February 16, 2023 |
| James C. Smith | | |

CERTIFICATION

I, Eugene A. Hall, certify that:

- (1) I have reviewed this Annual Report on Form 10-K of Gartner, Inc.;
- (2) Based on my knowledge, this report does not contain any untrue statement of a material fact or omit to state a material fact necessary to make the statements made, in light of the circumstances under which such statements were made, not misleading with respect to the period covered by this report;
- (3) Based on my knowledge, the financial statements, and other financial information included in this report, fairly present in all material respects the financial condition, results of operations and cash flows of the registrant as of, and for, the periods presented in this report;
- (4) The registrant's other certifying officer and I are responsible for establishing and maintaining disclosure controls and procedures (as defined in Exchange Act Rules 13a-15(e) and 15d-15(e)) and internal control over financial reporting (as defined in Exchange Act Rules 13a-15(f) and 15d-15(f)) for the registrant and have:
 - a) Designed such disclosure controls and procedures, or caused such disclosure controls and procedures to be designed under our supervision, to ensure that material information relating to the registrant, including its consolidated subsidiaries, is made known to us by others within those entities, particularly during the period in which this report is being prepared;
 - b) Designed such internal control over financial reporting, or caused such internal control over financial reporting to be designed under our supervision, to provide reasonable assurance regarding the reliability of financial reporting and the preparation of financial statements for external purposes in accordance with generally accepted accounting principles;
 - c) Evaluated the effectiveness of the registrant's disclosure controls and procedures and presented in this report our conclusions about the effectiveness of the disclosure controls and procedures, as of the end of the period covered by this report based on such evaluation; and
 - d) Disclosed in this report any change in the registrant's internal control over financial reporting that occurred during the registrant's most recent fiscal quarter (the registrant's fourth fiscal quarter in the case of an annual report) that has materially affected, or is reasonably likely to materially affect, the registrant's internal control over financial reporting; and
- (5) The registrant's other certifying officer and I have disclosed, based on our most recent evaluation of internal control over financial reporting, to the registrant's auditors and the audit committee of the registrant's board of directors (or persons performing the equivalent functions):
 - a) All significant deficiencies and material weaknesses in the design or operation of internal control over financial reporting which are reasonably likely to adversely affect the registrant's ability to record, process, summarize and report financial information; and
 - b) Any fraud, whether or not material, that involves management or other employees who have a significant role in the registrant's internal control over financial reporting.

/s/ Eugene A. Hall

Eugene A. Hall Chief Executive Officer Date: February 16, 2023

CERTIFICATION

I, Craig W. Safian, certify that:

- (1) I have reviewed this Annual Report on Form 10-K of Gartner, Inc.;
- (2) Based on my knowledge, this report does not contain any untrue statement of a material fact or omit to state a material fact necessary to make the statements made, in light of the circumstances under which such statements were made, not misleading with respect to the period covered by this report;
- (3) Based on my knowledge, the financial statements, and other financial information included in this report, fairly present in all material respects the financial condition, results of operations and cash flows of the registrant as of, and for, the periods presented in this report;
- (4) The registrant's other certifying officer and I are responsible for establishing and maintaining disclosure controls and procedures (as defined in Exchange Act Rules 13a-15(e) and 15d-15(e)) and internal control over financial reporting (as defined in Exchange Act Rules 13a-15(f) and 15d-15(f)) for the registrant and have:
 - a) Designed such disclosure controls and procedures, or caused such disclosure controls and procedures to be designed under our supervision, to ensure that material information relating to the registrant, including its consolidated subsidiaries, is made known to us by others within those entities, particularly during the period in which this report is being prepared;
 - b) Designed such internal control over financial reporting, or caused such internal control over financial reporting to be designed under our supervision, to provide reasonable assurance regarding the reliability of financial reporting and the preparation of financial statements for external purposes in accordance with generally accepted accounting principles;
 - c) Evaluated the effectiveness of the registrant's disclosure controls and procedures and presented in this report our conclusions about the effectiveness of the disclosure controls and procedures, as of the end of the period covered by this report based on such evaluation; and
 - d) Disclosed in this report any change in the registrant's internal control over financial reporting that occurred during the registrant's most recent fiscal quarter (the registrant's fourth fiscal quarter in the case of an annual report) that has materially affected, or is reasonably likely to materially affect, the registrant's internal control over financial reporting; and
- (5) The registrant's other certifying officer and I have disclosed, based on our most recent evaluation of internal control over financial reporting, to the registrant's auditors and the audit committee of the registrant's board of directors (or persons performing the equivalent functions):
 - a) All significant deficiencies and material weaknesses in the design or operation of internal control over financial reporting which are reasonably likely to adversely affect the registrant's ability to record, process, summarize and report financial information; and
 - b) Any fraud, whether or not material, that involves management or other employees who have a significant role in the registrant's internal control over financial reporting.

/s/ Craig W. Safian

Craig W. Safian Chief Financial Officer Date: February 16, 2023

CERTIFICATION PURSUANT TO 18 U.S.C. SECTION 1350, AS ADOPTED PURSUANT TO SECTION 906 OF THE SARBANES-OXLEY ACT OF 2002

In connection with the Annual Report of Gartner, Inc. (the "Company") on Form 10-K for the year ended December 31, 2022, as filed with the Securities and Exchange Commission on the date hereof (the "Report"), Eugene A. Hall, Chief Executive Officer of the Company, and Craig W. Safian, Chief Financial Officer of the Company, each hereby certifies, pursuant to 18 U.S.C. § 1350, as adopted pursuant to Section 906 of the Sarbanes-Oxley Act of 2002, that:

- (1) The Report fully complies with the requirements of Section 13(a) or 15(d) of the Securities Exchange Act of 1934; and
- (2) The information contained in the Report fairly presents, in all material respects, the financial condition and results of operations of the Company.

/s/ Eugene A. Hall

Name:Eugene A. HallTitle:Chief Executive OfficerDate:February 16, 2023

/s/ Craig W. Safian

Name: Craig W. Safian Title: Chief Financial Officer Date: February 16, 2023

A signed original of this written statement has been provided to the Company and will be retained by the Company and furnished to the Securities and Exchange Commission or its staff upon request.

[THIS PAGE INTENTIONALLY LEFT BLANK]

[THIS PAGE INTENTIONALLY LEFT BLANK]

[THIS PAGE INTENTIONALLY LEFT BLANK]

Board of Directors

Peter Bisson Former Director McKinsey & Company

Richard J. Bressler President, Chief Operating Officer and Chief Financial Officer iHeartMedia, Inc.

Raul E. Cesan Founder and Managing Partner Commercial Worldwide, LLC

Former President and Chief Operating Officer Schering-Plough Corporation

Karen E. Dykstra Former Chief Financial and Administrative Officer AOL, Inc.

Former Chief Financial Officer Automatic Data Processing, Inc.

Diana S. Ferguson

Founder and Principal of Scarlett Investments, LLC

Former Chief Financial Officer Cleveland Avenue, LLC

Anne Sutherland Fuchs

Consultant

Former Chair Commission on Women's Issues for New York City

William O. Grabe

Advisory Director General Atlantic LLC

José M. Gutiérrez

Former Senior Executive Vice President AT&T

Eugene A. Hall

Chief Executive Officer Gartner, Inc.

Stephen G. Pagliuca

Senior Advisor and Former Managing Director Bain Capital Private Equity, LP

Former Co-Chairman Bain Capital, LP

Managing Partner Boston Celtics

Eileen M. Serra

Former Senior Advisor JPMorgan Chase & Co.

Former Chief Executive Officer Chase Card Services

James C. Smith

Chairman of the Board Gartner, Inc.

Retired Chairman and Chief Executive Officer First Health Group Corp.

Gartner

Gart